
Accessories AC Current Transformer (max 32x5 mm bus-bar) Type CTD-2X





- Bus-bar type current transformer
- 0.5 class, currents from 40 to 600 A
- Integrated DIN-rail mounting holder
- Removable panel fixing clips
- 2 Bus-bar isolated fixing screws
- Double screw terminals (up to 8-wire connections)
- Sealable terminal block covers

Product Description

Cable/Bus-bar type current transformer with DIN-rail/bus-bar and panel mounting facility.

Rated primary currents from 40 A to 600 A.

Ordering Key	CTD-2X 200	5A XXX
Model —		
Primary current		

Model	
Primary current ——	
Secondary current —	
Option	

Type Selection

Secondary current	urrent Option	
1A 5A	XXX: none XTX: tropicalization 2XX: class 0.2S (depending on the primary current)	
	1A	

Input Specifications

Operating frequency	45 to 65 Hz	
Max. system voltage	0.72 kV	
Rated insulation level	3 kV/1 min. @ 50 Hz	
Insulation class	E (max 75°C)	
Short-time current rating I _{th} I _{dyn}	Typical 100 I _n /1 s 2.5 I _{th} The short-time thermal current I _{th} is anyway limited by the cable/bus-bar size	
Extended current rating	120%	
Security factor (FS)	≤ 5 (Class: 0.5, 1 and 3)	

General Specifications

Standards	According to EN60044-1	
Housing	ABS, self-extinguishing: UL 94 V-0	
Mounting	DIN-rail bus-bar and panel mounting	
Standard accessories	Two terminal block screws. Two cable/bus-bar fixing screws. Two sealable terminal block covers. Two panel mounting fixing clips.	

	Two plastic caps for cable/bus-bar fixing screws.
Special features	1 A secondary current, Class 0.2S Tropicalization
Working temperature	-25°C to +60°C (-13°F to 140°F) (R.H. < 90% non condensing @ 40°C)
Storage temperature	-30°C to +70°C (-22°F to 158°F) (R.H. < 90% non condensing @ 40°C)
Connection Cable cross section area Min/Max screws tightening torque	Screw type From 1.5 to 6 mm ² From 1.2 to 3 Nm
Protection degree	IP00 IP20 (with sealable terminal block covers + wire terminals)
Cable diameter	Max. 24 mm
Bus-bar size Horizontal Vertical	Max. 32x5; 30x10; 25x20 mm Max. 25x12 mm
Weight	From 350 to 500 g

Output Specifications

Rated secondary current

5 A or 1 A

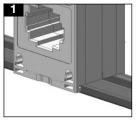


Range Table

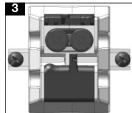
Model CTD-2X from 40A to 125A			
Primary Cur- rent	Burden (VA)		
Α	CL 0.5	CL 1	CL 3
40			1.25
50			1.5
60			2
70			2.5
75		1.75	2.5
80		2	2.75
100		2.5	3
120		2.75	3.75
125	2	2.75	3.75

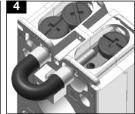
Model CTD-2X from 150A to 600A			
Primary Cur- rent	Burden (VA)		
Α	CL 0.5	CL 1	CL 3
150	3	4	5
160	3	4	5
200	4	5	6.5
250	5.5	7	8
300	7	8.5	9.5
400	12	13.5	14.5
500	14	15.5	16.5
600	17.5	19	20

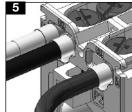
Benefits

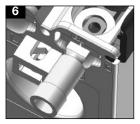





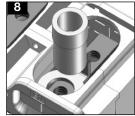


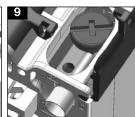


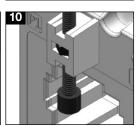






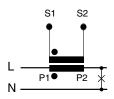






- Easy and quick mounting either on a panel or on a DIN-rail (see figure 1-2).
- Protection of screw terminals using specific sealable covers to assure always the best safety (see figure 3).
- Bridging of current transformer output without changing the connection of the secondary, so to avoid any output overvoltage during either the maintenance or the installation procedure (see figure 4).
- Easy output and earth connection (see fig. 5).
- Screw terminals compatible with any kind of wire terminals (see figure 6-7-8-9).
- Multiple screws provided with isolation cap screws to grant a strong and reliable fixing of the current transformer to the bus-bar (see figure 10).

Wiring Diagram



Dimensions (mm)

