6050 DP Splash Resistant Switches - & Twins # 16A 250Vac



- Ratings up to 20A, 277V ac
- High in-rush (ON-OFF types)
- Positive switch action
- Distinctive styling
- Illuminated & nonilluminated
- Double pole
- BioCote antimicrobial option
- Panel cut out: 30.1 x 22.2mm

Approvals and specifications



European 16(4)A 250Vac T125, 10A 400Vac T125



UL CSA 20A 277Vac, 250Vac 1¹/₂hp, 125Vac 1hp UL 100°C, file E45221, CSA file LR10990



BioCote antimicrobial additive. Independently verified to ISO22196:2007.

3mm contact gap with Positive Break switching. # Call sales for IP details on Twin units. Technical data on pages 4 & 5 (switches), 6 (indicators). Patent app.



TERMINAL FUNCTION ROCKER BODY PRINT, COLOUR, VOLTAGE ETC BioCote

•	TERMINAL	► FUNCTION						ROCKER
С	0 9.7	Approvals & ratings vary with function ON OFF Switches - ON when pressed over terminals 3 & 6					A Softline Matt	
	6.3 x 0.8	6050	ON - OFF		6060	ON - ON		
Н	4.8 x 0.8	6051	ON - OFF (momentary ON)	1:1	6061	ON - ON (momentary 1 side)	,III;	A Softline Matt P Lit Window Matt
		6052	ON - OFF (momentary OFF)	+,77	6062 In house tes	2 Circuit ON - ON		
		6053	ON - OFF Lit		6066	ON - ON (Single pol- Isolated light	e) • • • • • • • • • • • • • • • • • • •	
		6054	ON - OFF (momentary ON) Lit	†:T:	6067	ON - ON Lit		
		6055	ON - OFF (Single po (momentary ON) Lit	le)	6068	ON - ON 1pole ON - OFF Lit 1pole		
		6056	ON - OFF (Single po Isolated light	le) • • •	6090	ON - OFF 1pole ON - OFF Lit 1pole		
S	9.7	6057	ON - OFF Isolated light		6091	ON - OFF (momentary ON) Lit	†.T.0°	
		6058	ON - OFF (Single po Lit	le)	6092	ON - OFF 1 pole ON - ON 1 pole Lit	IO	
	Screw & Clamp N/A for assemblies 3 terminals in either pole	6059	ON - OFF (Single po (momentary ON) Isolated light	le)		Circuits are Double I unless described othe		Lit Window



Integral Splash Resistance

Current carrying parts are protected from moisture. Droplets which may enter the switch are channelled out through ports in the switch body

For IP65 see options below







6053AL ---



6 C6053PL ---



6000A/C6000AL

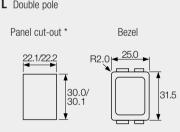


6 C6003P/C6003PL



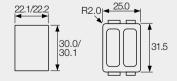
C6003P/C6030AL

BODY L Double pole



L Twin units Contact sales for information on splash resistance and IP ratings

Panel cut-out * Bezel



Cut-outs must be punched in the direction of insertion

OPTIONS

Finish Matt is standard.

Colour Call sales for custom colours. A full range is available for large orders.

Legend printing Select from the examples or call factory for custom legends.

Lamp voltage Call sales for details.

Protective cover

The 6050 series is a water through design. For a higher level of sealing, a snap on cover is available (add G after body code). This reduces panel thickness by 1.0mm.



Panel sealing washer W42 is available. This reduces panel thickness by 1.00mm. Covers are not suitable for momentary types.

IP Ratings Call the sales for details.

Terminal Link P1067 connects the poles of a double pole switch or twin unit.

Mounting orientation may affect IP rating.

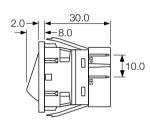
BioCote Antimicrobial Additive



Moulded components have antimicrobial properties using BioCote silver ion technology.

For all options call sales.

DIMENSIONS (mm)



Panel thickness

0.75 to 3.0mm

* For cut-out details on momentary switches call sales

Terminal spacing - Poles 10.5 between centres

Examples of printing



