
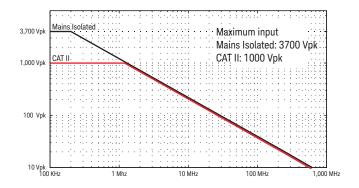
Keysight 10076C High Voltage Probe



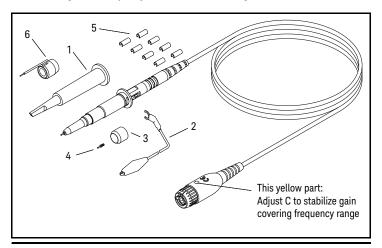
onar ao toriotio	
System Bandwidth	 500 MHz when used with 500 MHz bandwidth oscilloscope Oscilloscope bandwidth when used with oscilloscope with ≤ 150 MHz bandwidth
System Risetime (Calculated)	< 0.7 n sec when used with 500 MHz oscilloscope Oscilloscope risetime when used with oscilloscope with ≤ 150 MHz bandwidth
Attenuation Ratio	100:1
Input Resistance (when terminated into 1 M Ω)	66.7 Μ Ω
Input Capacitance	≈3 pF
Maximum Input (pollution degree 2)	3700 Vpk (2650 V _{rms}) (mains isolated) 2650 Vdc (mains isolated) 1000 Vpk (dc + ac peak) CAT II (post receptacle mains) D0 NOT connect to a circuit above these maximums.
Compensation Range	6 - 18 pF
Probe Readout	Yes
Operating Temperature	0 °C to 50 °C
Humidity	90% RH Non-condensing
Shock	400g 1/2 sine wave on tip end 50g 1/2 sine wave on BNC end
Propagation Delay	≈8 ns (1.8 m probe cable length)
Altitude	3000 m (indoor use only)



Characteristics



Probe Derating Curve (frequency limits measurable voltage)



Included Accessories

Description	Qty
Retractable Hook Tip Adapter	1
Ground Lead	1
Insulation Cap	1
Measuring Pin	2
Identification Tags	8
Spring Ground Tip (order N2789A)	1
	Retractable Hook Tip Adapter Ground Lead Insulation Cap Measuring Pin Identification Tags

NOTE: Items 1-5 are included in the 10077A replacement accessory kit. Order N2789A for a replacement spring ground tip (qty 1).

When using any accessory, the probe assembly-accessory combination is only rated for measurements on mains isolated circuits, not CAT II, III, or IV circuits.

Inspecting the Probe

On receiving the shipment, inspect the probe and its accessories. If there is a mechanical damage or a defect, or if the probe does not operate properly or pass calibration tests, notify your Keysight Technologies Sales Office.

Cleaning the Probe

If the probe requires cleaning, disconnect it from the oscilloscope and gently clean it with a soft cloth dampened with a mild soap and water solution. Wipe with clean water to remove the detergent and then dry thoroughly with a clean cloth. Make sure that the probe is completely dry before reconnecting it to an oscilloscope.

Returning the Probe for Service

For all repair, service, or calibration needs, you can send the probe to an authorized service center. Visit http://www.keysight.com/find/assist to find a service location.

Safety Checks and Warnings

WARNING

This probe has a cable with a built-in wear indicator. When the insulation of the cable deteriorates, the wear indicator becomes visible. Do not use the probe when the contrasting color (black) is visible through the cable jacket. Using a product with a worn cable may result in electric shock, fire, or equipment failure.

WARNING

Avoid contact of the probe cable with hazardous live voltages. The rated voltage of the probe tip is higher than the rated voltage of the probe cable. If the cable contacts hazardous live voltages, it will not provide adequate protection. Contact of the cable with hazardous live voltages may result in electric shock, fire, or equipment failure.

WARNING

When using the N2789A Spring Ground Tip accessory, the spacing between the ground tip and probe tip when in use must be a minimum of 25.2mm.

NOTE

If the probe is used in a manner not specified by the manufacturer, the protection that the probe provides may be impaired.

Instrument Markings



The CE mark is a registered trademark of the European Community.



This product complies with the WEEE Directive (2002/96/EC) marking requirements. The affixed label indicates that you must not discard this electrical/ electronic product in domestic household waste. Product Category: With reference to the equipment types in the WEEE Directive Annex I, this product is classed as a "Monitoring and Control instrumentation" product. Do not dispose in domestic household. To return unwanted products, contact your local Keysight office, or refer to www.keysight.com for more information.

© Keysight Technologies 2014, 2018 1900 Garden of the Gods Road Colorado Springs, CO 80907



10076-92006, June 2018 Printed in Japan