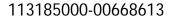
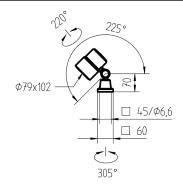
## Pivoting-head luminaire ROCIA.focus RFJ 600/850/S



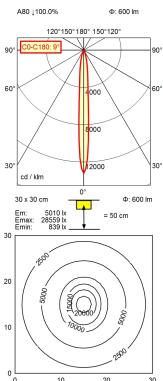


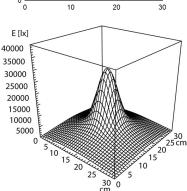




connected load







light source LED work equipment without

power consumption env. 8 W luminous flux approx. 600 lm luminous efficiency approx. 75 lm/W

light distribution direct, narrow-angled beam

12-28V AC and 12-40V DC

beam angle

colour temperature neutral white colour temperatur approx. 5.000 K

color rendering index (CRI) >= 80 chromaticity tolerance LED < 4 SDCM glare control screen

luminance (L65)  $<= 4000 \text{ cd/m}^2$ unified glare rating (4H 8H) <= 16

system of protection IP 67 class of protection Ш

technology switchable operation external

housing aluminium; anodised; black cover

glass screen approx. 3,7 m; with free stranded wires mains lead

wall bracket (accessory); screw-down flange; fastening

magnetic base (accessory) accessory

ballast

special features Spot with a 10° angle of radiation

## Pivoting-head luminaire ROCIA.focus RFJ 600/850/S



113185000-00668613

