

This electronic component has been designed and developed for usage in general electronic equipment only. This product is not authorized for use in equipment where a higher safety standard and reliability standard and reliability standard is especially required or where a failure of the product is reasonably expected to cause severe personal injury or death, unless the parties have executed an agreement specifically governing such use. Moreover Würth Elektronik eloss Gmith & Co KG products are neither designed nor intended for use in areas such as military, aerospace, aviation, nuclear control, transportation signal, disaster prevention, medical, public information network etc... Würth Elektronik eloss Gmith & Co KG must be informed about the intent of such usage before the design-in atage. In addition, sufficient reliability valuations or medors or performance.



D Electrical & Optical Properties:

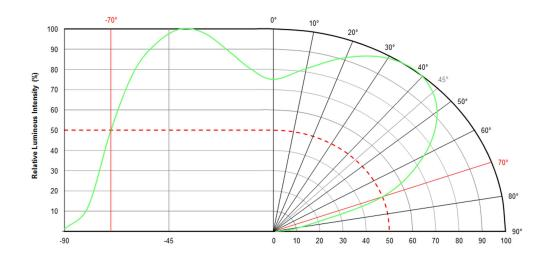
Properties	Test conditions		Value			Unit	
Toporado			min.	typ.	max.	Unit	
Peak Wavelength	20 mA	λ _{Peak}		572		nm	
Dominant wavelength	20 mA	λ _{Dom}		570		nm	
Luminous Intensity	20 mA	۱ _V	12	40		mcd	
Forward Voltage	20 mA	V _F		2.0	2.4	V	
Spectral Bandwidth	20 mA	Δλ		15		nm	
Reverse Current	5 V	I _{Rev}			10	μA	
Viewing Angle	20 mA	2 θ _{50%}		140		0	

				Projection		DESCRIPTION			
2.6	2014-03-13	SSt	SSt						
2.5	2013-12-09	SSt	HOe	<u> </u>	\perp WL-SMCW SMD chip LED top view mono-				
2.4	2013-10-08	SSt	HOe	Würth Elektronik eiSos Gmbl	H & Co. KG	color waterclear	_		
2.3	2013-09-10	SSt	SSt	EMC & Inductive Solutions Max-Eyth-Str. 1					
2.2	2013-04-10	SSt	SSt	74638 Waldenburg		Order No.	SIZE		
2.1	2012-12-10	SSt	SSt	Germany Tel. +49 (0) 79 42 945 - 0			UZL		
2.0	2012-11-05	SSt	HOe	www.we-online.com eiSos@we-online.com		150060VS75000	A4		
REV	DATE	BY	CHECKED	eloos@we-online.com		Size: 0603			

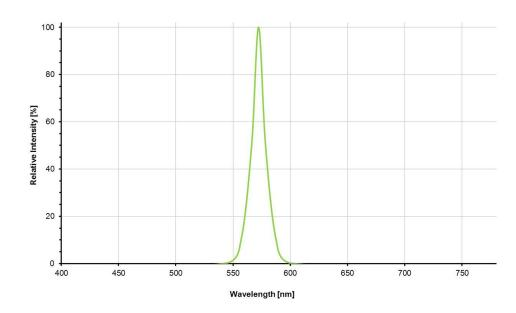
This electronic component has been designed and developed for usage in general electronic equipment only. This product is not authorized for use in equipment where a higher safety standard and reliability standard and reliability standard is especially required or where a failure of the product is reasonably expected to cause severe personal injury or death, unless the parties have executed an agreement specifically governing such use. Moreover Würth Elektronik eiSos GmbH & Co KG products are neither designed nor intended for use in areas such as military, aerospace, aviation, nuclear control, ship control, ship control, ship control, ship control, train control, ship control, ship control, stage in ferent elektronik eiSos GmbH & Co KG must be informed about the intent of such usage before the design-in stage. In addition, sufficient reliability evaluation checks for safety must be performed on every electronic component which is used in electrical circuits that require high safety and reliability functions or performance.



F1 Viewing Angle:



F2 Spectral:



				Projection ,		DESCRIPTION				
2.6	2014-03-13	SSt	SSt							
2.5	2013-12-09	SSt	HOe			WL-SMCW SMD chip L	ED top view m	ono-		
2.4	2013-10-08	SSt	HOe	Würth Elektronik eiSos Gmbl	H & Co. KG	color waterclear				
2.3	2013-09-10	SSt	SSt	EMC & Inductive Solutions Max-Evth-Str. 1						
2.2	2013-04-10	SSt	SSt	74638 Waldenburg		Order No.	COMPLIANT	SIZE		
2.1	2012-12-10	SSt	SSt	Germany Tel. +49 (0) 79 42 945 - 0		150060VS75000		UIZE		
2.0	2012-11-05	SSt	HOe	www.we-online.com eiSos@we-online.com				A4		
REV	DATE	BY	CHECKED	CICCS WC CHINE.COM		Size: 0603				

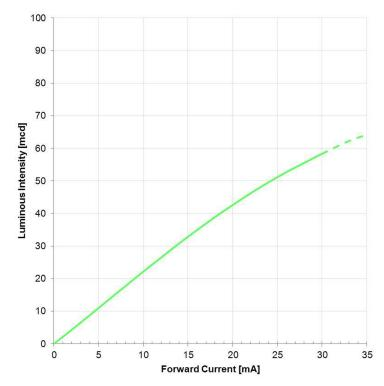
This electronic component has been designed and developed for usage in general electronic equipment only. This product is not authorized for use in equipment where a higher safety standard and reliability standard and reliability standard is especially required or where a failure of the product is reasonably expected to cause severe personal injury or death, unless the parties have executed an agreement specifically governing such use. Moreover Würth Elektronik eiSos GmbH & Co KG products are neither designed nor intended for use in areas such as military, aerospace, aviation, nuclear control, ship control, ship control, ship control, ship control, train control, ship control, ship control, stage in ferent elektronik eiSos GmbH & Co KG must be informed about the intent of such usage before the design-in stage. In addition, sufficient reliability evaluation checks for safety must be performed on every electronic component which is used in electrical circuits that require high safety and reliability functions or performance.



35 30 25 Forward Current [mA] 10 5 0 0.0 0.5 1.0 1.5 2.0 2.5 3.0 3.5 4.0 Forward Voltage [V]

F3 Forward Current vs. Forward Voltage:

F4 Luminous Intensity vs. Forward Current:

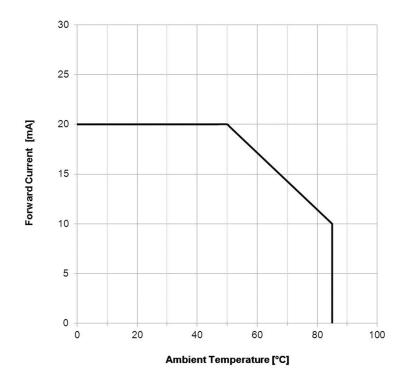


				Projection ,		DESCRIPTION				
2.6	2014-03-13	SSt	SSt							
2.5	2013-12-09	SSt	HOe			WL-SMCW SMD chip LED top view mono-				
2.4	2013-10-08	SSt	HOe	Würth Elektronik eiSos Gmbl	H & Co. KG	color waterclear	_			
2.3	2013-09-10	SSt	SSt	EMC & Inductive Solutions Max-Evth-Str. 1						
2.2	2013-04-10	SSt	SSt	74638 Waldenburg		Order No.	SIZE			
2.1	2012-12-10	SSt	SSt	Germany Tel. +49 (0) 79 42 945 - 0		Rohs&Reach	OIZE			
2.0	2012-11-05	SSt	HOe	www.we-online.com eiSos@we-online.com			A4			
REV	DATE	BY	CHECKED	6003@we-0111116.0011		Size: 0603				

This electronic component has been designed and developed for usage in general electronic equipment only. This product is not authorized for use in equipment where a higher safety standard and reliability standard and reliability standard are rel

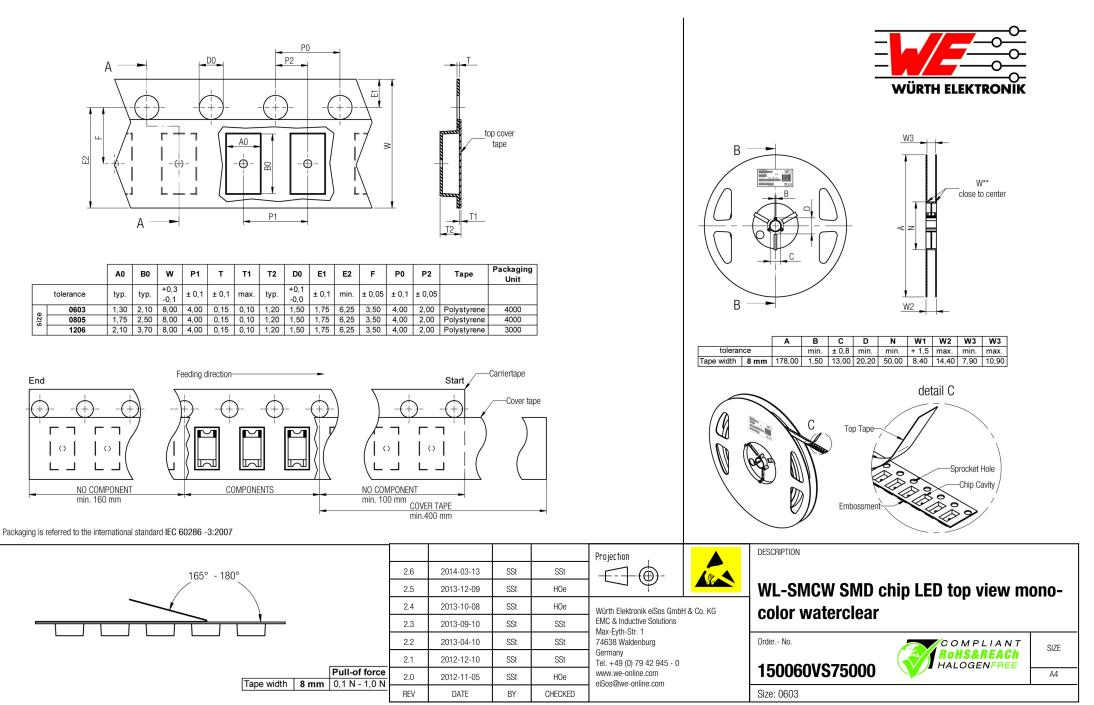


F5 Derating Curve:



				Projection .		DESCRIPTION			
2.6	2014-03-13	SSt	SSt						
2.5	2013-12-09	SSt	HOe			WL-SMCW SMD chip LED top view mono-			
2.4	2013-10-08	SSt	HOe	Würth Elektronik eiSos Gmbl	H & Co. KG	color waterclear			
2.3	2013-09-10	SSt	SSt	EMC & Inductive Solutions Max-Evth-Str. 1					
2.2	2013-04-10	SSt	SSt	74638 Waldenburg		Order No.			
2.1	2012-12-10	SSt	SSt	Germany Tel. +49 (0) 79 42 945 - 0		Rohs&REACh			
2.0	2012-11-05	SSt	HOe	www.we-online.com eiSos@we-online.com		150060VS75000			
REV	DATE	BY	CHECKED	elous@we-online.com		Size: 0603			

This electronic component has been designed and developed for usage in general electronic equipment only. This product is not authorized for use in equipment where a higher safety standard and reliability standard and reliability standard is especially required or where a failure of the product is reasonably expected to cause severe personal injury or death, unless the parties have executed an agreement specifically governing such use. Moreover Würth Elektronik eiSos GmbH & Co KG products are neither designed nor intended for use in areas such as military, aerospace, aviation, nuclear control, ship control, ship control, ship control, ship control, train control, ship control, ship control, stage in ferent elektronik eiSos GmbH & Co KG must be informed about the intent of such usage before the design-in stage. In addition, sufficient reliability evaluation checks for safety must be performed on every electronic component which is used in electrical circuits that require high safety and reliability functions or performance.

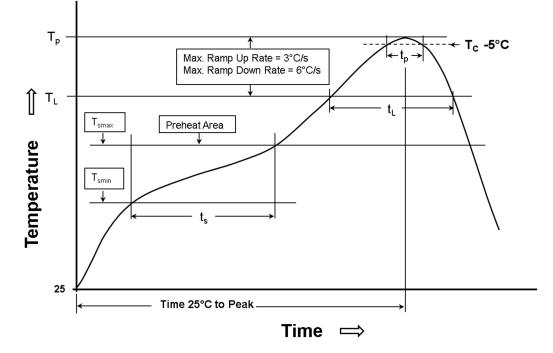


This electronic component has been designed and developed for usage in general electronic equipment only. This product is not authorized for use in equipment where a higher safety standard and reliability standard and reliability standard is especially required or where a failure of the product is reasonably expected to cause severe personal injury or death, unless the parties have executed an agreement specifically governing such use. Moreover Würth Elektronik eiSos GmbH & Co KG products are neither designed nor intended for use in areas such as military, aerospace, aviation, nuclear control, train control, train control, train control, ship control), transportation signal, disaster prevention, medical, public information network etc.. Würth Elektronik eiSos GmbH & Co KG must be informed about the intent of such usage before the design-in stage. In addition, sufficient reliability evaluation checks for safety must be performed on every electronic component which is used in electrical circuits that require high safety and reliability functions or performance.

H Soldering Specifications:







H2: Classification Reflow Profile:

Profile Feature	Pb-Free Assembly	
Preheat - Temperature Min (T _{smin}) - Temperature Max (T _{smax}) - Time (t _s) from (T _{smin} to T _{smax})	150°C 200°C 120 seconds max.	
Ramp-up rate (T _L to T _P)	3°C/ second max.	
Liquidous temperature (TL) Time (tL) maintained above TL	217°C 60 seconds max.	
Peak package body temperature (Tp)	250°C max.	
Time within 5°C of actual peak temperature (t_p)	10 seconds max.	
Ramp-down rate (T_P to T_L)	6°C/ second max.	
Time 25°C to peak temperature	220 seconds max.	
Applied cycles	2 cycles max.	

				Projection ,		DESCRIPTION				
2.6	2014-03-13	SSt	SSt							
2.5	2013-12-09	SSt	HOe			WL-SMCW SMD chip LED top view mono				
2.4	2013-10-08	SSt	HOe	Würth Elektronik eiSos Gmbl	H & Co. KG	color waterclear				
2.3	2013-09-10	SSt	SSt	EMC & Inductive Solutions Max-Evth-Str. 1						
2.2	2013-04-10	SSt	SSt	74638 Waldenburg		Order No.	COMPLIANT	SIZE		
2.1	2012-12-10	SSt	SSt	Germany Tel. +49 (0) 79 42 945 - 0		4 500000075000	ROHS&REACH HALOGENFREE	ULL		
2.0	2012-11-05	SSt	HOe	www.we-online.com eiSos@we-online.com		150060VS75000				
REV	DATE	BY	CHECKED	CIOUS SWC ONINE.COM		Size: 0603				

This electronic component has been designed and developed for usage in general electronic equipment only. This product is not authorized for use in equipment where a higher safety standard and reliability standard and reliability standard are rel

I Cautions and Warnings:

The following conditions apply to all goods within the product series of WL-SMCW of Würth Elektronik eiSos GmbH & Co. KG:

General:

All recommendations according to the general technical specifications of the data sheet have to be complied with.

The usage and operation of the product within ambient conditions, which probably alloy or harm the component surface, has to be avoided.

If the product is potted in customer applications, the potting material might shrink during and after hardening. The product is exposed to the pressure of the potting material with the effect that the LED body, pins or termination is possibly damaged by this pressure and so the electrical as well as the mechanical characteristics are endangered to be affected. After the potting material is cured, the LED body, pins or termination of the product have to be checked if any reduced electrical or mechanical functions or destructions have occurred.

The responsibility for the applicability of customer specific products and use in a particular customer design is always within the authority of the customer. All technical specifications for standard products do also apply to customer specific products.

Washing varnish agent that is used during the production to clean the customer application might damage or change the characteristics of the LED body, pins or termination. The washing varnish agent could have a negative effect on the long term function of the product.

Direct mechanical impact to the product shall be prevented as the material of the LED body, pins or termination could flake or in the worst case it could break.

The standard deliveries include values in the range and limitation as defined in the Electrical & Optical Properties specified in the datasheet. On each reel, only one bin is sorted and taped. The bin is defined on intensity, chromaticity coordinate or wavelength and forward voltage. In order to ensure highest availability, the reel binning of standard deliveries can vary. A single bin cannot be ordered. Please contact us in advance, if you need a particular bin sorting before placing your order to clarify the lead time, MOQ and pricing.

Product specific:

Follow all instructions mentioned in the data sheet, especially:

- The soldering profile has to be complied with according to the technical reflow/ or wave soldering specification, otherwise this will void the warranty.
- •All products shall be used before the end of the period of 12 months based on the product date code, if not a 100% solderability can't be guaranteed.
- Violation of the technical product specifications such as exceeding the absolute maximum ratings will void the warranty.
- •It is also recommended to return the LEDs to the original moisture proof bag and reseal the moisture proof bag again.
- Certain LED surfaces consist of soft material. Pressure on the top surface has to be handeled carefully to prevent negative influence to the function and reliability of the LEDs.
- •ESD prevention methods need to be applicated for manual handling and processing by machinery.
- Resistors for protection are obligatory.
- •Luminaires in operation could harm human vision or skin on a photo-biological level, therefore direct light impact has to be avoided. All products are additionally certified as risk groups 0 to 2 according to DIN EN 62471:2008

				Projection		DESCRIPTION			
2.6	2014-03-13	SSt	SSt	- -					
2.5	2013-12-09	SSt	HOe			WL-SMCW SMD c	hip LED top view m	ono-	
2.4	2013-10-08	SSt	HOe	Würth Elektronik eiSos Gmb	H & Co. KG	color waterclear			
2.3	2013-09-10	SSt	SSt	EMC & Inductive Solutions Max-Eyth-Str. 1					
2.2	2013-04-10	SSt	SSt	74638 Waldenburg		Order No.	COMPLIANT	SIZE	
2.1	2012-12-10	SSt	SSt	Germany Tel. +49 (0) 79 42 945 - 0		4500000075000	RoHS&REACh HALOGENFREE	UILL	
2.0	2012-11-05	SSt	HOe	www.we-online.com eiSos@we-online.com		150060VS75000		A4	
REV	DATE	BY	CHECKED	ologies in online.com		Size: 0603			

This electronic component has been designed and developed for usage in general electronic equipment only. This product is neasubard and reliability standard and reliability standard and reliability standard is especially required or where a failure of the product is reasonably expected to cause severe personal injury or death, unless the parties have executed an agreement specifically governing such use. Moreover Würth Elektronik eSos GmbH & Co KG products are neither designed nor intended for use in agreement specifically governing such use. Moreover Würth Elektronik eSos GmbH & Co KG products are neither designed nor intended for use in areas such as military, aerospace, avaitant, transportation (automotive control, tran control, stancontrol, transportation signal, disaster prevention, medical, public information network etc... Würth Elektronik eiSos GmbH & Co KG must be informed about the intent of such usage before the design-in addition, sufficient reliability evaluation network etc... Würth Elektronik eiSos GmbH & Co KG must be informed on every electronic component which his tacequi ne highlity functions or performance.

J Important Notes:

The following conditions apply to all goods within the product range of Würth Elektronik eiSos GmbH & Co. KG:

1. General Customer Responsibility

Some goods within the product range of Würth Elektronik eiSos GmbH & Co. KG contain statements regarding general suitability for certain application areas. These statements about suitability are based on our knowledge and experience of typical requirements concerning the areas, serve as general guidance and cannot be estimated as binding statements about the suitability for a customer application. The responsibility for the applicability and use in a particular customer design is always solely within the authority of the customer. Due to this fact it is up to the customer to evaluate, where appropriate to investigate and decide whether the device with the specific product characteristics described in the product specification is valid and suitable for the respective customer application or not.

2. Customer Responsibility related to Specific, in particular Safety-Relevant Applications

It has to be clearly pointed out that the possibility of a malfunction of electronic components or failure before the end of the usual lifetime cannot be completely eliminated in the current state of the art, even if the products are operated within the range of the specifications.

In certain customer applications requiring a very high level of safety and especially in customer applications in which the malfunction or failure of an electronic component could endanger human life or health it must be ensured by most advanced technological aid of suitable design of the customer application that no injury or damage is caused to third parties in the event of malfunction or failure of an electronic component.

Therefore, customer is cautioned to verify that data sheets are current before placing orders. The current data sheets can be downloaded at www.we-online.com.

3. Best Care and Attention

Any product-specific notes, cautions and warnings must be strictly observed. Any disregard will result in the loss of warranty.

4. Customer Support for Product Specifications

Some products within the product range may contain substances which are subject to restrictions in certain jurisdictions in order to serve specific technical requirements. Necessary information is available on request. In this case the field sales engineer or the internal sales person in charge should be contacted who will be happy to support in this matter.

5. Product R&D

Due to constant product improvement product specifications may change from time to time. As a standard reporting procedure of the Product Change Notification (PCN) according to the JEDEC-Standard inform about minor and major changes. In case of further queries regarding the PCN, the field sales engineer or the internal sales person in charge should be contacted. The basic responsibility of the customer as per Section 1 and 2 remains unaffected.

6. Product Life Cycle

Due to technical progress and economical evaluation we also reserve the right to discontinue production and delivery of products. As a standard reporting procedure of the Product Termination Notification (PTN) according to the JEDEC-Standard we will inform at an early stage about inevitable product discontinuance. According to this we cannot guarantee that all products within our product range will always be available. Therefore it needs to be verified with the field sales engineer or the internal sales person in charge about the current product availability expectancy before or when the product for application design-in disposal is considered.

The approach named above does not apply in the case of individual agreements deviating from the foregoing for customer-specific products.

7. Property Rights

All the rights for contractual products produced by Würth Elektronik eiSos GmbH & Co. KG on the basis of ideas, development contracts as well as models or templates that are subject to copyright, patent or commercial protection supplied to the customer will remain with Würth Elektronik eiSos GmbH & Co. KG.

Würth Elektronik eiSos GmbH & Co. KG does not warrant or represent that any license, either expressed or implied, is granted under any patent right, copyright, mask work right, or other intellectual property right relating to any combination, application, or process in which Würth Elektronik eiSos GmbH & Co. KG components or services are used.

8. General Terms and Conditions

Unless otherwise agreed in individual contracts, all orders are subject to the current version of the "General Terms and Conditions of Würth Elektronik eiSos Group", last version available at www.we-online.com.

				Projection ,		DESCRIPTION			
2.6	2014-03-13	SSt	SSt						
2.5	2013-12-09	SSt	HOe	 M	WL-SMCW SMD chip LED top view mono-				
2.4	2013-10-08	SSt	HOe	Würth Elektronik eiSos Gmb	H & Co. KG	color waterclear			
2.3	2013-09-10	SSt	SSt	EMC & Inductive Solutions Max-Evth-Str. 1					
2.2	2013-04-10	SSt	SSt	74638 Waldenburg		Order No.	COMPLIANT	SIZE	
2.1	2012-12-10	SSt	SSt	Germany Tel. +49 (0) 79 42 945 - 0			ROHS&REACH HALOGENFREE	UILL	
2.0	2012-11-05	SSt	HOe	www.we-online.com eiSos@we-online.com		150060VS75000		A4	
REV	DATE	BY	CHECKED	Cloudewe online.com		Size: 0603			

This electronic component has been designed and developed for usage in general electronic equipment only. This product is not authorized for use in equipment where a higher safety standard and reliability standard is especially required or where a failure of the product is reasonably expected to cause severe personal injury or death, unless the parties have executed an agreement specifically governing such use. Moreover Würth Elektronik eSos GmbH & Co KG products are neither designed nor intended for use in agreement specifically governing such usage before the design-in stage. In addition, sufficient reliability evaluation checks for safety must be performed on every electronic component which is used in electrical incursts that require high isafety and reliability functions or performance.

