

(E





Model Number

ML100-55/103/115a

Retroreflective sensor with fixed cable and 4-pin, M8 connector

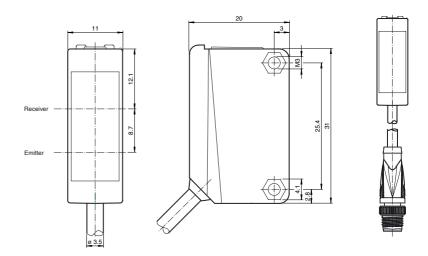
Features

- Miniature design
- Easy to use
- Clearly visible LEDs for Power ON, switching state and weak signal indication
- Full metal thread mounting
- Very bright, highly visible light spot
- Not sensitive to ambient light

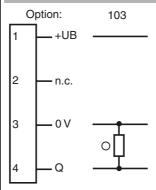
Product information

The ML100 series is characterized by its miniature housing with integral, all-metal threaded bushings. All versions are equipped with a visible red transmitter LED. This greatly simplifies installation and commissioning. The switching states are easily visible from all directions thanks to the highly visible LEDs.

Dimensions



Electrical connection



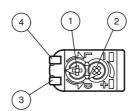
- O = Light on
- = Dark on

Pinout

2 1 3

(brown) (white) (blue) (black)

Indicators/operating means



$\overline{}$			
1	Light-Dark-switching		
2	Sensitivity adjuster		
3	Signal display	yellow	
4	Operating display	green	



Technical data				
General specifications				
Effective detection range		0 5 m		
Reflector distance		0.01 5 m		
Threshold detection range		7 m		
Reference target		H50 reflector		
Light source		LED		
Light type		modulated visible red light		
Polarization filter		yes		
Diameter of the light spot		approx. 500 mm at a distance of 7 m		
Angle of divergence		approx. 4°		
Optical face		frontal		
Ambient light limit		EN 60947-5-2:2007+A1:2012		
Functional safety related parameters				
MTTF _d	. •	860 a		
Mission Time (T _M)		20 a		
Diagnostic Coverage (DC)		0%		
5 ,		0 70		
Indicators/operating means		150		
Operation indicator		LED green: power on		
Function indicator		LED yellow: lights up when receiving the light beam; flashes when falling short of the stability control; OFF when light beam is interrupted		
Control elements		sensitivity adjustment		
Control elements		Light-on/dark-on changeover switch		
Electrical specifications				
Operating voltage U	В	10 30 V DC		
Ripple		max. 10 %		
No-load supply current I ₀)	< 20 mA		
Output				
Switching type		The switching type of the sensor is adjustable. The default setting is: light on		
Signal output		1 PNP output, short-circuit protected, reverse polarity protected, open collector		
Switching voltage		max. 30 V DC		
Switching current		max. 100 mA , resistive load		
Voltage drop U	l _d	≤ 1.5 V DC		
Switching frequency f		1000 Hz		
Response time		0.5 ms		
Ambient conditions				
Ambient temperature		-30 60 °C (-22 140 °F)		
Storage temperature		-40 70 °C (-40 158 °F)		
Mechanical specifications				
Degree of protection		IP67		
Connection		300 mm fixed cable with M8 connector, 4-pin		
Material				
Housing		PC (Polycarbonate)		
Optical face		PMMA		
Mass		approx. 20 g		
Tightening torque, fastening screws		0.6 Nm		
Cable length		0.3 m		
Compliance with standards and dir ves	ecti-	0.0 11		
Directive conformity				
EMC Directive 2004/108/EC		EN 60947-5-2:2007+A1:2012		
Standard conformity		211 000 11 0 212001 111112012		
Product standard		EN 60947-5-2:2007+A1:2012 IEC 60947-5-2:2007 + A1:2012		
Standards		UL 60947-5-2		
Approvals and certificates				
UL approval		cULus Listed, Class 2 Power Source or listed Power Supply with a limited voltage output with (maybe integrated) fuse (max. 3.3 A according UL248), Type 1 enclosure		
CCC approval		CCC approval / marking not required for products rated ≤36 V		
		Tr		

Accessories

OMH-F10-ML100

Mounting aid for ML100 series

OMH-ML100-01

Mounting aid for ML100 series, Mounting bracket

OMH-ML100-02

Mounting aid for ML100 series, Mounting bracket

OMH-ML100-03

Mounting aid for round steel ø 12 mm or sheet 1.5 mm ... 3 mm

OMH-ML100-04

Mounting aid for ML100 series, Mounting

OMH-ML100-05

Mounting aid for ML100 series, Mounting bracket

OMH-10

Mounting aid

REF-H85-2

Reflector, rectangular 84.5 mm x 84.5 mm, mounting holes

REF-C110-2

Reflector, round ø 84 mm, central mounting hole

REF-H60-2

Reflector with mounting holes

Reflector, rectangular 51 mm x 61 mm, mounting holes, fixing strap

REF-H33

Reflector with screw fixing

OFR-70-2

Reflective tape 70 mm x 70 mm

OMH-ML100-08

Mounting aid for ML100 series, Snap-in

Other suitable accessories can be found at www.pepperl-fuchs.com

PEPPERL+FUCHS

Curves/Diagrams

