Delivery address: Mackenrodtstraße 14 36039 Fulda, Germany

36039 Fulda, Germany
Postal address: 36035 Fulda, Germany
Phone: +49 661 6003-0
Fax: +49 661 6003-607
Email: mail@jumo.net
Internet: www.jumo.net

JUMO Instrument Co. Ltd.

JUMO House Temple Bank, Riverway Harlow, Essex, CM20 2DY, UK Phone: +44 1279 63 55 33

Fax: +44 1279 63 53 33 Fax: +44 1279 62 50 29 Email: sales@jumo.co.uk Internet: www.jumo.co.uk JUMO Process Control, Inc.

6733 Myers Road East Syracuse, NY 13057, USA

Phone: +1 315 437 5866 Fax: +1 315 437 5860 Email: info.us@jumo.net Internet: www.jumousa.com



Data Sheet 401002

Page 1/10

JUMO MIDAS C08

OEM Pressure Transmitter – Basic

Applications

- · compressors
- machinery and plant engineering
- · industrial pneumatics
- commercial vehicles
- · building technology

Brief description

This pressure transmitter is used as the core product for the MIDAS range for applications requiring reliable implementation of measuring tasks with long-term stability and excellent price-performance ratio. The MIDAS range provides solutions for all applications on the basis of this core product.

The innovative and patented sensor design of the specifically developed ceramic sensor provides excellent long-term stability of < 0.2 %. It can be used for recording relative pressures of 1.6 bar to 60 bar in gaseous or liquid media.



Type 401002 with QUICKON



Type 401002 with M12 × 1 connector

Customer benefits

· process-reliable

Through constructive measures, the pressure transmitter achieves excellent vibration resistance and enables application under high vibration load, as occurs in commercial vehicles for example. The throughput through the fully automatic measuring and calibration devices, the diagnostic function of the switching circuit, and the full final inspection complete the high standard of quality.

· economic

The QUICKON quick-clamp technology enables quicker and safer installation. The connection is even guaranteed with any temperature fluctuations that may occur thanks to the spring contacts. This electrical connection means that installation times can be shortened and as a result, costs are reduced by 60 % compared to conventional connection options.

• vorsatilo

The universal application is reflected by the wide choice of measuring ranges, process connections, and electrical connections.

Approvals/approval marks (see "Technical data")



Special features

- long-term stability < 0.2 %
- new level of quality for the OEM sector
- 60 % quicker device installation with the QUICKON quick-clamp technology
- temperature compensation range increased by 50 % to -20 °C to +100 °C
- 2.5 times more vibration resistance than the industry standard
- made in Germany

Delivery address: Mackenrodtstraße 14 36039 Fulda, Germany

Postal address: 36035 Fulda, Germany
Phone: +49 661 6003-0
Fax: +49 661 6003-607
Email: mail@jumo.net
Internet: www.jumo.net

JUMO Instrument Co. Ltd.

JUMO House Temple Bank, Riverway Harlow, Essex, CM20 2DY, UK Phone: +44 1279 63 55 33 Fax: +44 1279 62 50 29 Email: sales@jumo.co.uk

Internet: www.jumo.co.uk

JUMO Process Control, Inc. 6733 Myers Road

East Syracuse, NY 13057, USA Phone: +1 315 437 5866 Fax: +1 315 437 5860 Email: info.us@jumo.net Internet: www.jumousa.com



Data Sheet 401002

Page 2/10

Technical data

General Information

Reference conditions DIN 16086 and DIN EN 60770						
Sensor						
Measuring principle	Thick film on ceramic bodies (piezo-resistive)					
Admissible load changes	> 10 million, 0 to 100 % measuring range					
Mounting position	Any					
Calibration position	Device upright, process connection at the bottom					

Measuring range and accuracy

Measuring range	Linearitya	Accuracy	√ at		Long-term	Overload	Burst
		20 °C ^d	-10 to +85 °Ce	-20 to +100 °Ce	stability ^b	capacity ^c	pressure
	% MSP ^f	% MSP	% MSP	% MSP	% MSP	bar	bar
					per year		
0 to 1.6 bar relative pressure	0.25	0.5	0.65	1	0.2	6	12
0 to 2.5 bar relative pressure						6	12
0 to 4 bar relative pressure		0.35	0.5			12	25
0 to 6 bar relative pressure						12	25
0 to 10 bar relative pressure						20	38
0 to 16 bar relative pressure						50	75
0 to 25 bar relative pressure						50	75
0 to 40 bar relative pressure						120	200
0 to 60 bar relative pressure						120	200
-1 to +0.6 bar relative pressure		0.5	0.65			6	12
-1 to +1.5 bar relative pressure						6	12
-1 to +3 bar relative pressure		0.35	0.5			12	25
-1 to +5 bar relative pressure						12	25
-1 to +9 bar relative pressure						20	38
-1 to +15 bar relative pressure						50	75
-1 to +24 bar relative pressure						50	75

a Linearity according to limit point setting

b Reference conditions EN 61298-1

^c All pressure transmitters are vacuum-proof.

d Includes: linearity, hysteresis, repeatability, deviation of measuring range initial value and measuring range end value

e Includes: linearity, hysteresis, repeatability, deviation of measuring range initial value and measuring range end value, thermal effect on measuring range start and measuring span

f MSP = Measuring span

Delivery address: Mackenrodtstraße 14 36039 Fulda, Germany

36035 Fulda, Germany +49 661 6003-0 Postal address: Phone: Fax: +49 661 6003-607 Email: mail@jumo.net www.jumo.net Internet:

JUMO Instrument Co. Ltd.

JUMO House Temple Bank, Riverway Harlow, Essex, CM20 2DY, UK Phone: +44 1279 63 55 33 Fax: +44 1279 62 50 29 Email: sales@jumo.co.uk

Internet: www.jumo.co.uk

JUMO Process Control, Inc. 6733 Myers Road East Syracuse, NY 13057, USA Phone: +1 315 437 5866 Fax: +1 315 437 5860 Email: info.us@jumo.net Internet: www.jumousa.com



Data Sheet 401002

Page 3/10

Output

Analog output ^a							
Current	4 to 20 mA, two-wire (output 405)						
Voltage	DC 0.5 to 4.5 V, three-wire, ratiometric 10 to 90 % of the voltage supply (output 412)						
	DC 0 to 10 V, three-wire (output 415)						
	DC 1 to 5 V, three-wire (output 418)						
	DC 1 to 6 V, three-wire (output 420)						
Step response T ₉₀	≤ 2 ms						
Burden							
Current	$R_L \le (U_B-8 \text{ V}) \div 0.02 \text{ A} (\Omega)$ at 4 to 20 mA, two-wire (output 405)						
Voltage	$R_L \geq 5~\text{k}\Omega$ at DC 0.5 to 4.5 V, three-wire (output 412)						
(burden connected to "0 V/S-")	$R_L \ge 10 \text{ k}\Omega$ at DC 0 to 10 V, three-wire (output 415)						
	$R_L \ge 10 \text{ k}\Omega$ at DC 1 to 5 V, three-wire (output 418)						
	$R_L \geq 10~k\Omega$ at DC 1 to 6 V, three-wire (output 420)						

^a Further outputs are available upon request.

Mechanical features

Material								
Process connection	Stainless steel 304							
for push-in fitting (process connection 383)	Brass, nickel-plated							
Seal 600 (internal ^a)	EPDM							
Seal 601 (internal ^a)	FKM, standard							
Seal 602 (internal ^a)	CR							
Seal 604 (internal ^a)	FFKM							
Seal 609 (internal ^a)	NBR							
for G 1/4 (process connection 521) (external ^a)	FKM							
Sensor	Ceramic Al ₂ O ₃ 96 %							
Housing	Stainless steel 304							
Attached cable (electrical connection 11)	PBT-GF30, PVC							
QUICKON (electrical connection 23)	PBT-GF30							
Round plug M12 × 1 (electrical connection 36)	PBT-GF30, stainless steel 303 L							
Bayonet connector (electrical connection 53)	PBT-GF30							
Cable socket (electrical connection 61)	PBT-GF30, PA, silicone							
Weight	70 g with G 1/4 (process connection 502)							

Ensure the medium durability of the seal material!

Delivery address: Mackenrodtstraße 14 36039 Fulda, Germany

36039 Fulda, Germany
Postal address: 36035 Fulda, Germany
Phone: +49 661 6003-0
Fax: +49 661 6003-607
Email: mail@jumo.net
Internet: www.jumo.net

JUMO Instrument Co. Ltd.

JUMO House Temple Bank, Riverway Harlow, Essex, CM20 2DY, UK Phone: +44 1279 63 55 33 Fax: +44 1279 62 50 29 Email: sales@jumo.co.uk

Internet: www.jumo.co.uk

JUMO Process Control, Inc. 6733 Myers Road East Syracuse, NY 13057, USA

East Syracuse, NY 13057, 08
Phone: +1 315 437 5866
Fax: +1 315 437 5860
Email: info.us@jumo.net
Internet: www.jumousa.com



Data Sheet 401002

Page 4/10

Environmental influences

Medium temperature	
for electrical connection	00 to 1405 °C
Attached cable	-20 to +125 °C
Round plug M12 × 1	-20 to +125 °C
Bayonet connector	-20 to +125 °C
Cable socket	-20 to +125 °C
Ambient temperature for electrical connection	
Attached cable	-20 to +100 °C At ambient temperature of -30 °C restricted function. Only use when stationary. Risk of cable break.
Round plug M12 × 1	-20 to +100 °C
Bayonet connector	-20 to +100 °C
Cable socket	-20 to +100 °C
Storage temperature for electrical connection	
Attached cable	-30 to +100 °C
Round plug M12 × 1	-40 to +100 °C
Bayonet connector	-40 to +100 °C
Cable socket	-40 to +100 °C
Admissible humidity	
Operation	100 % rel. humidity including condensation on the device outer case
Storage	90 % rel. humidity without condensation
Admissible mechanical load	
Vibration resistance	50 g for 10 to 2000 Hz, according to IEC 60068-2-6
Shock resistance	50 g for 3 ms, 100 g for 2 ms, according to IEC 60068-2-27
Electromagnetic compatibility	according to EN 61326-2-3
Interference emission	Class B ^a
Interference immunity	Industrial requirement
Protection type for electrical connection	according to EN 60529
Attached cable	IP67
QUICKON ^b	IP67
Round plug M12 × 1 ^c	IP67
Bayonet connector ^c	IP67
Cable socket ^{c, d}	IP65

^a The product is suitable for industrial use as well as for households and small businesses.

^b Connecting cable diameter, minimum 3.5 mm, maximum 6 mm

^c The protection type is only achieved with a suitable mounted counter piece.

^d Connecting cable diameter, minimum 6 mm, maximum 8 mm

Delivery address: Mackenrodtstraße 14 36039 Fulda, Germany

Postal address: 36035 Fulda, Germany
Phone: +49 661 6003-0
Fax: +49 661 6003-607
Email: mail@jumo.net
Internet: www.jumo.net

JUMO Instrument Co. Ltd.

JUMO House Temple Bank, Riverway Harlow, Essex, CM20 2DY, UK Phone: +44 1279 63 55 33 Fax: +44 1279 62 50 29

Phone: +44 1279 63 55 33 Fax: +44 1279 62 50 29 Email: sales@jumo.co.uk Internet: www.jumo.co.uk **JUMO Process Control, Inc.** 6733 Myers Road

6733 Myers Road East Syracuse, NY 13057, USA

Phone: +1 315 437 5866
Fax: +1 315 437 5860
Email: info.us@jumo.net
Internet: www.jumousa.com



Page 5/10

Data Sheet 401002

Auxiliary power

Voltage supply U _B ^a	
4 to 20 mA, two-wire (output 405)	DC 8 to 30 V, rated voltage supply DC 24 V
DC 0.5 to 4.5 V, three-wire (output 412)	DC 3 to 5.25 V, rated voltage supply DC 5 V, ratiometric output 10 to 90 % of the voltage supply
DC 0 to 10 V, three-wire (output 415)	DC 11.5 to 30 V, rated voltage supply DC 24 V
DC 1 to 5 V, three-wire (output 418)	DC 8 to 30 V, rated voltage supply DC 24 V
DC 1 to 6 V, three-wire (output 420)	DC 8 to 30 V, rated voltage supply DC 24 V
Current consumption incl. load	
4 to 20 mA, two-wire (output 405)	≤ 25 mA
DC 0.5 to 4.5 V, three-wire (output 412)	≤ 3 mA
DC 0 to 10 V, three-wire (output 415)	≤ 3 mA
DC 1 to 5 V, three-wire (output 418)	≤ 3 mA
DC 1 to 6 V, three-wire (output 420)	≤ 3 mA
Reverse voltage protection	Yes
Electrical circuit	SELV
Requirements	The device must be equipped with an electrical circuit that meets the requirements of EN 61010-1 with regardto "Limited-energy circuits".

a Residual ripple: the voltage peaks must not exceed or fall below the specified voltage supply values!

Approvals/approval marks

Approval mark	Testing agency	Certificate/certification number	Inspection basis	Valid for
c UL us	Underwriters Laboratories	E201387	UL 61010-1 (3. Ed.), CAN/CSA-22.2 No. 61010-1 (3. Ed.)	Only in connection with extra code 061; observe order details

Delivery address: Mackenrodtstraße 14 36039 Fulda, Germany

36035 Fulda, Germany +49 661 6003-0 Postal address: Phone: +49 661 6003-607 Fax: Email: mail@jumo.net Internet: www.jumo.net

JUMO Instrument Co. Ltd.

JUMO House Temple Bank, Riverway

Harlow, Essex, CM20 2DY, UK Phone: +44 1279 63 55 33 Fax: +44 1279 62 50 29 Email: sales@jumo.co.uk Internet: www.jumo.co.uk

JUMO Process Control, Inc. 6733 Myers Road East Syracuse, NY 13057, USA

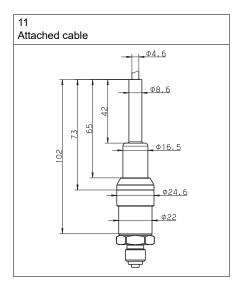
Phone: +1 315 437 5866 Fax: +1 315 437 5860 Email: info.us@jumo.net Internet: www.jumousa.com

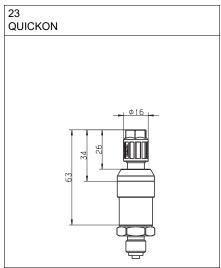


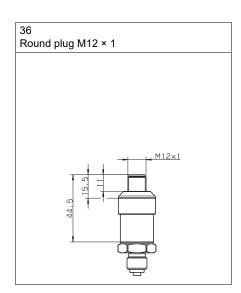
Data Sheet 401002

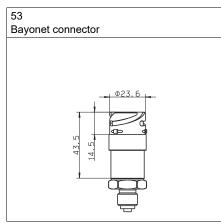
Dimensions

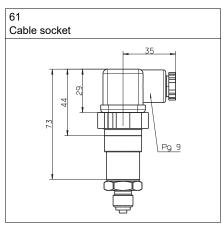
Electrical connection











Delivery address: Mackenrodtstraße 14

36039 Fulda, Germany Postal address: 36035 Fulda, Germany Phone: +49 661 6003-0 Fax: +49 661 6003-607 Email: mail@jumo.net Internet: www.jumo.net

JUMO Instrument Co. Ltd.

JUMO House Temple Bank, Riverway Harlow, Essex, CM20 2DY, UK Phone: +44 1279 63 55 33

Fax: +44 1279 62 50 29 Email: sales@jumo.co.uk Internet: www.jumo.co.uk

JUMO Process Control, Inc. 6733 Myers Road East Syracuse, NY 13057, USA

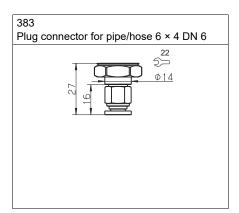
Phone: +1 315 437 5866 +1 315 437 5860 Email: info.us@jumo.net Internet: www.jumousa.com

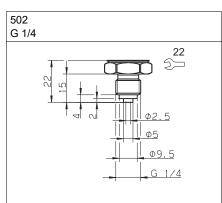


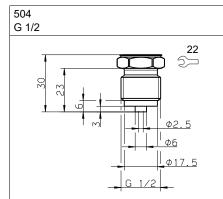
Data Sheet 401002

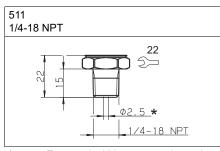
Page 7/10

Process connection

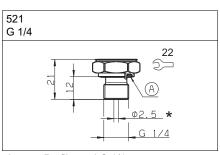






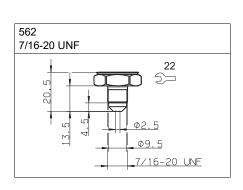


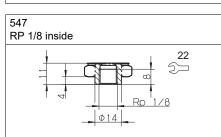
Extra code 630 pressure channel Ø8 mm



Α Profile seal G 1/4

Extra code 630 pressure channel





Delivery address: Mackenrodtstraße 14 36039 Fulda, Germany

Postal address: 36035 Fulda, Germany
Phone: +49 661 6003-0
Fax: +49 661 6003-607
Email: mail@jumo.net
Internet: www.jumo.net

JUMO Instrument Co. Ltd.

JUMO House Temple Bank, Riverway Harlow, Essex, CM20 2DY, UK Phone: +44 1279 63 55 33

Fax: +44 1279 62 50 29 Email: sales@jumo.co.uk Internet: www.jumo.co.uk JUMO Process Control, Inc.

6733 Myers Road

East Syracuse, NY 13057, USA Phone: +1 315 437 5866 Fax: +1 315 437 5860 Email: info.us@jumo.net Internet: www.jumousa.com



Data Sheet 401002

Page 8/10

Connection diagram

The connection diagram in the data sheet provides preliminary information about the connection options. For the electrical connection, only use the installation instructions or the operating manual. The knowledge and the correct technical compliance with the safety information and warnings contained in these documents are mandatory for mounting, electrical connection, and startup as well as for safety during operation.

Connection	Terminal assi	Terminal assignment (figure: connection to the pressure transmitter)									
			3	3 4 1	2 3 1						
		Attached cable	QUICKON	Round plug M12 × 1	Bayonet connector	Cable socket					
4 to 20 mA, two-wire (output 405)		Cable		IVI I Z ^ I	connector						
Voltage supply DC 8 to 30 V	WH	1	1	1	1						
	U _B /S+ 0 V/S-	BN	3	3	2	2					
DC 0.5 to 4.5 V ratiometric (output 412)	"	1	1			1					
Voltage supply DC 3 to 5.25 V	U _B	WH	1	1	1	1					
Ratiometric output 10 to 90 % of the voltage supply	0 V/S-	BN	2	2	2	2					
of the voltage supply	S+	GN	3	3	3	3					
DC 0 to 10 V, three-wire (output 415)											
Voltage supply DC 11.5 to 30 V	U _B	WH	1	1	1	1					
	0 V/S-	BN	2	2	2	2					
	S+	GN	3	3	3	3					
DC 1 to 5 V, three-wire (output 418) DC 1 to 6 V, three-wire (output 420)											
Voltage supply DC 8 to 30 V	U _B	WH	1	1	1	1					
	0 V/S-	BN	2	2	2	2					
	S+	GN	3	3	3	3					
Functional bonding conductor FB ^a	,,,	-	-	4	-	-					

The pressure transmitter has to be connected to the potential equalization system of the plant through the electrical connection or process connection.

Color coding: connecting cable round plug M12 × 1	1 BN	Brown
	2 WH	White
	3 BU	Blue
	4 BK	Black
The color coding is only valid for A-coded standard cables!		

Delivery address: Mackenrodtstraße 14 36039 Fulda, Germany

36035 Fulda, Germany +49 661 6003-0 Postal address: Phone: +49 661 6003-607 Fax: Email: mail@jumo.net Internet: www.jumo.net

JUMO Instrument Co. Ltd.

JUMO House Temple Bank, Riverway Harlow, Essex, CM20 2DY, UK Phone: +44 1279 63 55 33

+44 1279 62 50 29 Fax: Email: sales@jumo.co.uk Internet: www.jumo.co.uk

JUMO Process Control, Inc. 6733 Myers Road East Syracuse, NY 13057, USA

Phone: +1 315 437 5866 Fax: +1 315 437 5860 Email: info.us@jumo.net Internet: www.jumousa.com



Data Sheet 401002

Page 9/10

Order details

	(4)	Pagis time
404000/000	(1)	Basic type
401002/000		JUMO MIDAS C08 – OEM pressure transmitter – basic
401002/999	(2)	JUMO MIDAS C08 – OEM pressure transmitter – basic, special version
455	(2)	Input
455		0 to 1.6 bar relative pressure
456		0 to 2.5 bar relative pressure
457		0 to 4 bar relative pressure
458		0 to 6 bar relative pressure
459		0 to 10 bar relative pressure
460		0 to 16 bar relative pressure
461		0 to 25 bar relative pressure
462		0 to 40 bar relative pressure
463		0 to 60 bar relative pressure
479		-1 to +0.6 bar relative pressure
480		-1 to +1.5 bar relative pressure
481		-1 to +3 bar relative pressure
482		-1 to +5 bar relative pressure
483		-1 to +9 bar relative pressure
484		-1 to +15 bar relative pressure
485		-1 to +24 bar relative pressure
999		Special measuring range for relative pressure
	(3)	Output
405		4 to 20 mA, two-wire
412		0. 5 to 4.5 V, three-wire, ratiometric
415		0 to 10 V, three-wire
418		1 to 5 V, three-wire
420		1 to 6 V, three-wire
	(4)	Process connection
383		Push-in fitting for pipe/hose 6 × 4 DN 6
502		G 1/4 DIN EN 837
504		G 1/2 DIN EN 837
511		1/4-18 NPT DIN EN 837
521		G 1/4 DIN
547		Rp 1/8 inside
562		7/16-20 UNF
	(5)	Process connection material
20		CrNi (stainless steel)
	(6)	Material seal
600		EPDM
601		FKM ^a
602		CR
604		FFKM
609		NBR
999		Special material

Delivery address: Mackenrodtstraße 14 36039 Fulda, Germany

Postal address: 36035 Fulda, Germany
Phone: +49 661 6003-0
Fax: +49 661 6003-607
Email: mail@jumo.net
Internet: www.jumo.net

JUMO Instrument Co. Ltd.

JUMO House Temple Bank, Riverway Harlow, Essex, CM20 2DY, UK Phone: +44 1279 63 55 33

Fax: +44 1279 62 50 29 Email: sales@jumo.co.uk Internet: www.jumo.co.uk

JUMO Process Control, Inc.

6733 Myers Road

East Syracuse, NY 13057, USA Phone: +1 315 437 5866 Fax: +1 315 437 5860 Email: info.us@jumo.net Internet: www.jumousa.com



Data Sheet 401002

age 10/10

(7)	Electrical connection
11	Attached cable ^b
23	Quickon
36	Round plug M12 × 1
53	Bayonet connector DIN 72585
61	Cable socket DIN EN 175301-803, Form A
(8)	Extra codes
000	None
061	UL approval ^c
591	Choke in the pressure channel
624	Oil and grease free
630	Enlarged pressure channel ^d
876	Test report

^a Standard

d An enlarged pressure channel of diameter Ø 8 mm is only available with process connection 1/4-18 NPT (process connection 511), G 1/4 (process connection 521) and the seal FKM (seal material 601).

	(1)		(2)		(3)		(4)		(5)		(6)	_	(7)		(8)	
Order code		-		-		-		-		-		-		/		,a
Order example	401002/000	-	460	-	412	-	504	-	20	-	600	-	36	/	591	-

^a List extra codes in sequence, separated by commas.

Minimum order volume for manufacturing devices: 5 pieces
Minimum order volume for warehouse devices: 1 piece

Accessories

Item	Description	Part no.
Cable box, straight	The PVC connecting cable is 2 m in length and has a 4-pin, straight M12 × 1 connector with gold-plated contacts on the device side.	00404585
Cable box, angled	The PVC connecting cable is 2 m in length and has a 4-pin, angled M12 × 1 connector with gold-plated contacts on the device side.	00409334

^b The standard cable length is 2 m. Further lengths are available upon request.

^c The UL approval stipulates use of the pressure transmitter indoors. In addition, process connection 383 as well as seals 609 and 999 are not possible. Special measuring ranges (input) are not allowed to exceed the 60 bar limit.