Product data sheet

Power

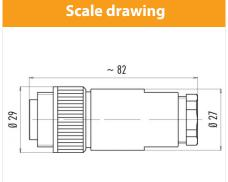


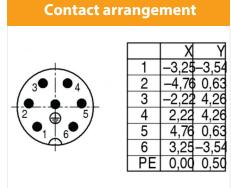
Product description Contacts: 6+PE, cable plug connector with pinch ring, PG 16 with VDE, ETS, UL approval, solder

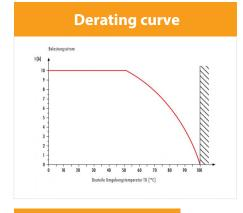
Area RD24 Power Series 692/693

Order number 99 4225 160 07

Illustration







You can find the component part drawing and assembly instructions on the next page.

Technical data

General values

Connector design Connector locking system Termination Wire gauge (mm) Wire gauge (AWG) Cable outlet Upper limit temperature Lower limit temperature Kabelstecker schraub löten max. 0,75 mm² max. 20 12,0 - 14,0 mm 100 °C -40 °C

Cable data

Approval 1 Approval 2 Approval 3

UL ESTI+ VDE

Electrical values

Rated voltage 250 V Rated impulse voltage 4000 V Pollution degree Overvoltage category Ш Insulating material group Ш 10 A (8 A UL) Rated current (40 °C) Volume resistivity $\leq 5 \text{ m}\Omega$ EMC compliance nicht schirmbar Degree of protection Mechanical operation > 500 Steckzyklen

Material

Contact material CuZn (brass)
Contact plating Ag (Silber)
Contact body material PBT (UL 94 V-0)

Product data sheet

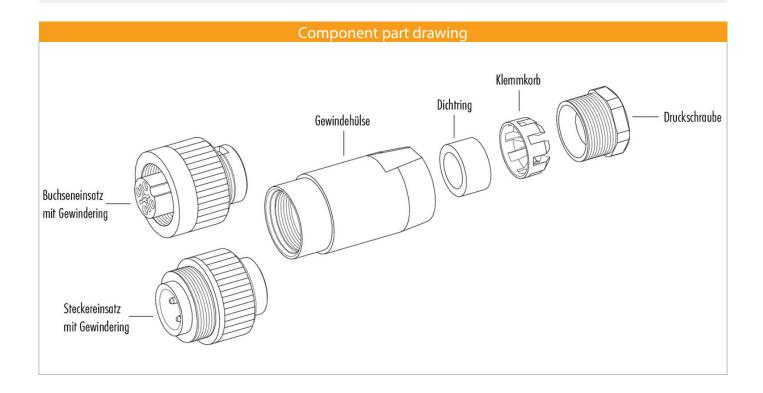
Power

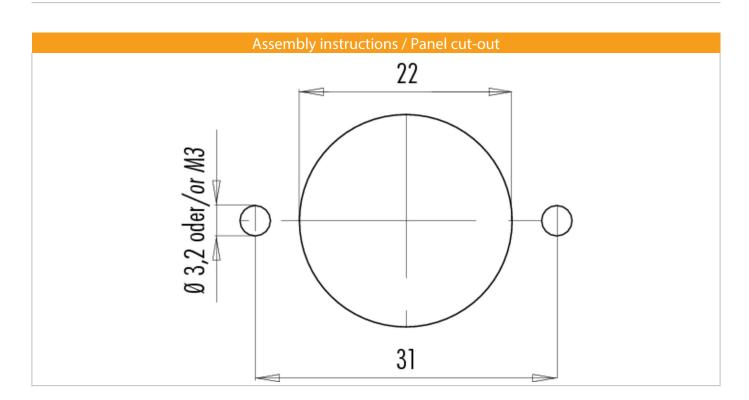


Product description Contacts: 6+PE, cable plug connector with pinch ring, PG 16 with VDE, ETS, UL approval, solder

Area RD24 Power Series 692/693

Order number 99 4225 160 07







Product data sheet

Power



Product description Contacts: 6+PE, cable plug connector with pinch ring, PG 16 with VDE, ETS, UL approval, solder

Area RD24 Power Series 692/693

Order number 99 4225 160 07

Sicherheitshinweise

The connector must not be connected or separated under load. Non-observance and incorrect use can result in personal injury.

The connectors are designed for use in plant, control system and electrical equipment. The end user is responsible for checking whether the connectors are suitable for use in other applications.

To prevent the connector being opened unintentionally when used in electrical circuits containing hazardous life parts, the thread between the housing and the connector head must be secured using a suitable cyanoacrylate adhesive. This does not apply to connectors used in SELV and PELV circuits according to IEC 61140 (EN 61140, VDE 0140-1).

Connectors used in electrical circuits containing hazardous life parts must only be assembled and used by or under the supervision of persons with the requisite electrotechnical training, taking the applicable regulations and standards into account.

Connectors with degree of protection IP 67 and IP 68 are not suitable for use under water. When used outdoors, the connectors must be separately protected against corrosion. For further information about IP degrees of protection refer to 'Technical support' in the Download Centre.

To lock the cable connector to the equipment connector, the threaded ring is tightened until it is 'finger-tight' (approx. 50 cNm).