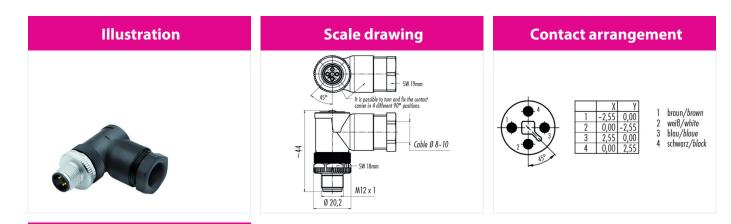
Product data sheet Automation technology - data transmission and power supply

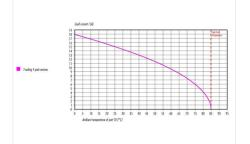


Contacts: 4, male angled connector, POWER, T-Coding, cable outlet 8-10mm

Area Order number M12-T, M12-L Series 813, T-coding 99 0629 58 04



Derating curve



You can find the assembly instructions on the next page.

Technical data

General values

Connector design Connector locking system Termination Wire gauge (mm) Wire gauge (AWG) Cable outlet Upper limit temperature Lower limit temperature Customs tariff number

Cable data

Approval 1 Approval 2 male angled connector bolted screw clamp 1.50 mm² 16 8,0 - 10,0 mm 85 °C -40 °C 85369010

UL VDF

Electrical values

Rated current (40 °C) Rated voltage Rated impulse voltage Pollution degree Overvoltage category Insulating material group Volume resistivity EMC compliance Degree of protection Mechanical operation

Material

Contact material Contact plating Contact body material Housing material 12 A 63 V 1500 V 3 III II $\leq 5 m\Omega$ not shielded IP67 > 100 Mating cycles

binder

CuZn (brass) Au (gold) PA PA



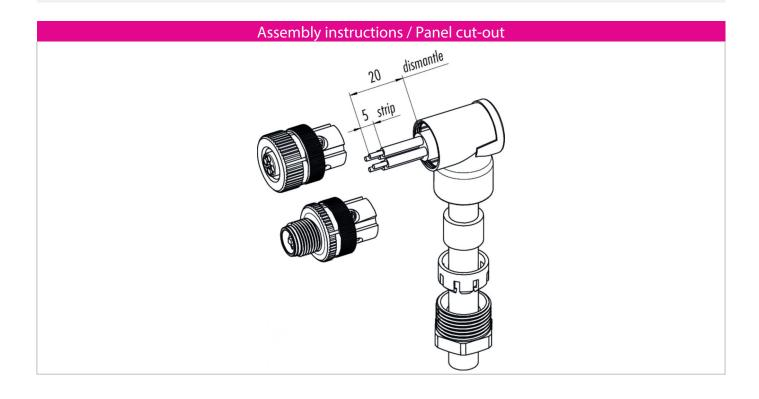
Product data sheet Automation technology - data transmission and power supply



Product description

Contacts: 4, male angled connector, POWER, T-Coding, cable outlet 8-10mm

Area Order number M12-T, M12-L Series 813, T-coding 99 0629 58 04





Product data sheet Automation technology - data transmission and power supply



Product description

Contacts: 4, male angled connector, POWER, T-Coding, cable outlet 8-10mm

Area Order number M12-T, M12-L Series 813, T-coding 99 0629 58 04

Security notices

The connectors are designed for use in plant, control system and electrical equipment. The end user is responsible for checking whether the connectors are suitable for use in other applications.

Connectors with degree of protection IP 67 and IP 68 are not suitable for use under water. When used outdoors, the connectors must be separately protected against corrosion. For further information about IP degrees of protection refer to 'Technical support' in the Download Centre.

To lock the cable connector to the equipment connector, the threaded ring is tightened until it is 'finger-tight' (approx. 50 cNm).

