

Features

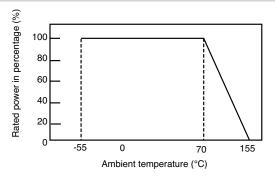
- Thick film
- High working voltage
- Wide resistance range
- RoHS compliant*
- UL/IEC 60950 & 60065 compatible
- **W**[®] UL 1676 recognized
- AEC-Q200 compliant

CHV-A Series – Thick Film High Voltage Chip Resistors

Electrical Characteristics

Specification		Model				
		CHV- 0603A	CHV- 0805A	CHV- 1206A	CHV- 2010A	CHV- 2512A
Power Rating @ 70 °C		0.1 W	0.125 W	0.25 W	0.5 W	1.0 W
Operating Temperature Range		-55 °C to +155 °C				
Maximum Working Voltage		200 V	400 V	800 V	2000 V	3000 V
Maximum Overload Voltage		400 V	800 V	1600 V	3000 V	4000 V
Resistance Range	1 % E-96 + E-24	100 kΩ ~ 10 MΩ				
	5 % E-24	100 kΩ ~ 22 MΩ 100 kΩ ~ 100 MΩ		ΩN		
Temperature Coefficient	1 %	±100 PPM/°C				
	5 %	±200 PPM/°C				

Derating Curve



Additional Information

Applications

Higher voltage applications

Consumer electronics

Click these links for more information:



Agency Recognition

Description UL1676 | File Number: E466353

How to Order

CHV 2512 A - F X - 1000 E LF						
Model (CHV = Thick Film High Voltage Chip Resistor						
Size • 0603 • 2010 • 0805 • 2512 • 1206						
Feature A = AEC-Q200 compliant						
Resistance Tolerance $F = \pm 1 \%$ (Use with "X" TCR Code) $J = \pm 5 \%$ (Use with "W" TCR Code)						
TCR X = ±100 PPM/°C W = ±200 PPM/°C						
Resistance Value						
<u>5 % Tolerance:</u> First two digits are significant, third digit represents the number of zeroes to follow						
Packaging E = Paper tape: • 5,000 pcs. on 7 [°] plastic reel (CHV0603A, CHV0805A, CHV1206A) • 4,000 pcs. on 7 [°] plastic reel (CHV2010A, CHV2512A)						
Termination LF = Tin-plated (RoHS compliant)						

WARNING Cancer and Reproductive Harm - <u>www.P65Warnings.ca.gov</u>

*RoHS Directive 2015/863, Mar 31, 2015 and Annex.

Specifications are subject to change without notice.

Users should verify actual device performance in their specific applications.

The products described herein and this document are subject to specific legal disclaimers as set forth on the last page of this document, and at www.bourns.com/docs/legal/disclaimer.pdf.

CHV-A Series – Thick Film High Voltage Chip Resistors

BOURNS

Environmental Characteristics

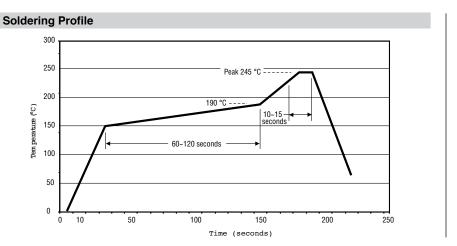
Test	Specification	Test Method (AEC-Q200, IEC 60115)
High Temperature Exposure (Storage)	J: Δ R ≤ ± (3 % + 0.1 Ω) F: Δ R ≤ ± (1 % + 0.05 Ω)	AEC-Q200 TABLE 7.3 1000 hrs. @ T=125 °C. Unpowered. Measurement at 24 ±2 hours after test conclusion.
Temperature Cycling*	$\Delta R \le \pm (1 \% + 0.1 \Omega)$ No mechanical damage	AEC-Q200 TABLE 7.4 1000 Cycles (-55 °C to +125 °C). Measurement at 24 ±2 hours after test conclusion.
Moisture Resistance	$\Delta R \leq \pm (1 \ \% {+} 0.1 \ \Omega)$	AEC-Q200 TABLE 7.6 Test 65 °C / 80~100 % RH / 10 cycles. Measurement at 24 ±2 hours after test conclusion. (t=24 hrs/cycle)
Biased Humidity	J: Δ R ≤ ± (5 % + 0.1 Ω) F: Δ R ≤ ± (3 % + 0.05 Ω) VCR within the spec.	AEC-Q200 TABLE 7.7 1000 hours 85 °C / 85 % RH. 10% of operating power. Measurement at 24 ±2 hours after test conclusion.
Operational Life	$\begin{array}{l} J: \Delta \ R \leq \pm \ (5 \ \% + 0.1 \ \Omega) \\ F: \Delta \ R \leq \pm \ (3 \ \% + 0.0.5 \ \Omega) \\ VCR \ \text{within the spec.} \end{array}$	AEC-Q200 TABLE 7.8 Test 1000 hrs. @ Ta=125 °C at specified rated power. Measurement at 24 ±2 hours after test conclusion.
Mechanical Shock	Within product specification tolerance and no visible damage.	AEC-Q200 TABLE 7.13 Test Peak value: 100 g's, Wave: Hail-sine, Duration: 6 ms, Velocity:12.3 ft/sec.
Vibration	No mechanical damage.	AEC-Q200 TABLE 7.14 5 g's for 20 min., 12 cycles each of 3 orientations. Test from 10-2000 Hz.
Resistance to Solder Heat*	$\Delta R \le \pm (1 \% + 0.1 \Omega)$ No mechanical damage.	AEC-Q200 TABLE 7.15 Solder dipping @ 270 °C ±5 °C for 10 sec. ±1 sec.
Thermal Shock	$\begin{array}{l} J: \ \Delta \ R \leq \pm \ (1 \ \% + 0.1 \ \Omega) \\ F: \ \Delta \ R \leq \pm \ (0.5 \ \% + 0.05 \ \Omega) \\ No \ mechanical \ damage. \end{array}$	AEC-Q200 TABLE 7.16 -55 to 155 °C/ dwell time 15 min max. Transfer time 20 sec. / 300 cycles.
ESD	$\Delta R \le \pm (1 \% + 0.1 \Omega)$ No mechanical damage.	AEC-Q200-002 Test contact min. 1 kV
Solderability*	Over 95 % of termination must be covered with solder.	AEC-Q200 TABLE 7.18 a) Baking 155 °C 4 hours, dipping 235 °C 5 sec. b) Steam 1 hour, dipping 215 °C 5 sec. c) Steam 1 hour, dipping 260 °C 7 sec.
Flammability	Refer to UL-94.	AEC-Q200 TABLE 7.20 UL-94 V-0 or V-1 are acceptable
Board Flex*	$\begin{array}{l} J: \ \Delta \ R \leq \pm \ (1 \ \% + 0.1 \ \Omega) \\ F: \ \Delta \ R \leq \pm \ (0.5 \ \% + 0.05 \ \Omega) \\ No \ mechanical \ damage. \end{array}$	AEC-Q200 TABLE 7.21 Bending 2 mm (CHV2512A, 2010A, 1210A, 1206A) 3 mm (CHV0805A, 0603A)
Terminal Strength	No mechanical damage.	AEC-Q200 TABLE 7.22 Force 1 Kg for 60 seconds.

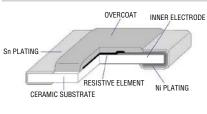
Specifications are subject to change without notice. Users should verify actual device performance in their specific applications. The products described herein and this document are subject to specific legal disclaimers as set forth on the last page of this document, and at <u>www.bourns.com/docs/legal/disclaimer.pdf</u>.

CHV-A Series – Thick Film High Voltage Chip Resistors

BOURNS

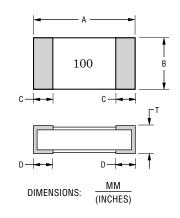
Construction





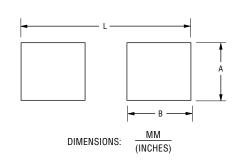
Product Dimensions

Dim.	Model				
	CHV0603A	CHV0805A	CHV1206A	CHV2010A	CHV2512A
Α	1.60 ± 0.10	2.00 ± 0.10	3.10 ± 0.10	5.00 ± 0.20	6.40 ± 0.20
	(0.063 ± 0.004)	(0.079 ± 0.004)	$\overline{(0.122 \pm 0.004)}$	$\overline{(0.197 \pm 0.008)}$	(0.252 ± 0.008)
в	0.80 ± 0.10	1.25 ± 0.10	1.60 ± 0.10	2.50 ± 0.20	3.20 ± 0.20
	(0.031 ± 0.004)	(0.049 ± 0.004)	$\overline{(0.063 \pm 0.004)}$	$\overline{(0.098 \pm 0.008)}$	(0.126 ± 0.008)
С	0.30 ± 0.20	0.40 ± 0.20	0.50 ± 0.20	0.65 ± 0.25	0.65 ± 0.25
	(0.012 ± 0.008)	(0.016 ± 0.008)	$\overline{(0.020 \pm 0.008)}$	$\overline{(0.026 \pm 0.010)}$	(0.026 ± 0.010)
D	0.30 ± 0.20	0.40 ± 0.20	0.50 ± 0.20	0.60 ± 0.25	0.90 ± 0.25
	(0.012 ± 0.008)	(0.016 ± 0.008)	$\overline{(0.020 \pm 0.008)}$	$\overline{(0.024 \pm 0.010)}$	$\overline{(0.035 \pm 0.010)}$
Т	0.45 ± 0.10	0.50 ± 0.10	0.55 ± 0.10	0.60 ± 0.10	0.60 ± 0.15
	$\overline{(0.018 \pm 0.004)}$	$\overline{(0.020 \pm 0.004)}$	$\overline{(0.022 \pm 0.004)}$	$\overline{(0.024 \pm 0.004)}$	$\overline{(0.024 \pm 0.006)}$



Recommended Land Pattern

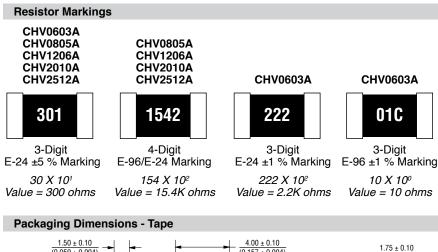
Dim.	Model					
	CHV0603A	CHV0805A	CHV1206A	CHV2010A	CHV2512A	
А	<u>0.90</u>	<u>1.30</u>	<u>1.80</u>	<u>3.00</u>	<u>3.70</u>	
	(0.035)	(0.051)	(0.071)	(0.118)	(0.146)	
В	<u>1.00</u>	<u>1.15</u>	<u>1.30</u>	<u>1.50</u>	<u>1.60</u>	
	(0.039)	(0.045)	(0.051)	(0.059)	(0.063)	
L	<u>3.00</u>	<u>3.50</u>	<u>4.70</u>	<u>6.80</u>	7.60	
	(0.118)	(0.138)	(0.185)	(0.268)	(0.299)	



Specifications are subject to change without notice.

Users should verify actual device performance in their specific applications. The products described herein and this document are subject to specific legal disclaimers as set forth on the last page of this document, and at <u>www.bourns.com/docs/legal/disclaimer.pdf</u>.

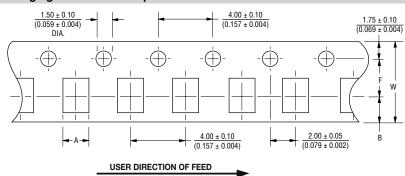
CHV-A Series – Thick Film High Voltage Chip Resistors

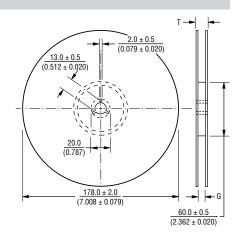


BOURNS

Marking Explanation

- The chip color is red to identify high voltage product.
- 1 % Tolerance: 4 digits, first three digits are significant, fourth digit represents the number of zeros to follow.
- 5 % Tolerance: 3 digits, first two digits are significant, third digit represents the number of zeros to follow.





DIMENSIONS: MM (INCHES)

BOURNS®

Asia-Pacific: Tel: +886-2 2562-4117 Email: asiacus@bourns.com EMEA: Tel: +36 88 885 877 Email: eurocus@bourns.com The Americas: Tel: +1-951 781-5500 Email: americus@bourns.com www.bourns.com

Dim.	Model					
	CHV0603A	CHV0805A	CHV1206A	CHV2010A	CHV2512A	
•	1.10 ± 0.20	1.60 ± 0.20	2.00 ± 0.20	2.80 ± 0.20	3.50 ± 0.20	
A	(0.043 ± 0.008)	(0.063 ± 0.008)	(0.079 ± 0.008)	(0.110 ± 0.008)	(0.138 ± 0.008)	
В	1.90 ± 0.30	2.40 ± 0.30	3.57 ± 0.30	5.50 ± 0.30	6.70 ± 0.30	
D	(0.075 ± 0.012)	(0.094 ± 0.012)	(0.141 ± 0.012)	(0.217 ± 0.012)	(0.264 ± 0.012)	
w	8.00 ± 0.05	8.00 ± 0.05	8.00 ± 0.05	12.00 ± 0.05	12.00 ± 0.05	
vv	(0.315 ± 0.002)	(0.315 ± 0.002)	(0.315 ± 0.002)	(0.472 ± 0.002)	(0.472 ± 0.002)	
F	3.50 ± 0.05	3.50 ± 0.05	3.50 ± 0.05	5.50 ± 0.05	5.50 ± 0.05	
	(0.138 ± 0.002)	(0.138 ± 0.002)	(0.138 ± 0.002)	(0.217 ± 0.002)	(0.217 ± 0.002)	
G	10.0 ± 1.5	10.0 ± 1.5	10.0 ± 1.5	13.8 ± 1.5	13.8 ± 1.5	
	(0.394 ± 0.059)	(0.394 ± 0.059)	(0.394 ± 0.059)	(0.543 ± 0.059)	(0.543 ± 0.059)	
т	14.9	14.9	14.9	16.7	16.7	
	(0.587)	(0.587)	(0.587)	(0.657)	(0.657)	

06/21

Specifications are subject to change without notice.

Users should verify actual device performance in their specific applications.

The products described herein and this document are subject to specific legal disclaimers as set forth on the last page of this document, and at www.bourns.com/docs/legal/disclaimer.pdf.

Legal Disclaimer Notice

This legal disclaimer applies to purchasers and users of Bourns[®] products manufactured by or on behalf of Bourns, Inc. and its affiliates (collectively, "Bourns").

Unless otherwise expressly indicated in writing, Bourns[®] products and data sheets relating thereto are subject to change without notice. Users should check for and obtain the latest relevant information and verify that such information is current and complete before placing orders for Bourns[®] products.

The characteristics and parameters of a Bourns[®] product set forth in its data sheet are based on laboratory conditions, and statements regarding the suitability of products for certain types of applications are based on Bourns' knowledge of typical requirements in generic applications. The characteristics and parameters of a Bourns[®] product in a user application may vary from the data sheet characteristics and parameters due to (i) the combination of the Bourns[®] product with other components in the user's application, or (ii) the environment of the user application itself. The characteristics and parameters of a Bourns[®] product with other components of a Bourns[®] product also can and do vary in different applications and actual performance may vary over time. Users should always verify the actual performance of the Bourns[®] product in their specific devices and applications, and make their own independent judgments regarding the amount of additional test margin to design into their device or application to compensate for differences between laboratory and real world conditions.

Unless Bourns has explicitly designated an individual Bourns[®] product as meeting the requirements of a particular industry standard (e.g., ISO/TS 16949) or a particular qualification (e.g., UL listed or recognized), Bourns is not responsible for any failure of an individual Bourns[®] product to meet the requirements of such industry standard or particular qualification. Users of Bourns[®] products are responsible for ensuring compliance with safety-related requirements and standards applicable to their devices or applications.

Bourns[®] products are not recommended, authorized or intended for use in nuclear, lifesaving, life-critical or life-sustaining applications, nor in any other applications where failure or malfunction may result in personal injury, death, or severe property or environmental damage. Unless expressly and specifically approved in writing by two authorized Bourns representatives on a case-by-case basis, use of any Bourns[®] products in such unauthorized applications might not be safe and thus is at the user's sole risk. Life-critical applications include devices identified by the U.S. Food and Drug Administration as Class III devices and generally equivalent classifications outside of the United States.

Bourns expressly identifies those Bourns[®] standard products that are suitable for use in automotive applications on such products' data sheets in the section entitled "Applications." Unless expressly and specifically approved in writing by two authorized Bourns representatives on a case-by-case basis, use of any other Bourns[®] standard products in an automotive application might not be safe and thus is not recommended, authorized or intended and is at the user's sole risk. If Bourns expressly identifies a sub-category of automotive application in the data sheet for its standard products (such as infotainment or lighting), such identification means that Bourns has reviewed its standard product and has determined that if such Bourns[®] standard product is considered for potential use in automotive applications, it should only be used in such sub-category of automotive applications. Any reference to Bourns[®] standard product in the data sheet as compliant with the AEC-Q standard or "automotive grade" does not by itself mean that Bourns has approved such product for use in an automotive application.

Bourns[®] standard products are not tested to comply with United States Federal Aviation Administration standards generally or any other generally equivalent governmental organization standard applicable to products designed or manufactured for use in aircraft or space applications. Bourns expressly identifies Bourns[®] standard products that are suitable for use in aircraft or space applications on such products' data sheets in the section entitled "Applications." Unless expressly and specifically approved in writing by two authorized Bourns representatives on a case-by-case basis, use of any other Bourns[®] standard product in an aircraft or space application might not be safe and thus is not recommended, authorized or intended and is at the user's sole risk.

The use and level of testing applicable to Bourns[®] custom products shall be negotiated on a case-by-case basis by Bourns and the user for which such Bourns[®] custom products are specially designed. Absent a written agreement between Bourns and the user regarding the use and level of such testing, the above provisions applicable to Bourns[®] standard products shall also apply to such Bourns[®] custom products.

Users shall not sell, transfer, export or re-export any Bourns[®] products or technology for use in activities which involve the design, development, production, use or stockpiling of nuclear, chemical or biological weapons or missiles, nor shall they use Bourns[®] products or technology in any facility which engages in activities relating to such devices. The foregoing restrictions apply to all uses and applications that violate national or international prohibitions, including embargos or international regulations. Further, Bourns[®] products and Bourns technology and technical data may not under any circumstance be exported or re-exported to countries subject to international sanctions or embargoes. Bourns[®] products may not, without prior authorization from Bourns and/or the U.S. Government, be resold, transferred, or re-exported to any party not eligible to receive U.S. commodities, software, and technical data.

To the maximum extent permitted by applicable law, Bourns disclaims (i) any and all liability for special, punitive, consequential, incidental or indirect damages or lost revenues or lost profits, and (ii) any and all implied warranties, including implied warranties of fitness for particular purpose, non-infringement and merchantability.

For your convenience, copies of this Legal Disclaimer Notice with German, Spanish, Japanese, Traditional Chinese and Simplified Chinese bilingual versions are available at:

Web Page: <u>http://www.bourns.com/legal/disclaimers-terms-and-policies</u> PDF: <u>http://www.bourns.com/docs/Legal/disclaimer.pdf</u>