

# **EE576 Series**

# Miniature Air Velocity Transmitter for Measurement of Lowest Velocity

The EE576 is a compact air velocity transmitter designed for measurement of lowest velocity. Equipped with a newly developed sensor head and utilizing the proven E+E hot-film element, already tested a million times in the automotive industry, these transmitters are less sensitive to dust and dirt than conventional hot-wire elements. This is reflected in the excellent reproducibility and proven long-term stability of the measuring results.

The factory calibration with a special wind tunnel for lowest velocity ensures optimal precision and maximum sensitivity.

The EE576 can be mounted fast and easily.

The alignment strip along the probe's tube and the matching mounting flange determine the orientation of the sensor probe. The mounting flange allows for an infinitely variation of the depth of the sensor probe.

The electronics integrated in the probe tube provide a linear analogue signal of 0-5V or 0-10V for the velocity range 0...1m/s (0...200ft/min) or 0...2m/s (0...400ft/min).



### **Typical Applications**

laminar flow control filter monitoring exhaust systems glove boxes excellent price/performance ratio compact housing easy and fast mounting

**Features** 

### Technical Data

Measuring values							
Working range <sup>1)</sup>	01m/s (0200ft/min)						
	02m/s(0400ft/min)						
Output signal <sup>1)</sup>	0-5V (max. 1mA)						
01m/s / 02m/s	0-10V (max. 1mA)						
Accuracy <sup>2)</sup> at 20°C / 68°F / 45%RH and 1013hPa	0.21m/s (40200ft/min):	0.22m/s (40400ft/min):					
<u> </u>	±(0.05m/s +2% of m.v.)	±(0.08m/s +4% of m.v.)					
Response time at 1m/s (200ft/min) t <sub>90</sub>	typ. 4 sec.						
General							
Supply voltage <sup>1)</sup>	10 - 19V DC or 19 - 29V DC						
Current consumption	max. 70mA at 2m/s (400ft/min)						
Working range	humidity:	1095% RH (non-condensing)					
	working temperature:	060°C (32140°F)					
	storage temperature:	-3060°C (-22140°F)					
Connection	0.5m cable, PVC 3x0.25mm² with cable end sleeves						
Electromagnetic compatibility	EN61326-1	$C \in$					
	EN61326-2-3						
Housing / Protection class	Housing / Protection class polycarbonate / IP20 (sensor); IP40 (housing)						

<sup>1)</sup> refer to ordering guide

120 v1.3 / Modification rights reserved EE576

<sup>2)</sup> The accuracy statement includes the uncertainty of the factory calibration with an enhancement factor k=2 (2-times standard deviation).

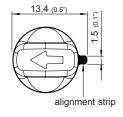
The accuracy was calculated in accordance with EA-4/02 and with regard to GUM (Guide to the Expression of Uncertainty in Measurement).

### **Dimensions (mm)**.

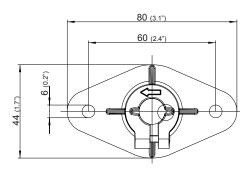
### Probe:

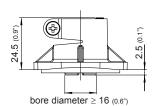
# 150 (6°) 120 (4.7°) Cable length: 0.5m (19.7°)

### Front view sensor head:



### Flange (included in the scope of supply):





# **Cable Assignment**

 $\begin{array}{ccc} \text{white} & \rightarrow & \text{V+} \\ \text{brown} & \rightarrow & \text{GND} \end{array}$ 

green  $\rightarrow$  output signal

## **Ordering Guide**

MODEL		OUTPUT		WORKING RANGE		SUPPLY		CABL	CABLE LENGTH	
air velocity	( <b>V</b> ) 0	) - 5V	(2)	01m/s (0200ft/min)	(A)	10 - 19V DC	(1)	0,5m	(no code)	
	0	) - 10V <sup>1)</sup>	(3)	02m/s (0400ft/min)	(B)	19 - 29V DC	(2)	2m	(K200)	
EE576-										

<sup>1)</sup> with supply 19-29V DC only

# Order Example

### EE576-V2B1K200

Model: air velocity
Output: 0 - 5V
Working range: 0...2m/s
Supply: 10 - 19V DC

Cable length: 2m

EE576 v1.3 / Modification rights reserved 121