

# **PRODUCT DATASHEET**DL ALU DN 150 14 W 4000 K IP44 WT

**DOWNLIGHT ALU | Downlight luminaires with aluminum housing** 



#### **AREAS OF APPLICATION**

- Direct replacement for luminaires with fluorescent lamps
- General illumination
- Public areas
- Stairways
- Corridors
- Foyers
- Shops

#### **PRODUCT BENEFITS**

- High luminous efficacy
- Energy savings up to 60 % (compared to luminaires that use CFL lamps)
- Very homogenous light
- Functional design
- Easy installation with fast connection
- External driver for extended flexibility (compatible with selected DALI drivers)
- 5 years guarantee

#### **PRODUCT FEATURES**

- Diameter of required ceiling cut-out: 150 mm or 200 mm (depending on version)
- Type of protection: IP44



# **TECHNICAL DATA**

#### Electrical data

Nominal wattage	14.00 W
Operating mode	External LED driver
Nominal voltage	220240 V
Power factor λ	>0.90
Mains frequency	50/60 Hz

# Luminaire control gear data

Ouput current	2742 mA
ECG - Output ripple current	<45 %
ECG - Length	83 mm
ECG - Width	39 mm
Max. no. of lum. on circuit break. B16 A	128
Max. no. of lum. on circuit break. C10 A	80
Max. no. of lum. on circuit break. C16 A	128

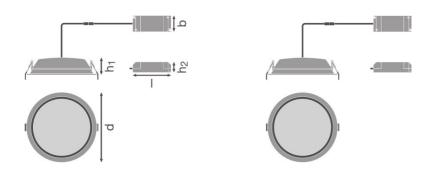
#### Photometrical data

Color temperature	4000 К
Luminous flux	1260 lm
Luminous efficacy	90 lm/W
Standard deviation of color matching	≤6 sdcm
Light color (designation)	Cool White
Color rendering index Ra	>80

# Light technical data

Beam angle	100.00 °

# Dimensions & weight



Diameter	160.0 mm
Height	52.0 mm
Product weight	360.00 g
Mounting diameter	150.0 mm

# Colors & materials

Body material	Aluminum	
Housing color	White	
Product color	White	
Cover material	Polymethylmethacrylate (PMMA)	

# Temperatures & operating conditions

Ambient temperature range	-2045 °C

# Lifespan

Lifespan L70 at 25 °C	50000 h
Lifespan L80 at 25 °C	45000 h
Lifespan L90 at 25 °C	30000 h
Number of switching cycles	100000

# Additional product data

Mounting type	Recessed
Mounting location	Ceiling

# Capabilities

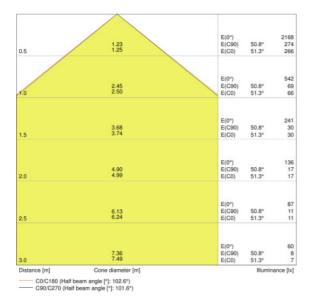
Dimmable	No
Type of connection	Screwless terminal, 2-Pole
LED module replaceable	Not replaceable

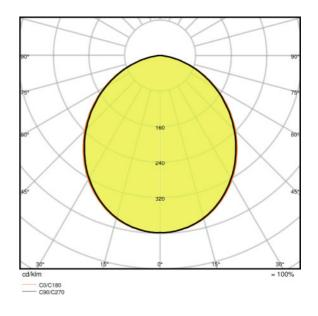
#### Certificates & standards

Protection class IK (shock resistance)	IK02	
Glow Wire Test according to IEC 695-2-1	650 °C	
Photobio. safety group acc. to EN62471	RG 0	
Protection class	II	
Type of protection	IP44	
Standards	CE/CB/ENEC/TÜV SÜD/RoHS	

March 10, 2019, 03:23:00 **DL ALU DN** 150 14 W 4000 K IP44 WT

#### **Light Distribution**





LDC typ cone LDC typ polar

#### **LOGISTICAL DATA**

Product code	Packaging unit (Pieces/Unit)	Dimensions (length x width x height)	Gross weight	Volume
4058075091450	Folding carton box 1	175 mm x 175 mm x 85 mm	480.00 g	2.60 dm <sup>3</sup>
4058075091467	Shipping carton box 8	365 mm x 365 mm x 185 mm	4092.00 g	24.65 dm <sup>3</sup>

The mentioned product code describes the smallest quantity unit which can be ordered. One shipping unit can contain one or more single products. When placing an order, for the quantity please enter single or multiples of a shipping unit.

# **REFERENCES / LINKS**

For Guarantee see

www.ledvance.com/guarantee

#### **DISCLAIMER**

Subject to change without notice. Errors and omission excepted. Always make sure to use the most recent release.