


Short Stroke Transducer Potentiometric

TR/TRS
Spring-loaded







Special Features

- Extremely compact design 18 x 18 mm
- With internal return spring
- Long life up to 100 million movements
- Outstanding linearity up to ±0.05 %
- Repeatability to ±0.002 mm
- Actuating shaft with double-sided support
- Compatible to standard probe tips
- Insensitive to shock and vibration
- Optionally cable or plug connection
- Series T/TS with positive coupling, series TE1 with integrated signal processing for normalized outputs (current or voltage) or inductive series LS1 in same design see separate data sheets

Applications

- Measuring/control technology
- Manufacturing Engineering (woodwork machines, riveting machines, packaging machines, welding machines)
- Assembly/test devices
- Medical appliances
- Building automation

Compact spring-loaded transducer with proven conductive-plastic technology.

Characteristic for the robust design is the double-sided support of the actuating rod. This bearing allows high lateral forces on the tip of the rod which may occur during scanning of cams or wedge plates.

Signal conditioners or high impedance voltage inputs are used for electrical connection of these potentiometers.

Description	
Material	Housing: aluminium AlMgSi, anodized
	Actuating rod: stainless steel AISI 303, 1.4305, with anti-twist safeguard, internal thread M2.5x6
Mounting	Adjustable clamps 2x Z-45 and 4x cylinder screws M4x10 DIN EN ISO 1207 (included in delivery)
Fastening torque of mounting	max. 140 Ncm
Bearing	Double-sided DU glide bearings
Probe tip	Stainless steel with external thread M2.5 and pressed-in hardened metal ball (included in delivery)
Resistance element	Conductive plastic
Wiper	Precious metal multi-finger wiper, elastomer damped
Flectrical connection	Cable 3v 0.14 mm² (AWG 26) PVC shielded L = 2 m / Connector M8v1 3-pin / Connector M16v0 75 (IEC 130-0) 5-pin

Mechanical Data TR/TRS-0010... TR/TRS-0025... TR/TRS-0050... TR/TRS-0075... TR/TRS-0100... Type Dimensions See dimension drawing 134.4 mm Length of housing (dimension A +1 mm) 48 mm 63 mm 94.4 mm 166 mm Mechanical travel (dim. B ±1.5 mm) 15 mm 30 mm 55 mm 80 mm 105 mm Flange nut SW-10 (dimension C) 12 mm 7 mm 12 mm 12 mm 12 mm Excess length of push rod in end position 6 mm 32 mm 32 mm 32 mm 32 mm (dimension D) 80/- g Weight (cable/connector version) 120/74 g 150/100 g 180/128 g 200/150 g Weight actuating rod with wiper 18 g 25 g 48 g 57 g 36 g ≤ 3.5 / 5 N ≤ 2.5 / 5 N Operating force, horizontal (extended/retracted) Operating force to end stop 11 Hz Max. operating frequency* 20 Hz 18 Hz 14 Hz 10 Hz *) Data refer to critical application "probe tip upwards"



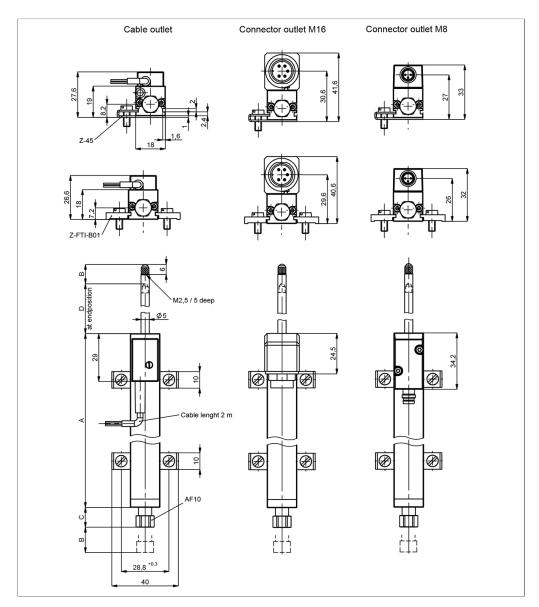
Ordering Specifications

P/N	Туре	Defined electr. measuring	Electrical connection	Independent linearity	
		range			
400023260	TR-0010	0 10 mm	Cable	≤ ±0.25 %FS	Preferred type
400023261	TR-0025	0 25 mm	Cable	≤ ±0.2 %FS	Preferred type
400023262	TR-0050	0 50 mm	Cable	≤ ±0.15 %FS	Preferred type
400023263	TR-0075	0 75 mm	Cable	≤ ±0.1 %FS	Preferred type
400023264	TR-0100	0 100 mm	Cable	≤ ±0.075 %FS	Preferred type
400107044	TRS-0010-101	0 10 mm	Connector M8	≤ ±0.25 %FS	Preferred type
400107045	TRS-0025-101	0 25 mm	Connector M8	≤ ±0.2 %FS	Preferred type
400107047	TRS-0050-101	0 50 mm	Connector M8	≤ ±0.15 %FS	Preferred type
400107051	TRS-0075-101	0 75 mm	Connector M8	≤ ±0.1 %FS	Preferred type
400107053	TRS-0100-101	0 100 mm	Connector M8	≤ ±0.075 %FS	Preferred type
400023271	TRS-0025	0 25 mm	Connector M16	≤ ±0.2 %FS	Preferred type
400023272	TRS-0050	0 50 mm	Connector M16	≤ ±0.15 %FS	Preferred type
400023273	TRS-0075	0 75 mm	Connector M16	≤ ±0.1 %FS	Preferred type
400023274	TRS-0100	0 100 mm	Connector M16	≤ ±0.075 %FS	Preferred type
400023265	TR-00251	0 25 mm	Cable	≤ ±0.1 %FS	
400023266	TR-0050-1	0 50 mm	Cable	≤ ±0.1 %FS	
400023267	TR-0050-05	0 50 mm	Cable	≤ ±0.05 %FS	
400023268	TR-0075-05	0 75 mm	Cable	≤ ±0.05 %FS	
400023269	TR-0100-05	0 100 mm	Cable	≤ ±0.05 %FS	
400107046	TRS-0025-1-101	0 25 mm	Connector M8	≤ ±0.1 %FS	
400107050	TRS-0050-1-101	0 50 mm	Connector M8	≤ ±0.1 %FS	
400107049	TRS-0050-05-101	0 50 mm	Connector M8	≤ ±0.05 %FS	
400107052	TRS-0075-05-101	0 75 mm	Connector M8	≤ ±0.05 %FS	
400107054	TRS-0100-05-101	0 100 mm	Connector M8	≤ ±0.05 %FS	
400023275	TRS-0025-1	0 25 mm	Connector M16	≤ ±0.1 %FS	
400023276	TRS-0050-1	0 50 mm	Connector M16	≤ ±0.1 %FS	
400023277	TRS-0050-05	0 50 mm	Connector M16	≤ ±0.05 %FS	
400023278	TRS-0075-05	0 75 mm	Connector M16	≤ ±0.05 %FS	
400023279	TRS-0100-05	0 100 mm	Connector M16	≤ ±0.05 %FS	

- Accessories included in delivery
 Adjustable clamps 2x Z-45 and 4x cylinder screws M4x10 DIN EN ISO 1207
- Probe tip



Drawing



CAD data see www.novotechnik.de/en/download/caddata/



Technical Data

Туре	TR/TRS-0010	TR/TRS-0025	TR/TRS-0050	TR/TRS-0075	TR/TRS-0100
Electrical measuring range	0 12 mm	0 27 mm	0 52 mm	0 77 mm	0 102 mm
Defined electr. measuring range	0 10 mm	0 25 mm	0 50 mm	0 75 mm	0 100 mm
Output	Voltage divider				
Resistance value	1 kΩ	1 kΩ	5 kΩ	5 kΩ	5 kΩ
Resistance tolerance	± 20 %				
Independent linearity	≤ ±0.25 %FS Pref.version	≤ ±0.2 %FS Pref.version	≤ ±0.15 %FS Pref. version	≤ ±0.1 %FS Pref.version	≤ ±0.075 %FS Pref.version
		≤ ±0.1 %FS	≤ ±0.1 %FS	≤ ±0.05 %FS	≤ ±0.05 %FS
			≤ ±0.05 %FS		
Repeatability	≤ ±0.002 mm				
Recommended operating wiper current	≤ 1 µA				
Max. wiper current in case of malfunction	10 mA				
Max. supply voltage Ub	24 VDC	42 VDC	42 VDC	42 VDC	42 VDC
Effective temp. coefficient of	typ. 5 ppm/K				
the output-to-applied voltage ratio					
Insulation resistance (500 VDC)	≥ 10 MΩ				
Dielectric strength (500 VAC, 50 Hz)	≤ 100 µA	≤ 100 µA			
Environmental Data					
Vibration IEC 60068-2-6	20 g, 5 2000 Hz, Amax =	0.75 mm			
Shock IEC 60068-2-27	50 g, 11 ms	50 g, 11 ms			
Protection class DIN EN 60529	IP40	IP40			
Operating temperature	-30 +100°C, -30 +85°C (connector M8)				
Operating humidity	0 95 % R.H. (no condensation)				
Life	> 100 Mio. movements				
Functional safety	If you need assistance in using our products in safety-related systems, please contact us				
Traceability	Serial number on type labeli	ng: production batch of the se	ensor assembly and relevant se	nsor components	

Important:

All values specified in this data sheet for linearity, lifetime and temperature coefficient are only valid for a sensor used as a voltage divider with virtually no load applied to the wiper (le $\leq 1 \mu$ A).

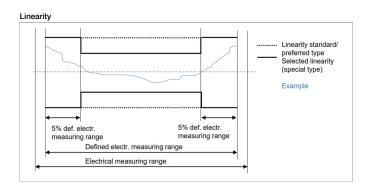
Connection Assignment

Connection Assignment				
Signal	Cable	Connector M8	Connector M16	
Connection 1	BN	Pin 3	Pin 1	
Connection 2 Signal output	RD	Pin 4	Pin 2	
Connection 3	OG	Pin 1	Pin 3	
Do not connect	-	-	Pin 4	
Do not connect	=	=	Pin 5	
	Direction of output character	stic while extending the rod:		
	increasing: supply voltage Ut	at connection 3		
	falling: supply voltage Ub at o	connection 1		






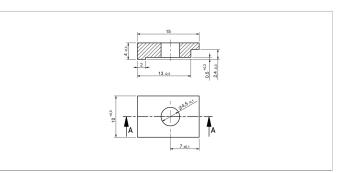
Technical Data





Sensor Mounting



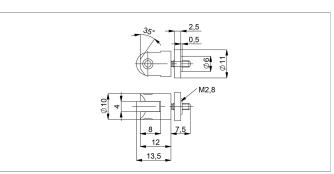


Z-FTI-B01

4 single clamps for lower total height, with screw $\mbox{M4x10}$ - 4.8 tinned

Material	Aluminium, anodized
P/N	Туре
400059010	Z-FTI-B01





Z-R50

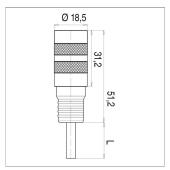
Roller head for mounting via external thread M2.5 at push rod. Locked with knurled screw.

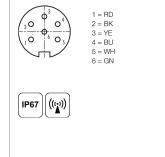
Material	Hardened steel
P/N	Туре
400005678	Z-R50



Connector System M16







EEM-33-26

M16x0.75 Mating female connector, 6-pin, straight, with molded cable, shielded, IP67, open ended

Use in combination with 5-pin M16 connectors possible, than pin 6/GN is open.

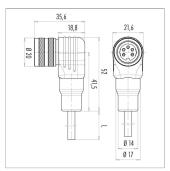
PUR Plug housing

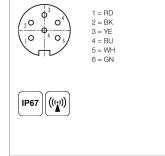
PUR, \emptyset = max. 6 mm, Cable sheath

-5 ... +70°C (moved) -20 ... +70°C (fixed) PVC, 6x0.25 mm²

Lead wires P/N Туре Length 400056126 EEM-33-26 2 m







EEM-33-27

M16x0.75 Mating female connector, 6-pin, angled, with molded cable, shielded, IP67, open ended

Use in combination with 5-pin M16 connectors possible, than pin 6/GN is open.

Plug housing

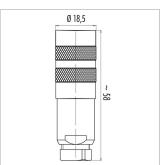
PUR, Ø = max. 6 mm, Cable sheath

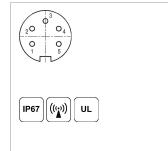
-5 ... +70°C (moved) -20 ... +70°C (fixed)

Lead wires PVC, 6x0.25 mm²

P/N Length Туре 400056127 EEM-33-27 2 m







EEM-33-76

M16x0.75 Mating female connector, 5-pin, straight, with coupling nut, solder terminal, shielded, IP67

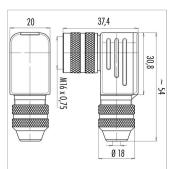
Plug housing

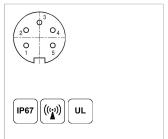
CuZn nickel plated, -40 ... +95°C

4 ... 6 mm, PG7 For wire gauge max. 0.75 mm²

Туре 400005614 EEM-33-76







EEM-33-77

M16x0.75 Mating female connector, 5-pin, angled, with coupling nut, solder terminal, shielded, IP67

Plug housing

CuZn nickel plated, -40 ... +95°C For wire gauge

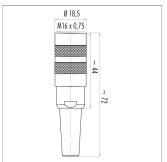
4 ... 6 mm, PG7 max. 0.75 mm²

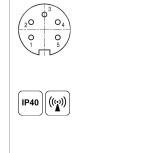
P/N EEM-33-77 400005615



Connector System M16







EEM-33-71

M16x0.75 Mating female connector, 5-pin, straight, with coupling nut, solder terminal, shielded, IP40

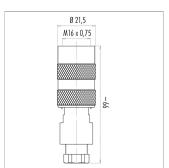
Plug housing CuZn nickel plated,

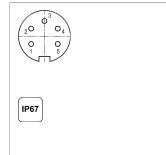
-40 ... +85°C

4 ... 6 mm, max. 0.75 mm² For wire gauge

P/N 400005612 EEM-33-71







EEM-33-70

M16x0.75 Mating female connector, 5-pin, straight, with coupling nut, solder terminal,

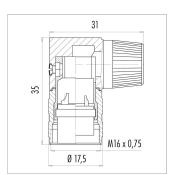
unshielded, IP67

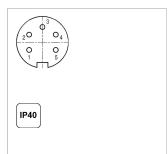
PA, -40 ... +95°C Plug housing

For wire gauge 4 ... 6 mm, max. 0.75 mm²

P/N Туре 400005611 EEM-33-70







EEM-33-72

M16x0.75 Mating female connector, 5-pin, angled, with coupling nut, solder terminal, unshielded, IP40

Plug housing PA, -40 ... +85°C

For wire gauge 6 ... 8 mm, max. 0.75 mm²

P/N Туре 400005613 EEM-33-72

IP67 Protection class IP67 DIN EN 60529





Very good Electromagnetic Compatibiliy (EMC) and shield systems



Very good resistance to oils, coolants and lubricants



Suited for applications in dragchains



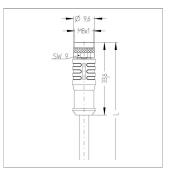
UL - approved

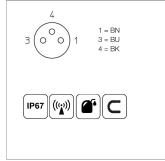




Connector System M8







EEM-33-56/58/60

M8x1 Mating female connector, 3-pin, straight, with molded cable, shielded, IP67, open ended

Plug housing TPU

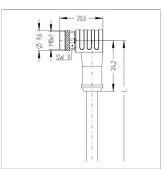
Cable sheath PUR, Ø = max. 6 mm,

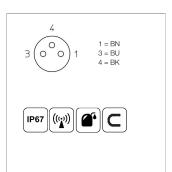
-40 ... +90°C

PP, 3x 0.34 mm^{2*} Lead wires

P/N	Туре	Length	
400005602	EEM-33-56	2 m	
400005604	EEM-33-58	5 m	
400005606	EEM-33-60	10 m	







EEM-33-57/59/61

M8x1 Mating female connector, 3-pin, angled, with molded cable, shielded, IP67, open ended

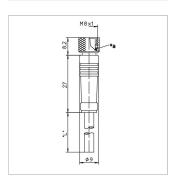
TPU Plug housing

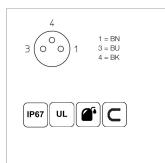
PUR, Ø = max. 6 mm, Cable sheath

-40 ... +90°C

PP, 3x 0.34 mm^{2*} Lead wires P/N Type Length EEM-33-57 400005603 2 m 400005605 EEM-33-59 5 m 400005607 EEM-33-61







EEM-33-64/66/68

M8x1 Mating female connector, 3-pin, straight, with molded cable, not shielded, IP67, open

ended

Plug housing

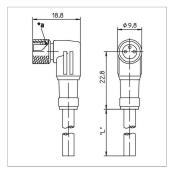
PUR, Ø = max. 6 mm, Cable sheath

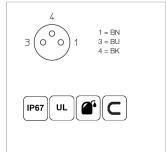
-40 ... +90°C

Lead wires PP, 0.34 mm²

P/N Туре Length 400005617 EEM-33-64 2 m 400005619 FFM-33-66 5 m 400005643 EEM-33-68 10 m







EEM-33-65/67/69

M8x1 Mating female connector, 3-pin, angled, with molded cable, not shielded, IP67, open ended

Plug housing

Cable sheath PUR, Ø = max. 6 mm,

-40 ... +90°C

PP, 0.34 mm² Lead wires Туре EEM-33-65 2 m

P/N Length 400005618 400005620 EEM-33-67 5 m 400005644 EEM-33-69 10 m

IP67 Protection class IP67 DIN EN 60529





Very good Electromagnetic Compatibiliy (EMC) and shield systems



Very good resistance to oils, coolants and lubricants



Suited for applications in dragchains



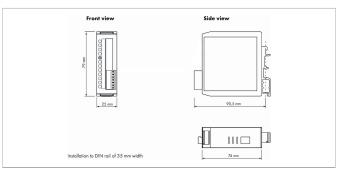
UL - approved





Signal Processing



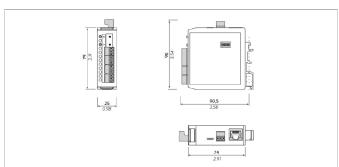


/UP-080

Cost-efficient signal conditioner with fixed output range, voltage or current output. Not adjustable. Detailed data see separate data sheet.

P/N	Туре	Output
400054220	MUP-080-1	11 0 10 V
400054221	MUP-080-1	13 4 20 mA





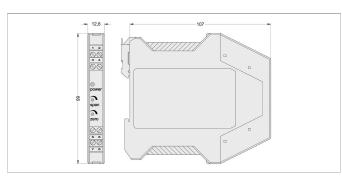
MUP-410

Signal conditioner with simple teach-in function to adapt start and end point. Switchable current or voltage outputs. With galvanic isolation.

Detailed data see separate data sheet.

P/N	Type	Output
400108799	MUP-410-11	4 20 mA,
		0 10 V,
		0 2/5 V,
		± 10 V,
		0 5/20 mA





MUP-110

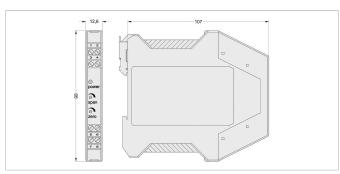
Signal conditioner in compact size with voltage or current output, adjustable zero and span.

Detailed data see separate data sheet.

P/N Type Output

P/N	Type	Output
400054010	MUP-110-0	0 20 mA
400054011	MUP-110-1	0 10 V
400054014	MUP-110-4	4 20 mA





MUP-160

Signal conditioner in compact size with voltage or current output, adjustable zero and span. With galvanic isolation.

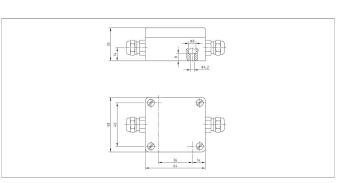
Detailed data see separate data sheet.

P/N	Туре	Output
400054060	MUP-160-0	0 20 mA
400054061	MUP-160-1	0 10 V
400054064	MUP-160-4	4 20 mA



Signal Processing



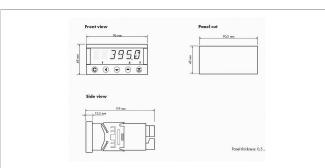


MUK-350

Signal conditioner inside robust housing, even for outside use. Zero point and span adjustable. Detailed data see separate data sheet.

P/N	Type	Output
400054171	MUK-350-0	0 20 mA
400054172	MUK-350-1	0 10 V
400054173	MUK-350-4	4 20 mA
400054174	MUK-350-6	± 10 V





MAP-4000

Multifunctional measuring device with digital display for direct connection of potentiometric and normalized signals.

- \bullet Supply voltage 10...30 VDC, 80...250 VDC or AC
- High accuracy up to 0.1%
- Adjustable supply voltage for sensors 5...24 V
- Temperature coefficient 100 ppm/K
- Optional RS 232, RS 485, analog output, limited switch
- Complete data see separate data sheet



Novotechnik Messwertaufnehmer OHG P.O.Box 4220 73745 Ostfildern (Germany) Horbstrasse 12 73760 Ostfildern (Germany) Phone +49 711 4489-0 Fax +49 711 4489-118 info@novotechnik.de www.novotechnik.de



© Mar 13, 2024