## **Features**

# Regulated Converter

- Wide input range 85-305Vac
- Operating temperature range: -40°C to +80°C
- High efficiency over entire load range
- No external components necessary
- Household certification IEC/EN60335
- Overvoltage category OVCIII (IEC62477-1)
- 140% Peak load capability

## **Description**

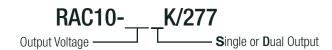
The RAC10-K/277 series are highly efficient PCB-Mount power conversion modules with ultra-low energy losses even in light load conditions. Built for worldwide usage, the AC/DC units cover an enhanced mains input range of 85VAC up to 305VAC and come with international safety certifications for both industrial and household standards. These AC/DC modules offer fully protected single or dual outputs as well as EMC Class B compliance without the need of any external components. The 140% peak power capability makes the RAC10-K/277 series suitable for inductive, high start-up current or nonlinear loads. With a full load temperature range of -40°C to +65°C, they are ideal for always-on and standby mode operations in process automation, loT and smart building applications.

Selection Guide					
Part Number	Input Voltage Range [VAC]	Output Voltage [VDC]	Output Current [mA]	Efficiency typ. <sup>(1)</sup> [%]	Max. Capacitive Load [μF]
RAC10-3.3SK/277	85-305	3.3	2500	79	10000
RAC10-05SK/277	85-305	5	2000	82	8000
RAC10-12SK/277	85-305	12	840	84	1500
RAC10-15SK/277	85-305	15	670	85	1000
RAC10-24SK/277	85-305	24	420	84	330
RAC10-12DK/277	85-305	±12	±420	82	±1200
RAC10-15DK/277	85-305	±15	±340	83	±1000

#### Notes:

Note1: Efficiency is tested at 25°C with constant resistant mode at full load and 230VAC

#### **Model Numbering**



### Ordering Examples:

RAC10-05SK/277 10 Watt 5Vout Single Output RAC10-24SK/277 10 Watt 24Vout Single Output RAC10-12DK/277 10 Watt 12Vout Dual Output



## **RAC10-K/277**

# 10 Watt 2" x 1" Single and Dual Output



















UL62368-1 certified CSA C22.2 No. 62368-1-14 certified IEC/EN60950-1 certified IEC/EN60335-1 certified IEC/EN62368-1 certified EN62233 certified EN62477-1 certified EN61204-3 compliant CB-Report



## **Series**

### **Specifications** (measured @ Ta= 25°C, nominal input voltage (115/230VAC), full load and after warm-up)

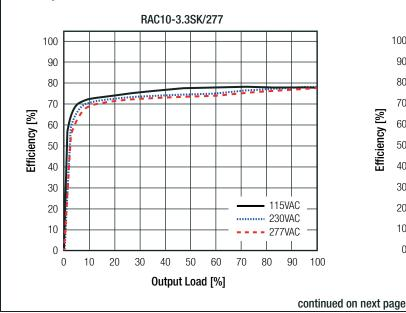
Parameter	Condition		Min.	Тур.	Max.
Internal Input Filter				, ,,	Pi Type
Input Voltage Range (2,3)	nom. Vin= 277VAC		85VAC 120VDC	277VAC	305VAC 430VDC
Input Current	115VAC 230VAC 277VAC				250mA 210mA 190mA
Inrush Current	115VAC 230VAC 277VAC				15A 30A 36A
No load Power Consumption				150mW	250mW
ErP Standby Mode Conformity (Output Load Capability)	Input Power=	0.5W 1.0W 2.0W			0.3W 0.7W 1.4W
Input Frequency Range		,			63Hz
Overload Capability	peak duty cycle: 10%; TAMB +50°C max.				140%/10s
Minimum Load	Single Dual		0%	10%	
Power Factor	115VAC 230VAC 277VAC		0.60 0.50 0.45		
Start-up Time				30ms	
Rise Time					25ms
Hold-up time	115VAC 230VAC 277VAC			15ms 90ms 110ms	
Internal Operating Frequency					100kHz
Output Ripple and Noise	20MHz BW 3.3Vout, 5Vout others			60mVp-p	1% of Vout

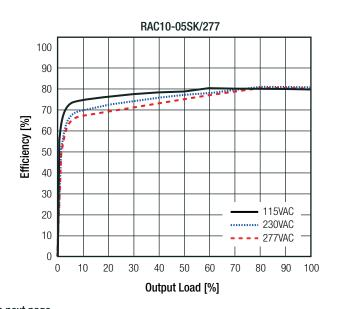
#### Notes:

Note2: The products were submitted for safety files at AC-Input operation

Note3: Refer to line derating graph on page PA-5

#### Efficiency vs. Load

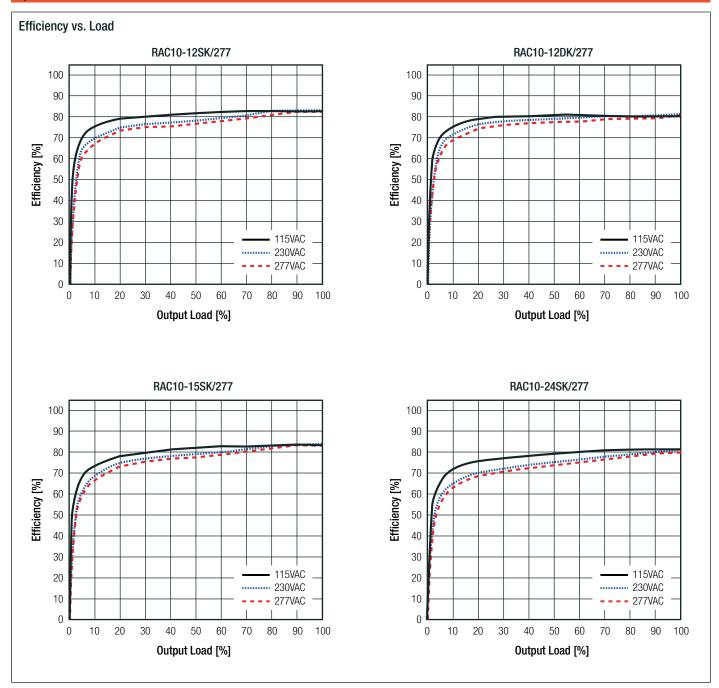






**Series** 

**Specifications** (measured @ Ta= 25°C, nominal input voltage (115/230VAC), full load and after warm-up)

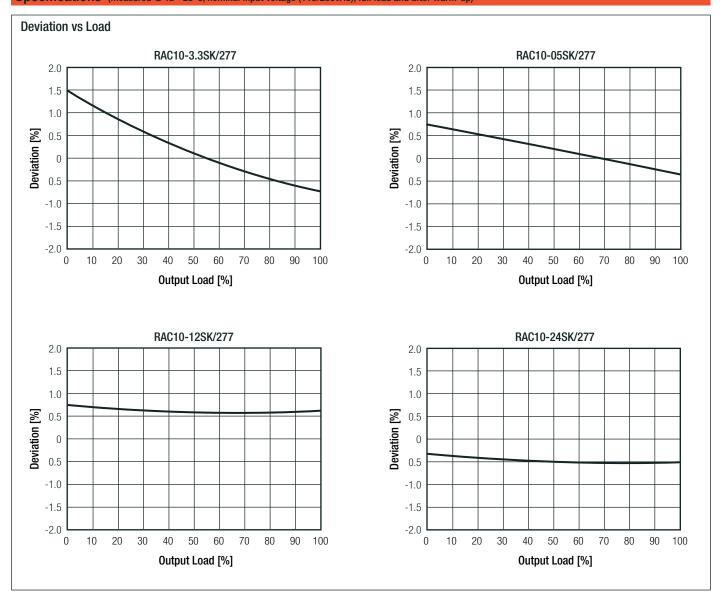


Parameter	Cond	ition	Value
Output Accuracy			±1.0% typ.
Line Regulation	low line to high line		±0.5% typ.
Load Regulation	0-100% load	3.3, 5Vout others	1.5% typ. 1.0% typ.
Cross Regulation	dual output only		±10.0% typ.
Transient Response	25% load step change recovery time		4.0% max. 500µs



## **Series**

Specifications (measured @ Ta= 25°C, nominal input voltage (115/230VAC), full load and after warm-up)



PROTECTIONS				
Parameter		Туре	Value	
Input Fuse (4)			T2A, slow blow	
Short Circuit Protection (SCP)			Hiccup, automatic restart	
Over Voltage Protection (OVP)			150% - 195%, latch off mode	
Over Load Protection (OLP)			150% - 195%, hiccup mode	
Over Voltage Category (OVC)	according	to IEC/EN61477-1	OVC III	
Class of Equipment			Class II	
Isolation Voltage	tested	d for 1 minute	4kVAC	
Isolation Resistance	I/P to O/P	Isolation Voltage 500VDC	1GΩ min.	
Isolation Capacitance	1/2 10 0/2	100kHz/0.1V	100pF max.	
Insulation Grade			reinforced	
Leakage Current			0.25mA max.	

Notes:

Note4: Refer to local safety regulations if input over-current protection is also required



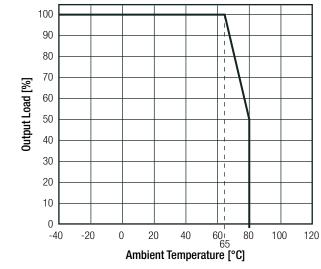
## **Series**

## Specifications (measured @ Ta= 25°C, nominal input voltage (115/230VAC), full load and after warm-up)

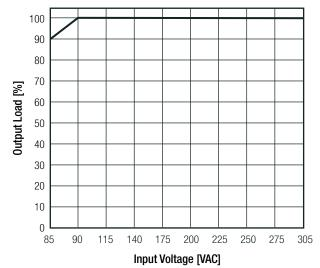
ENVIRONMENTAL				
Parameter	Conditi	Condition		Value
Operating Temperature Penge	@ natural convection 0.1m/s		full load	-40°C to +65°C
Operating Temperature Range	@ Hatural convection 0.1111/5	refe	r to line derating	-40°C to +80°C
Maximum Case Temperature				+100°C
Temperature Coefficient				0.05%/K
Operating Altitude				3000m
Operating Humidity	non-conde	non-condensing		20% to 90% RH
Design Lifetime	115VAC/60Hz and fu	115VAC/60Hz and full load at +25°C		>194 x 10 <sup>3</sup> hours
MTBF	according to MIL-HDBK-217F,	G B	+25°C	>450 x 10 <sup>3</sup> hours
WILDE	according to MIL-HDBK-2171,	G.B.	+65°C	>28 x 10 <sup>3</sup> hours
Pollution Degree				PD2
Vibration				10-500Hz, 2G 10min./1cycle, period 60min. each along x,y,z axes

## (@ Chamber and natural convection 0.1 m/s) 100

**Derating Graph** 



#### Line Derating (5)



Notes:

Note5: No derating required for the specified DC-input range

SAFETY AND CERTIFICATIONS				
Certificate Type (Safety)	Report / File Number	Standard		
Audio/Video, information and communication technology equipment - Safety requirements	E224736	UL62368-1, 2nd Edition, 2014 CAN/CSA C22.2 No. 62368-1-14, 2nd Edition, 2014		
Information Technology Equipment, General Requirements for Safety (CB Scheme)	E491408-A4-CB-1	IEC60950-1:2005, 2nd Edition + A2:2013		
Information Technology Equipment, General Requirements for Safety (LVD)	E491400-A4-GD-1	EN60950-1:2006 + A2:2013		
Household and similar electrical appliances - Safety - Part 1: General requirements	LCS170821028CS	IEC60335-1:2010 + A2:2016 + C1:2016, 5th Edition EN60335-1:2012 + A11:2014		
Audio/Video, information and communication technology equipment - Safety requirements (CB Scheme)	16BCS10045 11	IEC62368-1:2014, 2nd Edition		
Audio/Video, information and communication technology equipment - Safety requirements (LVD)	100031004311	EN62368-1:2014 + A11:2017		
Measurement methods for electromagnetic fields of household appliances and similar apparatus with regard to human exposure	LCS170821028CS	EN62233:2008		
Safety requirements for power electronic converter systems and equipment - Part 1: General	LCS181212006CS	IEC62477-1:2012 + A1:2016, 1st Edition EN62477-1: 2012 + A1:2017		
continued on next page				



## **Series**

#### **Specifications** (measured @ Ta= 25°C, nominal input voltage (115/230VAC), full load and after warm-up)

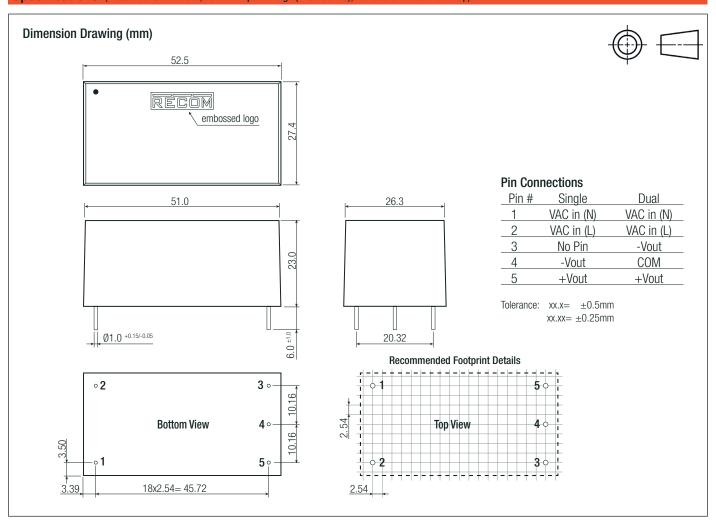
Certificate Type (Safety)	Report / File Number	Standard
EAC Safety of Low Voltage Equipment	RU-AT.03.67361	TP TC 004/020, 2011
RoHS2+		RoHS 2011/65/EU + AM2015/863
EMC Compliance	Conditions	Standard / Criterion
Low-voltage power supplies DC output - Part 3: Electromagnetic compatibility		EN61204-3:2000, Class B
Information technology equipment - Radio disturbance characteristics - Limits and methods of measurement	LCS170821088AE	AS/NZS CSPR 22:2009 + A1:2010, Class B
ESD Electrostatic discharge immunity test	±8kV Air; ±4kV Contact	EN61000-4-2: 2009, Criteria B
Radiated, radio-frequency, electromagnetic field immunity test	10V/m, 80MHz-1GHz 3V/m, 1.5GHz-2GHz 1V/m, 2GHz-2.7GHz	EN61000-4-3: 2006 + A2, 2010, Criteria A
Fast Transient and Burst Immunity	AC In Port: ±2.0kV DC Out Port: ±2.0kV	EN61000-4-4:2012, Criteria B
Surge Immunity	AC In Port: ±1.0kV L-PE, N-PE ±2.0kV DC Out Port: ±0.5kV	EN61000-4-5:2014, Criteri B
Immunity to conducted disturbances, induced by radio-frequency fields	10Vrms	EN61000-4-6:2014, Criteria A
Power Magnetic Field Immunity	50Hz, 1A/m	EN61000-4-8:2010, Criteria A
Voltage Dips and Interruptions	Voltages Dips: >95% Voltage Dips: 30% Interruptions: >95%	EN61000-4-11: 2004, Criteria B EN61000-4-11: 2004, Criteria C EN61000-4-11: 2004, Criteria C
Voltage Fluctuations and Flicker in Public Low-Voltage Systems <=16A per phase		EN61000-3-3: 2013
Notes:  Note6: If output is connected to GND,	please contact RECOM tech supp	port for advice

Parameter	Туре	Value
	case	black plastic (UL94V-0)
Matarial	potting	silicone (UL94V-0)
Material	PCB	FR4 (UL94V-0)
	baseplate	plastic (UL94V-0)
Dimension (LxWxH)		52.5 x 27.4 x 23.0mm
Weight		65g typ



**Series** 

## **Specifications** (measured @ Ta= 25°C, nominal input voltage (115/230VAC), full load and after warm-up)



PACKAGING INFORMATION				
Parameter	Туре	Value		
Packaging Dimension (LxWxH)	tube	490.0 x 56.0 x 40.0mm		
Packaging Quantity		15pcs		
Storage Temperature Range		-40°C to +85°C		
Storage Humidtiy	non-condensing	20% to 90% RH		

The product information and specifications may be subject to changes even without prior written notice. The product has been designed for various applications; its suitability lies in the responsibility of each customer. The products are not authorized for use in safety-critical applications without RECOM's explicit written consent. A safety-critical application is an application where a failure may reasonably be expected to endanger or cause loss of life, inflict bodily harm or damage property. The applicant shall indemnify and hold harmless RECOM, its affiliated companies and its representatives against any damage claims in connection with the unauthorized use of RECOM products in such safety-critical applications.