

B82789***H

I Core Choke, EIA 1812



Rated voltage 42 V \sim /80V-Rated inductance 11 to 100 μ H Rated current 150 to 300 mA

Construction

- Current-compensated double choke with ferrite I core
- Bifilar winding (B82789C0...)
- Sector winding (B82789S0...)

Features

- Suitable for reflow soldering
- · For gold-plated terminals conductive adhesion possible

Function

B82789C0:

Suppression of asymmetrical interference coupled in on lines whereas data signals up to some MHz can pass unaffectedly

B82789S0:

Supression of asymmetrical (by L_R) and symmetrical inteference (by L_S) coupled in on lines. The high-frequency portions of the symmetrical data signal are decreased so far that EMC problems can be significantly reduced

Applications

- Automotive applications, e.g. CAN-Bus
- Industrial automation
- Telecommunications

Terminals

Two versions: Gold plated and lead free tinned

Marking

Marking on component:

Manufacturer, bifilar or sector winding (coded), L value (in nH), date of manufacture (coded)

Minimum data on reel:

Manufacturer, part number, ordering code, L value (in nH), quantity, date of packing

Delivery mode

12-mm blister tape, reel packing (330-mm Ø reel), packing unit: 2500 pcs

Taping to IEC 60286-3. For details on taping and packing refer to data book "Chokes and Inductors", page 302





B82789***H

I Core Choke, EIA 1812



General technical data

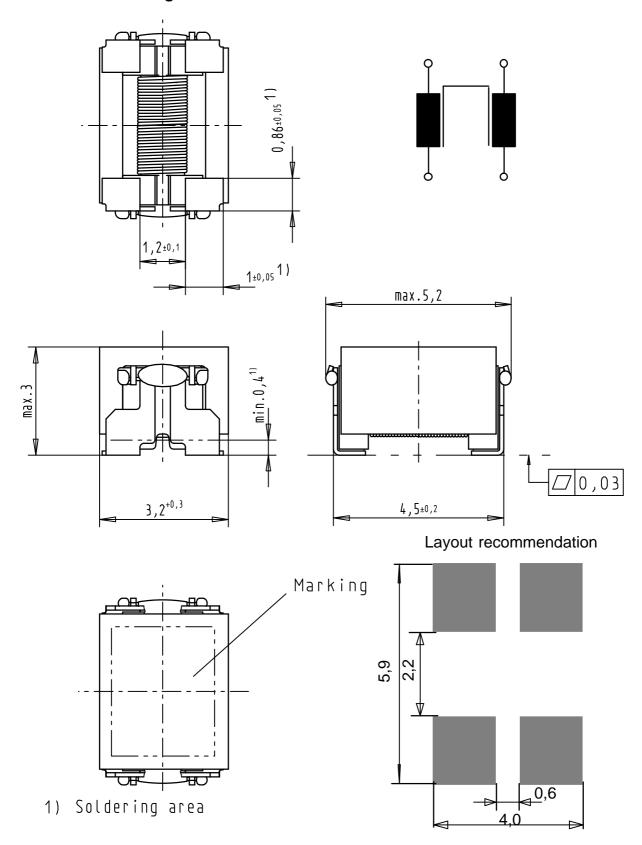
Rated voltage V _R	42 V~ (50/60 Hz) 80 V-		
Rated current I _R	Referred to 50 Hz and 110°C ambient temperature		
Rated inductance L _R	Measured with HP 4284A at 100kHz, 0,1mA		
Inductance tolerance	-30/ +50%		
Stray inductance L _S	Measured with HP 4284A at 100 kHz and 5 mA		
Inductance decrease ΔL/L	<10% at dc magnetic bias with I _R		
DC-resistance R _{max}	Measured at 20 °C ambient temperature		
Solderability	(235 ± 3) °C , (2 ± 0.3) s wetting of soldering area \geq 95 % in accordance with IEC 60068-2-58		
Test voltage	250V-, 2s		
Climatic category	55/150/56 (-55°C/+150°C/ 56 days damp heat test) in accordance with DIN EN 60068-1		
Weight	approx. 0,16 g		

L_R	L _{S, typ}	I _R	R _{max}	Ordering code	
μΗ	μΗ	mA	mΩ	gold-plated terminals	tinned terminals
11	0,06	300	250	B82789C0113H001	B82789C0113H002
22	0,1	250	580	B82789C0223H001	B82789C0223H002
22	3,0	250	580	B82789S0223H001	B82789S0223H002
51	0,10	250	550	B82789C0513H001	B82789C0513H002
100	0,25	150	1500	B82789C0104H001	B82789C0104H002



I Core Choke, EIA 1812

Dimensional drawing

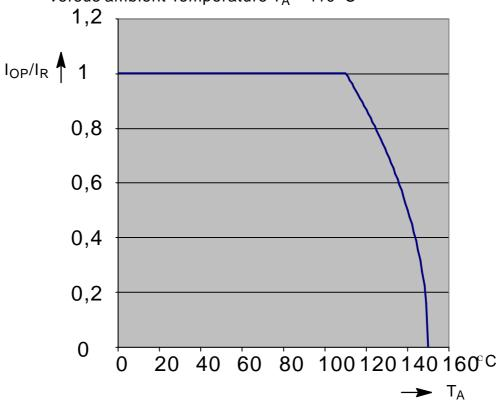


I Core Choke, EIA 1812



Current derating I_{OP}/I_R

versus ambient Temperature $T_A = 110^{\circ}C$





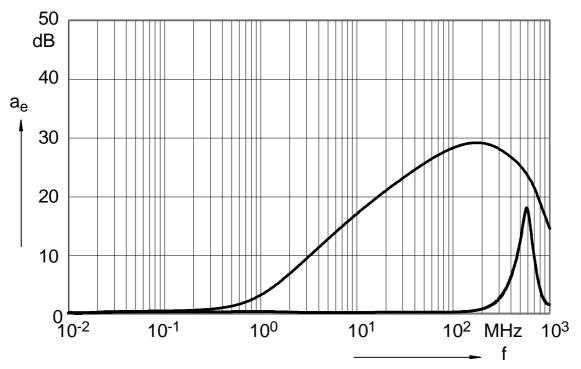
I Core Choke, EIA 1812

Insertion loss α_e (typical values at $Z = 50\Omega$)

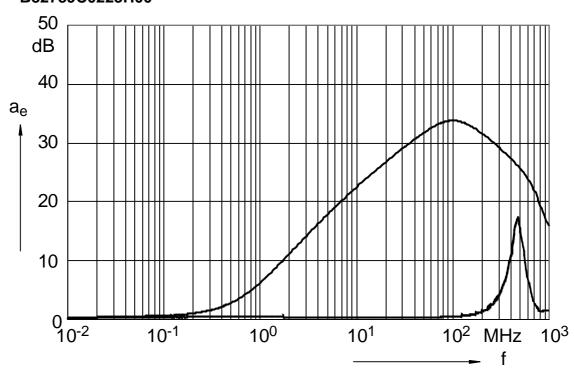
asymmmetrical, both lines in parallel (common mode)

symmmetrical, both lines in series (differential mode)

B82789C0113H00*



B82789C0223H00*





I Core Choke, EIA 1812

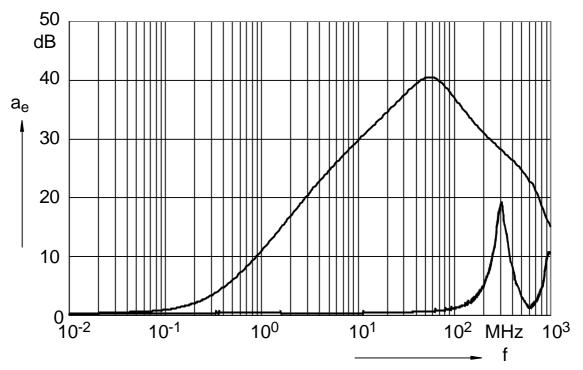
SMD

Insertion loss α_e (typical values at $Z = 50\Omega$)

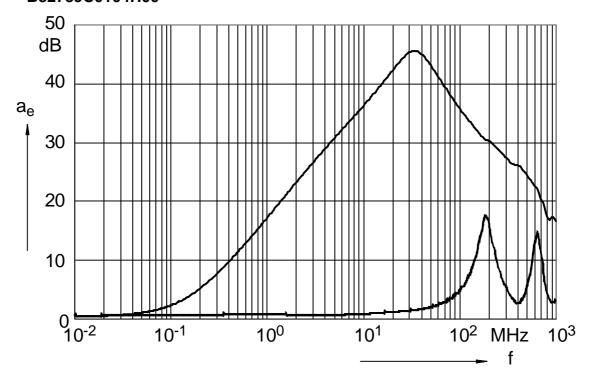
asymmmetrical, both lines in parallel (common mode)

symmmetrical, both lines in series (differential mode)

B82789C0513H00*



B82789C0104H00*





I Core Choke, EIA 1812

