

S8VK POWER SUPPLIES

Reliable and easy operation - worldwide



» The most compact design on the market

» Resistant in tough environments
» Easy and fast installation



Compact power supplies...

Omron has developed a new and exciting family of compact power supplies. With the same high quality and practical design that made our previous series safe, reliable, and easy to install, the new S8VK series is even tougher, more compact and easier to use.

Omron is a world leader in the development and manufacture of industrial power supplies. We launched our first compact product, the S82K, in 1987 and our S8VS compact series has been an automatic choice with customers since 2002.

To ensure that we provide the perfect solution to match every customer's need, Omron has launched 3 different families: the cost effective S8VK-C, the standard S8VK-G, and the top of the range S8VK-R (redundancy unit).



...that make a world of difference!



Three compelling reasons why the S8VK is the right power supply for you:

Resistant in tough environments

Omron is confident that the quality of the S8VK will exceed your highest expectations. Its robust design and construction withstand the harshest environments and provide stable operation over a wide operating temperature range. Because of high MTBF figures, your S8VK power supply will keep running when others fail.

Easy and fast installation

The S8VK series not only offers you greater flexibility when designing your machine, it also saves you time and reduces costs thanks to the minimal wiring requirements and easy one-handed mounting provided by the enhanced DIN-rail mounting clip.

The most compact design on the market

Designed with space saving in mind, the S8VK series is our most compact power-supply range ever and the most compact available on today's market.

Resistant to tough environments

Wherever the S8VK is installed, it will give the same reliable performance for the duration of its service life. The wide



Easy and fast installation

Making your life easier

Look no further than the aspect of installation for an example of the attention to detail that we have gone to in developing a product that will help to make your life easier. Simply click onto a standard DIN rail using one hand to mount in a flash. Effortless and time saving! In addition, the S8VK features a double set of DC output terminals (three for the negative terminal), which means you also spend less time and effort on wiring.





Long-life guaranteed

Designed to international safety standards for global markets, the S8VK even has approvals for marine applications and carries a full, across-the-board, warranty on all models no matter which country your machine is exported to! Because of high MTBF figures, the S8VK power supply will keep running when others fail.

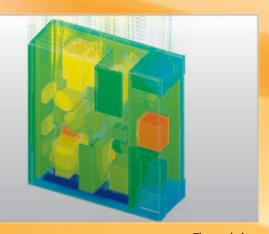
The most compact design on the market

Designed with downsizing in mind

Omron knows that size is important for machine designers, which is why we have applied our exclusive thermal simulation software during the design of the S8VK. This gives a high power density in a compact package that is 13% smaller than comparable power supplies and the smallest on the market for its type. And the S8VK has an even sleeker exterior than any previous models.







Thermal view

Component view

The 361° Approach

The perfect match for your needs

To ensure that we have the perfect solution to match every need, Omron offers three different families:

- The cost effective S8VK-C Lite line with uncompromising quality.
- The standard S8VK-G Pro Line, our "install & forget" option, offering longer lifetime, higher protection and more features.
- The top of the range S8VK-R Pro plus (redundancy unit) designed for specific applications and special demands.

Our new 361° Approach not only provides a complete allround offering, it also puts you at the very centre of the product selection process. It's an approach that leads to a Perfect Match – one with the extra degree of confidence that comes from choosing Omron.

Featuring	LITE S8VK-C	PRO _{S8VK-G}	PROplus
CE & Safety standard	CE. EN60950-1,cURus	CE, EN60950-1 EN50178, cULus,cURus	For high reliability redundancy
INPUT	100-240 VAC	100-240VAC, 90-350VDC	system reatures
Operation Temperature	-20 to 60 ºC	-40 to 70 ^o C	1. Redundancy OK LED 2. Current balance supporter LED
EMI	EN55011 Class A	EN55011 Class B	3. Signal output for the status confirmation.
EN 61000-3-2	No	Yes	
Parallel Operation	No	Yes	
Following Standards	No	Safety transformer, EN561558-2-16, EN60204-1 PELV	
Additional features	No	Power Boost 120%	



Ordering information

S8VK-G series



Туре	Power ratings	Input voltage	Output voltage	Output current	Size $(W \times H \times D)$ [mm]	Order code
	15 W	100 to 240 VAC	5 V	3 A	$22.5\times90\times90$	S8VK-G01505
Single phase			12 V	1.2 A		S8VK-G01512
		Allowable range: 85 to 264 VAC.	24 V 0.65 A		S8VK-G01524	
		90 to 350 VDC,	5 V	5 A	32 × 90 × 90	S8VK-G03005
		0 W	12 V	2.5 A		S8VK-G03012
			24 V	1.3 A		S8VK-G03024
	60 W		12 V	4.5 A	$32 \times 90 \times 110$ $40 \times 125 \times 113$ $60 \times 125 \times 140$	S8VK-G06012
			24 V	2.5 A		S8VK-G06024
	120 W		24 V	5 A		S8VK-G12024
	240 W		24 V	10 A		S8VK-G24024
480 W			48 V	5 A		S8VK-G24048
	480 W		24 V	20 A	95 × 125 × 140	S8VK-G48024
			48 V	10 A		S8VK-G48048

S8VK-C series



Туре	Power ratings	Input voltage	Output voltage	Output current	Size $(W \times H \times D)$ [mm]	Order code
Power supply	60 W	Single phase	24 V	2.5 A	32 × 90 × 110	S8VK-C06024
Single phase	120 W	100 to 240 VAC	24 V	5 A	40 × 125 × 113	S8VK-C12024
	240 W	(Allowable range:	24 V	10 A	$60 \times 125 \times 140$	S8VK-C24024
	480 W	85 to 264 VAC)	24 V	20 A	95 × 125 × 140	S8VK-C48024

S8VK-R series



Туре	Input voltage	Output current	Size $(W \times H \times D)$ [mm]	Order code
Redundancy Module	5 to 30 VDC	10 A	32 × 90 × 110	S8VK-R10
	12 to 60 VDC	20 A	40 × 125 × 113	S8VK-R20

Specifications

S8VK series

		S8VK-G	
Efficiency (Ave)		90%	
Allowable range		100 to 240 VAC	
		85 to 264 VAC, 90 to 350 VDC 2 phases less than 240 VAC	
Harmonic current	emissions	Conforms to EN61000-3-2	
Leakage current	at 200 VAC	1 mA max	
Inrush current	at 230 VAC	40 A max	
Voltage adjustmen	nt range	-10% to 15% (with V.ADJ)	
Input variation influence		2.0% (p-p) max. (at rated input/output voltage)	
		0.5% max. (at 85 to 264 VAC input, 100% load)	
		3.0% max. (5 V), 2.0% max. (12 V), 1.5% max. (24, 48 V), at 0% to 100% load	
Temperature varia	tion influence	0.05%/°C max.	
Start up time		1,000 ms max	
Hold time		20 ms min	
Overload protectio	n	Yes, 130% of rated current type	
Power Boost		120% of rated current * Refer to "Power Boost function"	
Overvoltage protect	ction	Yes	
Parallel operation		Possible for up to 2 units	
Series operation		Possible for up to 2 units	
	Allowable range Harmonic current Leakage current Inrush current Voltage adjustmer Ripple Input variation infl Load variation Infl Temperature varia Start up time Hold time Overload protectio Power Boost Overvoltage protect	Allowable range Harmonic current emissions Leakage current at 200 VAC Inrush current at 230 VAC Voltage adjustment range Ripple Input variation influence Load variation Influence Temperature variation influence Start up time Hold time Overload protection Power Boost Overvoltage protection Parallel operation	





Туре		S8VK-G
Others	Operating ambient temperature	-40 to 70°C (-40 to 158°F) * Refer to "Derating Curve"
	Storage temperature	-40 to 85°C (-40 to 185°F)
	Operating ambient humidity	25% to 95% (Storage humidity: 25% to 95%)
	Dielectric strength (detection current: 20 mA)	3.0 kVAC for 1 min. (between all inputs and outputs) 2.0 kVAC for 1 min. (between all inputs and PE terminal) 1.0 kVAC for 1 min. (between all outputs and PE terminal)
	Insulation resistance	$100~\text{M}\Omega$ min. (between all outputs and all inputs/ PE terminals) at $500~\text{VDC}$
	Vibration resistance	10 to 55 Hz, 0.375-mm single amplitude for 2 h each in X, Y, and Z directions
		10 to 150 Hz, 0.35-mm single amplitude (5 G max.) for 80 min. each in X, Y, and Z directions
	Shock resistance	150 m/s ² , 3 times each in $\pm X$, $\pm Y$, and $\pm Z$ directions
	Output indicatior	Yes (color: green), lighting from 80% to 90% of rated voltage
	EMI	Conforms to EN61204-3, EN55011 Class B
	EMS	Conforms to EN61204-3 high severity levels
	Approved Standards	UL: UL508 (Listing), UL60950-1, cUL: CSA C22.2 No.107.1 and No.60950-1, EN/VDE: EN50178 (=VDE0160), EN60950-1 (=VDE0805) Marin approval (Lloyd's Register) UL1310 Class 2 output for 15W, 30W, 60W
	Fulfilled Standards	SELV (EN60950/EN50178/UL60950-1), PELV (EN60240-1,EN50178), Safety ot Power Transformers (EN61558-2-16) EN50274 for Terminal parts
	Degree of protection	IP20 by EN/IEC60529
	SEMI	F47-0706 (200 to 240 VAC)

S8VK-C series

Туре			S8VK-C
Efficiency (Ave)			87%
Input	Input Rated Input Voltage		100 to 240 VAC
	Allowable range		85 to 264 VAC
	Inrush current	at 230 VAC	40 A max
Output	Voltage adjustmen	it range	-10% to 10% (with V.ADJ)
Additional functions	al functions Overload protection		Yes
	Overvoltage protec	ction	Yes
Others	thers Operating ambient temperature		-20 to 60°C (-4 to 140°F)
	Storage temperatu	ire	-25 to 65°C (-13 to 149°F)
	Output indicatior		Yes
	EMI		Conforms to EN61204-3, EN55011 Class A
EMS			Conforms to EN61204-3 high severity levels
	Approved Standards		UL: UL508 (Listing), UL60950-1, cUL: CSA C22.2 No.107.1 and No.60950-1, EN/VDE: EN50178 (=VDE0160), EN60950-1 (=VDE0805)
	Degree of protection		IP20 by EN/IEC60529

S8VK-R Series (Redundancy Units)

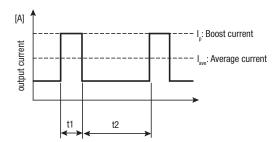
Туре	S8VK-R10	S8VK-R20			
Rated Input Voltage	5 to 30 V	12 to 60 V			
Output Current	10 A	20 A			
Voltage Drop	1 V max at 10 A	1 V max at 20 A			
Operation Teperature range	-40 to 70°C -40 to 70°C				
Safety Standard	UL60950-1, UL508, cURus, cULus, EN50178, EN60950-1				
Signal output (Only one)	30 VDC 50 mA max by Photo MOS Relay				
Redundancy OK Display	LED, The function to know the both of PS operate normally.				
Balance check Display	LED, The function to help to get the balance of 2 unit PS output voltage				
Grounding terminal	-	Yes, One for Chassis grounding			

Specifications

S8VK-G Series

Power Boost Function

- Do not allow the boost current to continue for more than 10 seconds. Also, do not let the duty cycle exceed the following conditions. These conditions may damage
- Ensure that the average current of one cycle of the boost current does not exceed the rated output current. This may damage Power Supply.
- Lessen the load of the boost load current by adjusting the ambient temperature and the mounting orientation.

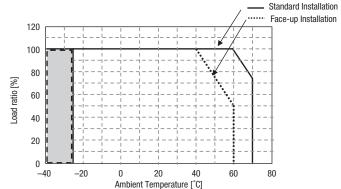


Defined condition for Power Boost availability.

- t1 ≤ 10 s
- $I_n \leq Rated boost current$
- I ave ≤ Rated current

Duty=
$$\frac{t1}{t1 + t2} \times 100 \, [\%] \le 30\%$$

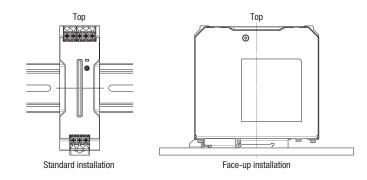
Derating Curve (As a reference)



For Standard installation.

- 25 to 60°C (-13 to 140°F) at 100% load
- Derating 2.5% of load/K from 60 to 70°C (from 140 to 158°F)

 The range that some parts of specifications are changed from Datasheet.



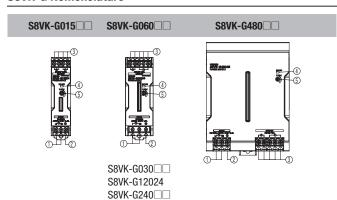
Terminals and Wiring

S8VK-G(15/30/60/120/240/480W)

	INPUT		OUTPUT		PE				
Model	American Wire Gauge	Solid Wire /Stranded Wire	American Wire Gauge	Solid Wire /Stranded Wire	American Wire Gauge	Solid Wire /Stranded Wire			
S8VK-G01505	AWG24 to 12	0.25 to 4 mm ²	AWG20 to 12	0.5 to 4 mm ²	AWG14 to 12	2.5 mm ² to 4 mm ²			
		/0.25 to 2.5 mm ²	nm ² /0.5 t	/0.5 to 2.5 mm ²		/2.5 mm ² 4 mm ²			
S8VK-G01512			AWG22 to 12	0.35 to 4 mm ²					
				/0.35 to 2.5 mm ²					
S8VK-G01524			AWG24 to 12	0.25 to 4 mm ²					
				/0.25 to 2.5 mm ²					
S8VK-G03005	AWG24 to 12	0.25 to 4 mm ²	AWG18 to 12	0.75 to 4 mm ²					
		/0.25 to 2.5 mm ²		/0.75 to 2.5 mm ²					
S8VK-G03012			AWG20 to 12	0.5 to 4 mm ²					
					/0.5 to 2.5 mm ²				
S8VK-G03024		AWG22 to 12	AWG22 to 12	0.35 to 4 mm ²					
				/0.35 to 2.5 mm ²					
S8VK-G06012	AWG22 to 12	22 to 12 0.35 to 4 mm ² AWG18 to 12 /0.35 to 2.5 mm ²	AWG18 to 12	0.75 to 4 mm ²					
			/0.35 to 2.5 mm ²	/0.35 to 2.5 mm ²	/0.35 to 2.5 mm ²	/0.35 to 2.5 mm ²		/0.75 to 2.5 mm ²	
S8VK-G06024			AWG20 to 12	0.5 to 4 mm ²					
						/0.5 to 2.5 mm ²			
88VK-G12024	AWG22 to 10	0.35 to 6 mm ²	AWG18 to 10	0.75 to 6 mm ²	AWG14 to 10	2.5 mm ² to 6 mm ²			
	/0.35 to 4 mm ²		/0.75 to 4 mm ²		/2.5 mm ² 4 mm ²				
S8VK-G24024	AWG20 to 10	0.5 to 6 mm ²	AWG14 to 10	2.5 to 6 mm ²					
		/0.5 to 4 mm ² AWG18 to 10 0.75 to 6 mm ² /0.75 to 4 mm ²	/2.5 to 4 mm ²						
S8VK-G24048			AWG18 to 10	AWG18 to 10					
				/0.75 to 4 mm ²					
S8VK-G48024	AWG16 to 10	AWG16 to 10 1.5 to 6 mm ² /1.5 to 4 mm ²	AWG12 to 10	4 to 6 mm ²					
			/1.5 to 4 mm ²	/1.5 to 4 mm²	/4 mm ²				
S8VK-G48048			AWG14 to 10	2.5 to 6 mm ²					
			/2.5 to 4 mm ²						

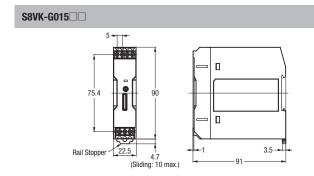
^{*} Wires to be stripped: 8 mm

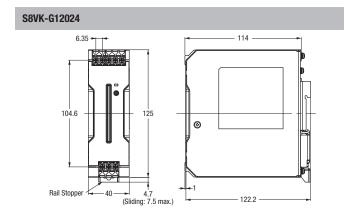
S8VK-G Nomenclature

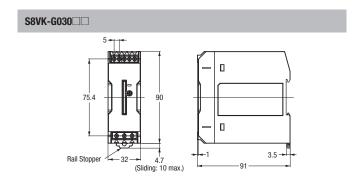


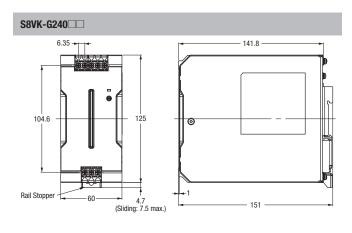
No.	Name	Function
1	AC Input terminals, (L) & (N) The fuse is located on the L side.	
2	PE (Protective earthing) Terminal. PE terminal stipulated in the safety stand	lards is used. Connect fully to ground.
3	DC output terminal (+V) + (-V)	
4	Output Indicatior (DC ON: Green)	
5	Output Voltage Adjuster (V.ADJ)	

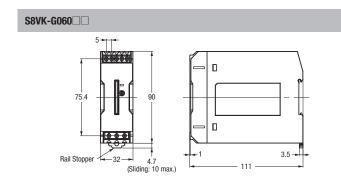
S8VK-G Dimensions

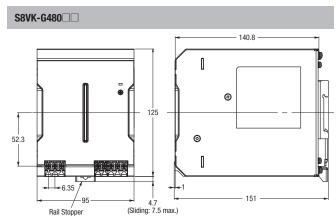














OMRON EUROPE B.V. Wegalaan 67-69, NL-2132 JD, Hoofddorp, The Netherlands. Tel: +31 (0) 23 568 13 00 Fax: +31 (0) 23 568 13 88 industrial.omron.eu

UNITED KINGDOM

Omron Electronics Ltd

Opal Drive, Fox Milne, Milton Keynes, MK15 oDG, UK Tel: +44 (o) 870 752 08 61 Fax: +44 (o) 870 752 08 62 industrial.omron.co.uk

Belgium

Tel: +32 (0) 2 466 24 80 industrial.omron.be

Czech Republic

Tel: +420 234 602 602 industrial.omron.cz

Denmark

Tel: +45 43 44 00 11 industrial.omron.dk

Tel: +358 (o) 207 464 200 industrial.omron.fi

Tel: +33 (o) 1 56 63 70 00 industrial.omron.fr

Germany

Tel: +49 (0) 2173 680 00 industrial.omron.de

Tel: +43 (0) 2236 377 800 industrial.omron.at

Italy

Hungary

Tel: +39 02 326 81 industrial.omron.it

Tel: +36 1 399 30 50

industrial.omron.hu

Netherlands

Tel: +31 (0) 23 568 11 00 industrial.omron.nl

Tel: +47 (0) 22 65 75 00 industrial.omron.no

Poland

Tel: +48 22 458 66 66 industrial.omron.pl

Portugal

Tel: +351 21 942 94 00 industrial.omron.pt

Tel: +7 495 648 94 50 industrial.omron.ru

South-Africa

Tel: +27 (0)11 579 2600 industrial.omron.co.za

Spain

. Tel: +34 913 777 900 industrial.omron.es

Sweden

Tel: +46 (o) 8 632 35 00 industrial.omron.se

Switzerland

Tel: +41 (0) 41 748 13 13 industrial.omron.ch

Tel: +90 212 467 30 00 industrial.omron.com.tr

More Omron representatives

industrial.omron.eu

Automation Systems

- Programmable logic controllers (PLC) Human machine interfaces (HMI) Remote I/O
- Industrial PC's Software

Motion & Drives

• Motion controllers • Servo systems • Inverters • Robots

Control Components

- Temperature controllers Power supplies Timers Counters Programmable relays
- Digital panel indicators Electromechanical relays Monitoring products Solid-state relays
- Limit switches Pushbutton switches Low voltage switch gear

Sensing & Safety

- Photoelectric sensors Inductive sensors Capacitive & pressure sensors
- Cable connectors Displacement & width-measuring sensors Vision systems
- Safety networks Safety sensors Safety units/relay units Safety door/guard lock switches