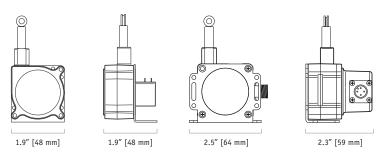
Compact String Pot • Voltage Divider Output

Linear Position to 50 inches (1270 mm) Rugged Polycarbonate Enclosure • IP67 Optional Mounting Bracket & Optional Sensor Cover w/Connector **IN STOCK for Quick Delivery!**



COMPLETE SPECIFICATIONS

Full Stroke Range Options	0-4.75, 0-12.5, 0-25, 0-50 inches	
Output Signal	voltage divider (potentiometer)	
Accuracy	±0.25 to ±1.00% (see ordering info)	
Repeatability	± 0.05% full stroke	
Resolution	essentially infinite	
Measuring Cable	0.019-in. dia. nylon-coated stainless steel	
Measuring Cable Tension	7 oz. (1,9 N) ±25%	
Maximum Cable Acceleration,	, SP1-xx 15 g	
Maximum Cable Acceleration,	, SP1-xx-3 13 g	
Enclosure Material	polycarbonate	
Sensor	plastic-hybrid precision potentiometer	
Weight, max. (includes bracke	et) .4 lbs (.19 kg)	

ELECTRICAL

Input Resistance	10K ohms, ±10%
Power Rating, Watts	2.0 at 70°F derated to 0 at 250°
Recommended Maximum Input Voltage	30 V (AC/DC)
Output Signal Change Over Full Stroke Rar	ige 94% ±4% of input voltage
Electrical Connection, SP1-xx	solder terminals
Electrical Connection, SP1-xx-3	4-pin, M12 connector

ENVIRONMENTAL

Enclosure	IP 50 (SP1-xx), IP67 (SP1-xx-3)	
Operating Temperature, SP1-xx	0° to 160°F (-18° to 70°C)	
Operating Temperature, SP1-xx-3	-40° to 160°F (-40° to 70°C)	
Vibration	up to 10 g to 2000 Hz maximum	



This compact stringpot with "voltage divider" output, provides the ultimate in ease-of-use and flexibility for measurement ranges up to 50 inches. Made of rugged polycarbonate, the SP1 fits in small spaces, doesn't need perfect alignment and ships with a stainless steel mounting bracket to let the user easily orient this sensor in just about any direction imaginable.

The SP1 comes in two different versions: one complete with a connector, mating plug and sensor cover to protect against IP67 (wet) environments and the other, a lower cost, open sensor design priced for both the budget conscious single piece user and the OEM alike.

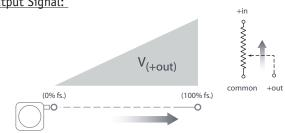
ORDERING INFORMATION

full stroke range	Part No.	Part No.	accuracy	cycle life
4.75 in (120 mm)	SP1-4	SP1-4-3	1.00%	2.5M
12.5 in (317 mm)	SP1-12	SP1-12-3	.25%	500K
25 in (635 mm)	SP1-25	SP1-25-3	.25%	500K
50 in (1270 mm)	SP1-50	SP1-50-3	.25%	250K

optional cordset 4-pin M12 connector, 13 ft (4 m), 22 AWG (.34mm²)

For all SP1-xx-3 versions, an optional convenient 13-ft, long cordset 9036810-0040 is available for short-run connections.

Output Signal:

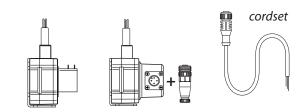


20630 Plummer Street . Chatsworth, CA 91311 tel: 800.423.5483 • +1.818.701.2750 • fax: +1.818.701.2799

measurement




Electrical Connection:



Signals +in common +out n/c

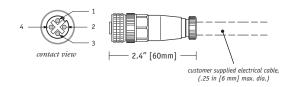
solder terminals	pin	pin - colorcode
#3 (cw)	1	1 - brown
#1 (ccw)	2	2 - white
#2 (s)	3	3 - blue
	4	4 - black

Terminal/Pin Location (SP1-xx):

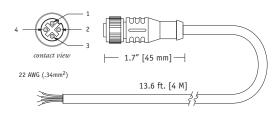


Connector/ Cordset (SP1-xx-3):

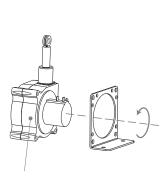
field installable connector (included)

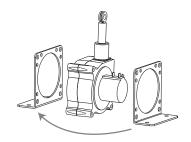


cordset, part no. 9036810-0040 (optional)



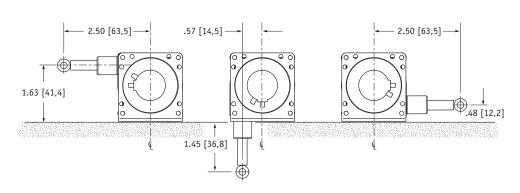
Mounting Options for SP1-xx:



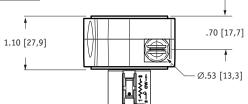


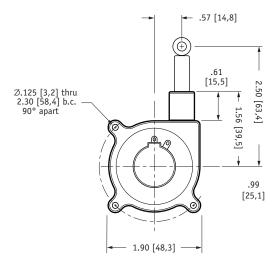
For added flexibilty, mounting bracket can easily be switched to the opposite side.

To change measuring cable direction simply remove the 3 bracket attaching screws and rotate sensor body to desired direction.

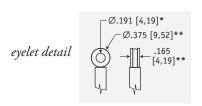


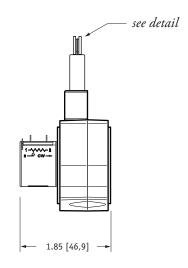
SP1-xx w/o Mounting Bracket:





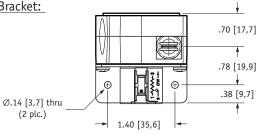
IENSIONS ARE IN INCHES [MM] rances are 0.04 IN. [1,0 MM] unless otherwise noted.

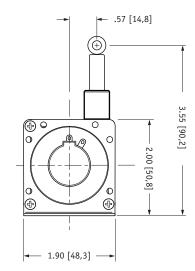




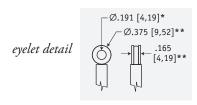
- * tolerance = +.005 -.001 [+0,1 -0,0]
- ** tolerance = +.005 -.005 [+0,1 -0,1]

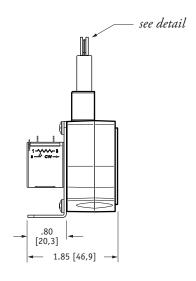
SP1-xx w/ Mounting Bracket:





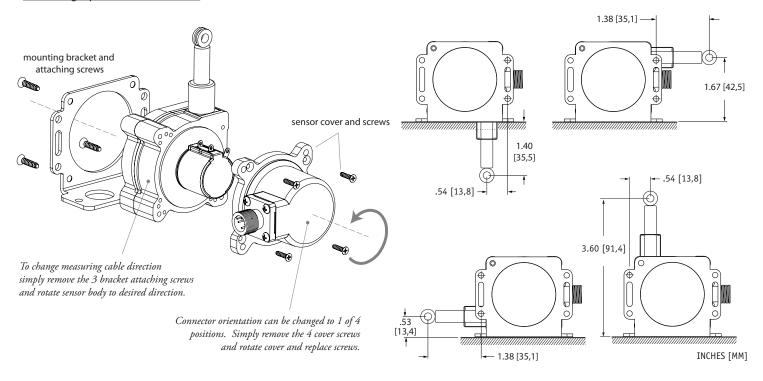
DIMENSIONS ARE IN INCHES [MM] tolerances are 0.04 IN. [1,0 MM] unless otherwise noted.



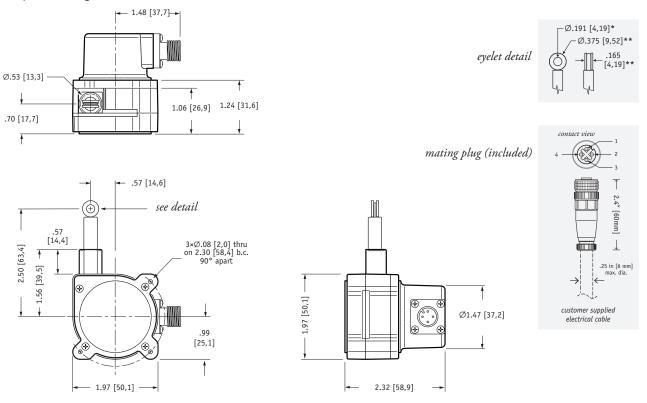


- * tolerance = +.005 -.001 [+0,1 -0,0] ** tolerance = +.005 -.005 [+0,1 -0,1]

Mounting Options for SP1-xx-3:



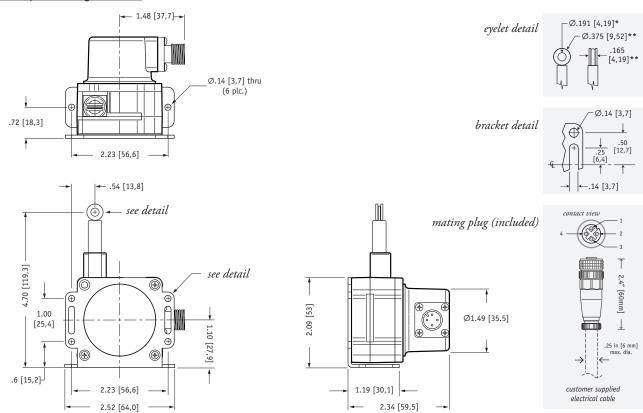
SP1-xx-3 w/o Mounting Bracket:



DIMENSIONS ARE IN INCHES [MM] tolerances are 0.04 IN. [1,0 MM] unless otherwise noted.

^{*} tolerance = +.005 -.001 [+0,1 -0,0] ** tolerance = +.005 -.005 [+0,1 -0,1]

SP1-xx-3 w/ Mounting Bracket:



DIMENSIONS ARE IN INCHES [MM] tolerances are 0.04 IN. [1,0 MM] unless otherwise noted.

version: 11.0 last updated: December 16, 2013

^{*} tolerance = +.005 -.001 [+0,1 -0,0] ** tolerance = +.005 -.005 [+0,1 -0,1]