

#### Content

Fiber Optic:

# Page Introduction

# Ordering Information opticalCON ...... 80 **Network Interconnections:** etherCON - Cable Carrier ...... 83 etherCON - Feedthrough ...... 85 Accessories ...... 87 Ordering Information etherCON - CAT6 ...... 89 Digital Interfaces (USB / IEEE / HDMI): Technical Data USB Receptacle and Patch Cable ............ 91 Ordering Information USB Receptacle and Patch Cable .. 91

 Neutrik's data connector range copes with the increasing demand of digital connections in the professional audio, broadcast and entertainment industry. Networking and computerized controls have to be equipped with reliable and rugged interconnection systems, since conventional data connectors can not meet the demanding requirements of live / rental or broadcast applications. Neutrik® early understood this trend and realized a range of ruggedized connection systems based on standard digital interconnection products like Fiber Optic and Network Interconnections as well as Digital Interfaces like USB, Firewire and now as well HDMI.

# Fiber Optic

Some years ago fiber optic has been used for speciality cabling like HD broadcast cameras only. Meanwhile digital signal and network applications in Pro Audio, Broadcast and Touring / Rental spring up like mushrooms which opens a wide range of fiber optic use.

The application depth is multiple, some examples are:

- Network (Audio, Data or DMX) transmissions with >70 m (mobile) or >100 m (installation) length, based on Pro Equipment (e.g. Mixers) offering fiber optic connections or using a fiber optic switch
- Digital HD video transmissions > 15m (e.g. DVI, HDMI or KVM projection) using fiber optic media converters
- Future prove installations eliminating bandwidth limitations
- Noise and EMI protection on Audio or Video (LED walls) applications
- Increased bandwidth especially on broadcast applications
- Signal embedding to minimize cabling efforts especially on broadcast applications with help of Pro Equipment or media converters

The trend to use connectors out of the Datacom / Computer industry for Pro Audio and Broadcast applications (RJ45 connectors) did also not stop short of fiber optic connectivity.

Conventional Datacom fiber optic connectors like ST, SC or LCs are optimized for one time permanent connection but can not meet the rough requirements of mobile applications and high mating cycles as required for the entertainment industry. By necessity used military connectors have been expensive and showed either high attenuation and return loss or no dust protection.

# **Design Criteria**

Neutrik as connectivity specialist for rough entertainment applications solved these problems when launching the opticalCON DUO fiber optic connection system in 2005. The reliable and simple concept has proven its ruggedness and low maintenance which led to a wide acceptance in the pro audio and broadcast industry. Well-known equipment manufacturers of pro equipment as well as key users in broadcast and rental / touring trust in the opticalCON DUO. It is our goal to turn it to an industry standard comparable to the widely used etherCON series.

The opticalCON system is based on LC-Duplex connectors but eliminates its weakness and guarantees a safe, dust protected and rugged connection. Being compatible to conventional LC connectors the opticalCON DUO offers the choice of using cost effective LC cables or the rugged opticalCON mobile cable assembly. This final user flexibility choosing a cost effective LC for system integration or a rugged cable for mobile applications is appreciated by OEMs.

The new opticalCON QUAD is based on the proven opticalCON DUO connection system but with 4 fiber channels it is optimized for POINT-TO-POINT interconnections. The system copes with the increasing need for fiber optic channels, offers a armoured X-TREME cable for highes reliability and helps to minimize different connection standards with an innovative TRIPLE-SPLIT 12-channel solution.





# optical CON DUO



Rugged metal housing



Cable drum



Rear LC connection



Sealing shutters



Chassis with transceiver adapter and SFP transceiver

## Cable Connector Assembly



- Ruggedized and dirt protected 2 channel fiber optic connection system
- Waterproof acc. to IP65 in mated condition
- Cable connector comes pre-assembled with a choice of several mobile field cables
- Accommodates standard optical LC-Duplex connectors
- Cable connector features rugged all metal housing and heavy duty cable retention
- Excellent dust and dirt protection due to automatic sealing shutter with silicone gasket
- Reliable Push-Pull locking mechanism
- Easy to clean, no tools required
- Cable packed in case, on drum or air spool
- Field repairable

## Chassis Connector





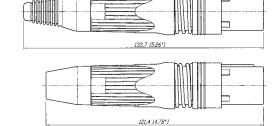
NO2-4FDW

- Suggested OEM connectors due to LC front compatability
- Accommodates standard LC connectors on the rear for simple installation
- Designed as feedthrough with automatic sealing shutter
- Shutter with silcone gasket protects optical connection from dust and dirt
- Waterproof acc. to IP65 ingress protection in mated condition
- Rubber sealing gasket (black, blue, green to identify fiber mode)
- Connection on the front side either by rugged opticalCON or standard LC connector

#### NKO2M-4S75\*







#### NO2-4FDW





#### **Transceiver Adapter**

- Eases design integration of the opticalCON chassis connectors (NO2-4FDW\*) in combination with all LC SFP transceivers
- Sealing shutter avoids transceiver soiling
- Avoids vandalism, opticalCON "protects" the transceiver



# optical CONQUAD







Sealed and rugged housing



Sealing shutter



Sealed housing



Rear LC connection

## Cable Connector Assembly

# NKO12S\* Triple-Split 12-channel cable







NO4FDW-R

- Rugged 4 channel fiber optic connection system
- For POINT-TO-POINT multichannel routing
- Innovative spherical shutter guarantees low maintenance
- Dust and water resistant according to IP65 in mated condition
- Choice of 4 and 12 channel mobile field cables
- TRIPLE-SPLIT 12 channel cable featuring 3 opticalCON QUAD connectors on both ends, allowing standardized 4-channel connectivity for multichannel POINT-TO-POINT cabling.
- opticalCON X-TREME cable for demanding applications like touring / rental or outdoor broadcast offering a cut-proof and rodent resistant double jacket glass yarn armoured cable construction.
- TRIPLE-SPLIT color coded (red, yellow, white)

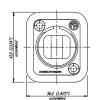
- Rugged 4 channel POINT-TO-POINT multi channel routing solution
- Laser protective metal shutter seals dust proof with twocomponent rubber gasket
- Waterproof acc. IP65 (mated), rubber sealing gasket
- Accommodates standard LC connectors on the rear for cost effective and simple installations
- Rubber sealing gasket (black, blue, green to identify fiber mode)

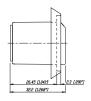
#### NKO4





#### NO4FDW-R





# Technical Data opticalCON Connectors

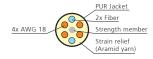
Optical		optical			calCON 4
		Cable	Chassis	Cable	Chassis
Optical connector		LC-Duplex	LC-Duplex	PC	LC-Duplex
			Feedthrough		(rear)
Fiber	M, SM PC, SM APC	•	•	•	•
Insertion loss	< 0.5 dB / connection	•	•	•	•
Mechanical					
Insertion / withdrawal force	< 45 N	•	•	•	•
Lifetime	> 1`000 cycles	•	•	•	•
Cable retention force Fiber only	> 500 N	•	-	•	-
Hybrid	> 500 N	•	-	-	-
SMPTE	> 350 N	•	-	-	-
Electrical					
Number of electrical contacts		4	4 (5)	-	-
Rated current	6 A	NKO2M-4S75*	•	-	-
	10 A (contact 1+4)	NKO2S(A)-SMPTE	* •	-	-
Contact resistance	< 7 mΩ	•	•	-	-
Insulation resistance - initial:		•	•	-	-
- after damp heat test:	> 1 GΩ	•	•	-	-
Dielectric strength	1500 V dc	•	•	-	-
Rated voltage	50 V ac	<b>●</b> <sup>1</sup>	<b>●</b> <sup>1</sup>	-	-
Material					
Shell Zinc diecast (ZnAl4Cu1)	(hard Nickel / Ruthenium plating)	•	•	•	•
Insert / Insulation	Polyamid PA 6, PBT 30% GR, PBT 50% GR	•	•	•	•
Insert colour	MM: black, SM PC: blue, SM APC: green	•	•	•	•
Contacts - male:	Brass (CuZn39Pb3)	•	-	-	-
- female:	Bronze (CuSn6)	-	•	-	-
Contact surface	Gold (gal 0.2 µm Au over 2 µm Ni)	•	•	-	-
Strain relief	POM (brass)	•	-	•	-
Bushing	ZnAl4Cu1	•	-	•	-
Boot	EPDM, rubber boot	•	-	•	-
Slit sleeve	ceramics	-	•	-	•
Environmental					
Operating temperature -25°C to +75°C	flammability UL94 HB	•	•	•	•
Solderability complies with IEC 68-2-20		•	•	_	_

# Technical Data Fiber Cables

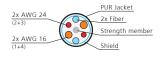
		2M	2S / 2SA	2M-4S75 2S-	-S1/2SA-S1	4M	4S / 4SA	XM	12S / 12SA
Attenuation:	@ 850 nm	3		2.5					
dB/km	@ 1300 nm	1		0.7					
	@ 1310 nm		0.5		0.45		0.5		0.5
	@ 1550 nm		0.5		0.5		0.3		0.3
Bandwidth:	@ 850 nm	500		500		600		600	
MHz-km	@ 1300 nm	500		500		1200		1200	
Х	@ 1310 nm								
	@ 1550 nm								
Refraction index:	@ 850 nm	1.468		1.482		1.468		1.468	
	@ 1300 nm	1.468		1.477		1.468		1.468	
	@ 1310 nm		1.458		1.468		1.467		1.467
	@ 1550 nm		1.458		1.468		1.467		1.467

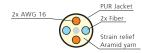
# Technical Data Mobile Cables opticalCON DUO





2M-4S75





2M / 2S / 2SA

2S-S1 / 2SA-S1

2S-S5 / 2SA-S5

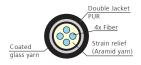
		HYBRID
2M	2S / 2SA	2M-4S75 2S-S1/2SA-S1 2S-S5/2SA-S5
Number of Fibers 2	2	2 2 2
Fiber type Multimode	Singlemode PC/APC	M S PC/APC S PC/APC
Core diameter 50 µm	9 μm	50 μm 9 μm 9 μm
Cladding diameter 125 µm	125 μm	125 μm 125 μm 125 μm
Copper wires -	-	4 x AWG 18 2 x AWG 24 2 x AWG 16
		$(0.75 \text{mm}^2)$ + AWG 16
Outer shield -	-	- Copperbraid-Tinned -
Strength member -	-	GFK Stainless Steel -
Cable retention Aramid yarn	Aramid yarn	Aramid yarn Crimp type Aramid yarn
Overal diameter 5 mm	5 mm	8.9 mm 9.2 mm 7.5 mm
Jacket PUR	PUR	PUR PVC PUR
Optical connector LC-Duplex	LC-Duplex	LC-Duplex LC-Duplex LC-Duplex
Colour black, matte	•	black, matte black, matte black, matte
Min. bending radius 4 cm	4 cm	10 cm 10 cm 8 cm
Weight 23 kg/km	23 kg/km	78 kg/km 118 kg/km 65 kg/km
Wiring A 1234 B	A 1234 B	A 1234 B A 1234 B A 1234 B

# Technical Data Mobile Fiber Cables opticalCON QUAD











	4M	4S/4SA	X4M	X4S / SA	12M	12S/12SA
Number of Fibers	4	4	4	4	12	12
Fiber type	М	S	М	S/SA	M	S
Core diameter	50 μm	9 μm	50 μm	9 μm	50 μm	9 μm
Cladding diameter	125 µm	125 µm	125 µm	125 μm	125 μm	125 µm
Copper wires	-	-	-	-	-	-
Outer shield	-	-	coated glass yarn	coated glass yarn	-	-
Strength member	-	-	-	-	-	-
Cable retention	Aramid yarn	Aramid yarn	Aramid yarn	Aramid yarn	Aramid yarn	Aramid yarn
Overal diameter	5.8 mm	5.8 mm	9.2 mm	9.2 mm	8.2 mm	8.2 mm
Jacket	PUR	PUR	PUR	PUR	PUR	PUR
Optical connector	LC-Duplex	LC-Duplex	LC-Duplex	LC-Duplex	LC-Duplex	LC-Duplex
Colour	black, matte	black, matte	black, matte	black, matte	black, matte	black, matte
Min. bending radius	5 cm	5 cm	10 cm	10 cm	9 cm	9 cm
Weight	31 kg/km	31 kg/km	79 kg/km	79 kg/km	76 kg/km	76 kg/km
Wiring						
	B d B A	AabB	AabB	AabB	AabB	BdsA

# Ordering Information

## **Coding of Mobile Cables**

Find a convenient opticalCON part number generator on www.neutrik.com



www.neutrik.com			Cal	ble	Plat	ting		Pa	cka	gin	g		С	able	leng	th [n	n]
		fi	ber	copper	hard Nickel	Ruthenium	0	1	2	3	3F	4	0	1	2	3	4
	2-channel PUR Jacket 2x Fiber		M C)	-	•	•	•	•	•	•	•	•	< 2000	< 30	< 150	< 300	< 900
	Strain relief (Aramid yarn)	2S (PC)	2SA (PC)	-	•	•	•	•	•	•	•	•	< 2000	< 30	< 150	< 300	< 900
ON DNO	HYBRID M PUR Jacket 2x Fiber Strength member Strain relief (Aramid yarn)		M C)	- 4S75	•	•	•	•	-	•	-	•	< 2000	<30	-	< 75	<200
opticalCON	SMPTE PUR Jacket 2x AWG 24 (2+3) Strength member Shield Shield	2S (PC)	2SA (APC)	- S1	•	•	•	•	-	•	-	•	< 2000	< 30	-	< 75	<200
	Low Voltage Hybrid SM PUR Jacket 2x AWG 16 2x Fiber Strain relief Aramid yarn	2S (PC)	2SA (APC)	- S5	-	•	•	•	-	•	-	•	< 2000	< 30	-	< 150	<450
	4-channel PUR Jacket 4x Fiber	4	М	-	-	•	•	•	•	•	1)	•	< 2000	< 30	< 150	< 300	< 900
QUAD	Strain relief (Aramid yarn)	4S (PC)	4SA (APC)	-	-	•	•	•	•	•	1)	•	< 2000	< 30	< 150	< 300	< 900
	4-channel X-treme Double Jacket PUR 4x Fiber		1M (C)	-	-	•	•	•	-	•	1)	•	< 2000	< 30	-	< 75	< 200
alco	Coated Strain relief (Aramid yarn)	X4S (PC)	X4SA (PC)	-	-	•	•	•	-	•	1)	•	< 2000	< 30	-	< 75	< 200
opticalCON	12-channel PUR Jacket 12x Fiber	12 (P	2M (C)	-	-	•	•	-	-	•	1)	•	< 2000	-	-	< 150	< 400
0	Strain relief (Aramid yarn)	12S (PC)	12SA (APC)	-	- 1	•	•	-	-	•	1)	•	< 2000	-	-	< 150	< 400

1) ... Male-Female assembly on request; PC ... physical contact; APC ... angled physical contact;

#### **Packaging**

0 ... Airspool

1 ... opticalCON Case

2 ... Drum Schill GT310

3 ... Drum Schill GT380 3F (male-female) 4 ... Drum Schill HT582













Chassis Connectors	Colour	Plating	Fiber	Solder contacts	Shell ground contact
NO2-4FDW	*	hard Nickel	2	4	-
NO2-4FDW-R	*	Ruthenium	2	4	-
NO2-4FDW-1	*	hard Nickel	2	4	1
NO2-4FDW-1-R	*	Ruthenium	2	4	1
NO4FDW-R	*	Ruthenium	4	-	-

 $<sup>^{\</sup>star}$  ... Coloured labeling to indicate the fiber mode included (black: M, blue: S PC, green: S APC)

# Ordering Information

#### Accessories











NAO2S-4S75W

NAO4MW

NAO2SA-SFP-LC

opticalCON with transceiver adapter and SFP tranceiver

Breakout cable NKO\*-BO\*

NA023-4373W	NAOHWW	NAOZJA-JII-EC	and 311 tranceiver	Diedko	out cable NKO -bo
Coupler	Colour (fiber mode)	Plating	Fiber	Copper wire	
NAO2M-4S75W	black	black	2 x LC-Duplex Multimode PC	4 x 0.75 mm <sup>2</sup>	<u>M</u>
NAO2S-4S75W	blue	black	2 x LC-Duplex Singlemode PC	4 x 0.75 mm <sup>2</sup>	234
NAO2SA-4S75W	green	black	2 x LC-Duplex Singlemode APC	4 x 0.75 mm <sup>2</sup>	<b>B</b>
NAO4MW	black	black	4 x Multimode PC	-	<b>M</b>
NAO4SW	blue	black	4 x Singlemode PC	-	<u>а</u>
NAO4SAW	green	black	4 x Singlemode APC	-	<b>B</b>
Transceiver Ac	dapter				
NAO2M-SFP-LC	grey Tı	ransceiver Adapter conr	nects opticalCON chassis (NO2-4FD	OW*) and multimode	LC SFP transceiver
NAO2S-SFP-LC	blue Ti	ransceiver Adapter con	nects opticalCON chassis (NO2-4FD	OW*) and singlemode	LC SFP transceiver

#### **Accessories and Assembly Tools**



NAO2SA-SFP-LC



green













SCNKO NDO

NDO

SCNKO

SCDP-\*

SCDR

SCDX

CRNKO-\*

FOCD-SFM-125

FOCD-CLETOP-S-B

SCDP-\*

CRNKO-\* dummyPLUG for opticalCON chassis connector Dirtprotection for opticalCON cable connector

Colour coding spring (\*: 2- red, 4- yellow)

D-Size sealing gaskets, colour coding for fiber mode and 12-channel split cable (\*: 0- black, 2- red, 4- yellow, 5- green, 6- blue, 9- white)

Rear end protection cover for D-size chassis connectors

Hinged cover seals D-size chassis connectors, IP42 rated

Fiber optic cleaning device for chassis connectors

Fiber optic cleaning device for cable connectors

FOCD-SFM-125 FOCD-CLETOP-S-B SCDX

Transceiver Adapter connects optical CON chassis (NO2-4FDW\*) and singlemode APC LC SFP transceiver

LC emergency repair for opticalCON DUO

opticalCON connector Field assembly

(find more details on www.neutrik.com)

## D-shape Z-panels






NZPF1RU	Panel frame 1RU opticalCON	NZPFBP	Panel frame blind plate
NZPF3RU	Panel frame 3RU opticalCON	NZP1RU	Panel1RU D-shape housing
NZPFD	Panel frame plate opticalCON		(find more details on www.neutrik.com)

## Breakout boxes

NO4SBB1-2	opticalCON QUAD breakout box: 1 x NO4FDW-R to 2 x NO2-4FDW-R, S (channel A connected)
NO4SABB1-2	opticalCON QUAD breakout box: 1 x NO4FDW-R to 2 x NO2-4FDW-R, SAPC (channel A connected)
NO4MBB1-2	opticalCON QUAD breakout box: 1 x NO4FDW-R to 2 x NO2-4FDW-R, M (channel A connected)
NO4SBB1-4	opticalCON QUAD breakout box: 1 x NO4FDW-R to 4 x NO2-4FDW-R, S (channel A connected)
NO4SABB1-4	opticalCON QUAD breakout box: 1 x NO4FDW-R to 4 x NO2-4FDW-R, SAPC (channel A connected)
NO4MBB1-4	opticalCON QUAD breakout box: 1 x NO4FDW-R to 4 x NO2-4FDW-R, M (channel A connected)



NO4SBB1-4



Example of etherCON RJ45 Data Connector.

etherCON chassis overview						
	Class D Fastethernet 10/100 Base-T	<b>CAT 5e</b> Gigabit 1000 Base-T	CAT 6 10 Gigabit (IP65)			
PCB mount	NE8FAV NE8FBV NE8FDV NE8FAH NE8FBH*	NE8FDH-C5E				
IDC		NE8FAV-Y* NE8FDV-Y*	NE8FDY-C6			
Feedthrough		NE8FDP NE8FF				

## Ruggedized RJ45 Data Connector

etherCON provides solutions for data transfer in harsh and demanding applications. These connectors are especially applicable for Ethernet networking in audio, commercial, entertainment, live stage production, DMX lighting, industrial and outdoor internet access environments.

The etherCON series offers male cable carriers, assembled female receptacles, feedthrough jacks, cable coupler and shielded versions with or without illumination possibilities by LEDs. The male cable end offers a rugged diecast metal shell as a carrier for pre-assembled RJ45 plugs, which does not require the re-termination of the cable assembly. Female chassis receptacles are based on the current Neutrik "A & B" series as well the "D" series of XLR receptacles with secure latching system - a feature not found on other RJ45 receptacles. Terminations include horizontal and vertical PCB mount or IDC. Colour coding is available for both the cable carriers and the receptacles for ease of identification.

Ingress protection of IP54 is achived on the CAT 5 version by assembling the waterproof kit SE8FD while CAT 6 versions are IP65 rated as standard.

Neutrik etherCON receptacles comply with CAT 6, CAT 5e (IDC versions) or Class D (PCB versions), shielded or unshielded according to TIA / EIA 568B and ISO / EC 11801 standard.





Rugged diecast shell

Colored coding Bushing

# Cable Carriers

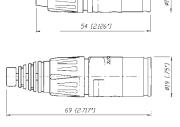




NE8MC-1 + BSE2

- The RJ45 system for harsh and demanding environment
- Cable connector carrier accepts the most common RJ45 plugs
- Cable carrier has rugged diecast shell and unique chuck type strain relief
- NE8MC-1 version with weatherproof Collinox plating and O-ring gasket
- Protects Ethernet connections in a variety of commercial type applications and is designed to prevent breakage of the fragile components of standard RJ45 connectors
- Cable carrier does not include RJ45 plug

NE8MC



NE8MC-1









Vertical PCB



**IDC** Terminals

# Receptacles















NE8FAV + ACRF-2

NE8FBH

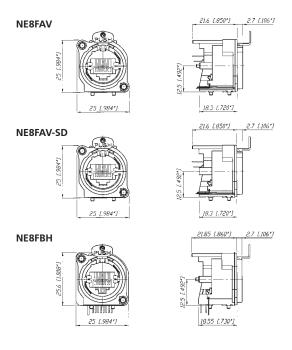
NE8FAV-YK

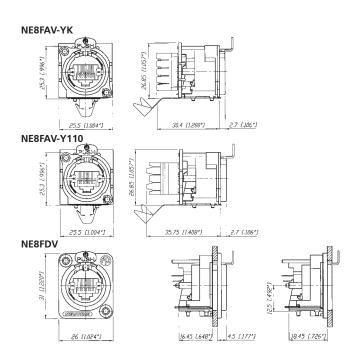
NE8FDV

NE8FDV-Y110-B

NE8FDH-C5E

- "A / B" and "D" sized receptacles available in vertical and horizontal PCB or IDC terminations
- Accommodates NE8MC carriers or any standard RJ45 Plug
- D-versions with unified metal flange equal to "D" series-XLR, speakON, powerCON and BNC Bulkhead
- Receptacles comply with Class D (PCB versions) or CAT 5e (IDC versions and NE8FDH-C5E) according to TIA / EIA 568B and ISO / IEC 11801 standard
- D-version mountable from the front or rear of the panel
- Version with screw domes to fix connector onto PCB securely (NE8FAV-SD)







Completely closed housing



Light pipe



NE8FDP rear side



Locking latch

# Shielded & Lighted



NE8FBH-S



NE8FBH-LED

# Feedthrough




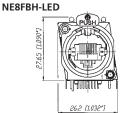


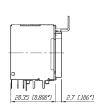


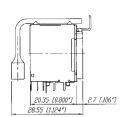
- Comprehensive shielding granted by completely closed metal housing
- Improves EMC performance of appliance even in unmated condition
- Lighted version offers in addition various illuminating indication possibilities by means of two separate light pipes
- Light pipes illuminated by standard 3 mm LEDs to be mounted on PCB by customer
- Feedthrough as panel mount receptacle and as cable coupler
- NE8FDP feedthrough connector in D series housing for use in patchfields - rear side accommodates standard RJ45 plug
- NE8FF coupler (adapter) for cable to cable mating use with NE8MC carriers or any standard RJ45 plugs

#### **NE8FBH-S**






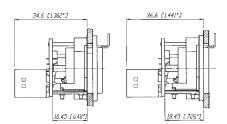


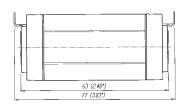


#### NE8FDP









# Technical Data

Specification		NE8MC* Cable Con.	NE8FA/B* (A + B Series)	NE8FD* (D Series)
Electrical				
Number of contacts		_ 1)	8	8
Rated current per contact	< 1.5 A	_ 1)	•	•
Rated voltage	< 50 V ac	<b>-</b> 1)	•	•
Contact resistance	$<$ 10 m $\Omega$	_ 1)	•	•
Insulation resistance	> 500 MΩ	_ 1)	•	•
Dielectric strength	> 1`000 V ac rms	_ 1)	•	•
Frequency bandwidth	1 - 100 MHz	_ 1)	•	•
Transmission class acc. TIA / E	EIA 568B or IEC 11801 CAT 5e	_ 1)	•	<ul> <li>NE8FDH-C5E</li> </ul>
	Class D - 1)	PCB Versions	PCB Versions	NE8FDV
Mechanical				
Retention method	latch lock	•	•	•
Life time (mating cycles)	> 1`000 mating cycles	•	•	•
	> 200 mating cycles	-	-	SE8FD
Insertion / withdrawal force	≤ 20 N	•	•	•
Cable O.D. range	3.5 - 8 mm	•	-	-
Wire size	AWG 26 - 20	_ 1)	NE8*-Y*	NE8*-Y*
Panel thickness	max. 3 mm / 0.12"	-	•	4 mm / 0.16"
Material				
Housing	PBT D202G30	-	•	•
	Zinc diecast (ZnAlCu1, gal Ni / bl (	Cr / Collinox) •	-	-
B / D-flange	Zinc diecast (ZnAlCu1, gal Ni / bl		•	•
Strain relief clamp	POM	•	-	-
	CuZn35Pb2, Tin plated	-	NE8*-Y*	NE8*-Y*
Contacts	Bronze (CuSn6)	_ 1)	•	•
Contact surface	Au (gal 0.2 μm over Ni plating)	_ 1)	•	•
Locking Element	Ck 67 steel, treated	-	•	•
Bushing	Polyamide (PA 6 15% GR)	•	-	-
Boot	Polyamide (PA 6)	•	-	-
Sealing gasket	EPDM	-	-	SE8FD
Environment				
Operating Temperature	-30°C to +80°C	•	•	•
	-20°C to +60°C	-	-	SE8FD
Protection class	IP54	-	-	SE8FD
Flammability	UL94V-0	UL94 HB	•	•
Solderability complies with IE	EC 68-2-20	-	PCB Version	PCB Version
Mating screw Colour coding		-	A screw	E screw

<sup>1)...</sup>Specs depend on type of RJ45 plugs used

# Ordering Information

# **Ordering Information**

#### **Cable Connector**

NE8MC	Cable housing with chuck and bushing (two antikink boots, one up to 5 mm and one up to 8 mm cable O.D.) (standard bushing in black, 9 different coding colours on request)
NE8MC-B	Black chromium housing with chuck and bushing (two antikink boots, one for 5 mm and one for 8 mm cable O.D.) (standard bushing in black, 9 different coding colours on request)
NE8MC-1	Cable housing with chuck and X-series bushing, Collinox plating and O-ring gasket (perfect for waterproof applications) (standard bushing in black, 9 different coding colours on request)
NE8MC-B-1	Black chromium housing with chuck and X-series bushing (standard bushing in black, 9 different coding colours on request)
IMPORTANT.	Cable connectors do not include R145 plug. R145 cable assembly must be provided by end-user!

Receptacle	A-shape (all plastic)	B-shape (Nickel ring)	D-shape
II ' LIDOD	NIFOFALL	NEOFRII	
Horizontal PCB	NE8FAH	NE8FBH	
Vertical PCB	NE8FAV	NE8FBV	NE8FDV
Vertical PCB with additional screw domes	NE8FAV-SD**		
IDC terminals	NE8FAV-YK **		NE8FDV-YK **
IDC 110 punch down terminals	NE8FAV-Y110 **		NE8FDV-Y110 **
Horizontal PCB with metal housing (shielded)		NE8FBH-S	
Horizontal PCB in CAT5e			NE8FDH-C5e
Horizontal PCB with metal housing and light pipe		NE8FBH-LED	
** includes 2 mounting screws			

## Feedthrough

NE8FDP Receptacle (includes 2 mounting screws)

NE8FF Coupler

#### Accessories



A-Screw	Mounting screw for A / B -shape (black self-tapping PLASTITE® screw 2.9 x 8, panhead)
E-Screw	Mounting screw for D-shape (black self-tapping PLASTITE® screw 2.9 x 12, countersunk)
E-Screw-Ni	Mounting screw for D-shape (Nickel self-tapping PLASTITE® screw 2.9 x 12, countersunk)
ACRF-*	Coloured coding rings for A-shape receptacles (Box of 100 pcs.)
BSE-*	Coloured boot for cable connector carrier (Box of 100 pcs.)
BSX-*	Coloured bushing for NE8MC-1 and NE8MC-B-1 cable connectors
DSS-*	Lettering plate for D series, coloured plastic
NZP1RU	Panel1RU D-shape housing
SCDP-*	D-Size sealing gaskets, colour coding (*: 0- black, 2- red, 4- yellow, 5- green, 6- blue, 9- white)
SCDX	Hinged cover seals D-size chassis connectors, IP42 rated
	*: 0 - Black, 1- Brown, 2 - Red, 3 - Orange, 4 - Yellow, 5 - Green, 6 - Blue, 7 - Violet, 8 - Grey, 9 - White

## Waterproof kit for etherCON D-Series



SE8FD Waterproof kit, IP 54, consists of push, gasket, frontplate

Suitable for all NE8FD\*, perfect in combination with NE8MC-1 (with Colinox plating and sealing gasket)

# etherCONCAT6





D-shape metal shell

Closed shielding



Push Pull locking



IP65 in mated condition

# CAT6 Receptacles

# CAT6 Patch Cable





NE8FDY-C6

NE8FDY-C6-B

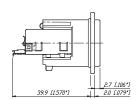


• CAT6 compliant - data rate up to 10 GBit/s

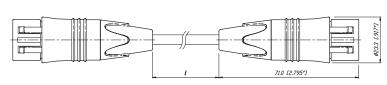
- IP 65 rated with dust and waterproof resistant sealing
- Push Pull mating design provides secure locking system
- Shielded system high noise immunity and EMI protection
- IDC contacts offer gas-tight termination
- Ready made patch cables with rugged diecast cable carrier and unique chuck-type strain relief

# NE8FDY-C6

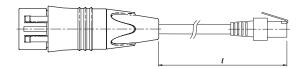




#### NKE6S-\*



#### NKE6S-\*-WOC



## Design Criteria

The ruggedized RJ45 CAT6 connection system, provides solutions for high bandwidth data transfer in harsh and demanding environments. This series offers additional headroom for high performance Fast Ethernet 100BaseT and Gigabit Ethernet 1000BaseT connectivity in audio, lighting, live stage and industrial environments and even guarantees to be prepared for future 10 Gbit applications (true CAT6). The etherCON CAT6 series offers a D-shape panel connector with metal housing and secure latching system. Tool-free IDC termination makes cable assembly easy and fast. The preassembled CAT6 patch cables use a shielded S/FTP cable with cable plug carrier offering a robust metal shell and Push-Pull locking system. Integrated sealing rings make the system dust and waterproof to IP 65 rating.

#### Features & Benefits:

- CAT6 performance fast data transmission and high bandwidth applications
- CAT6 specifications according TIA / EIA 568B, ISO / IEC 11801, EN 50173
- Shielded system high noise immunity and EMI protection
- Push Pull mating secure and proven locking system
- D-shape metal panel connector
- Ground lead jumper on panel connector with selectable grounding option
- IDC termination without tool
- Ready made patch cables with rugged cable carrier and unique chuck-type strain relief
- Dust and waterproof according IP 65

#### Technical Data

Electrical	Receptacle	Patch cable	Materials	Receptacle	Patch cable
	_	_		"	_, ,,
Number of contacts	8	8	Housing	Zinc diecast	Zinc diecast
Rated current per contact	1.5 A	1.5 A	Adapter	Polyamide PA 6	Polyamide PA 6
TIA / EIA rating	CAT6	CAT6	Strain relief clamp	-	POM
Input to output resistance	$<$ 200 m $\Omega$	$<$ 200 m $\Omega$	Contacts	Bronze CuSn	Bronze CuSn
Insulation resistance	$>$ 500 M $\Omega$	> 500 MΩ	Contact surface	Gold	Gold
Dielectric strength	1 kV dc	1 kV dc	Bushing	-	PU / PA
NEXT (250 MHz)	48.7 dB	48.7 dB			
Attenuation (250 MHz)	0.1 dB				

Mechanical		Environmental	
Retention method	Push-Pull	Operating temperature	-10°C to +60°C
Life time (mating cycles)	> 1`000	Storage temperature	-40°C to +70°C
Wire size	0.5 - 0.65 mm (AWG 24 - AWG 22)	Flammability	UL94HB
Stranded wire	AWG 26/7 - 22/7	Protection class	IP 65

## Ordering Information

Patch	Cable
rattii	Cable

NKE6S-*	Standard lengths: 0.5, 1, 2, 3, 5, 10, 30 m
NKE6S-*-WOC	Equipped on one side with metal shell, standard lengths: 0.5, 1, 2, 3, 5, 10, 30 m
	Custom length in meter steps on request

#### Receptacle

NE8FDY-C6	etherCON CAT6 with Nickel D-shell
NE8FDY-C6-B	etherCON CAT6 with Black Chrome D-shell

## Accessories

Accessories see page 87

# USB Adapter



D-shape metal housing



USB type B



Push Pull locking





USB type B

# USB Receptacle



NAUSB-W

# **USB** Patch Cable

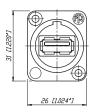


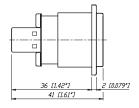
NKUSB-\*

- USB 2.0 gender changer type A-B (B-A)
- Ideal for audio networking and integration of computerbased equipment into audio systems
- Lockable connection and water protection if mated with Neutrik USB cable NKUSB-\*
- Optional screen to chassis grounding
- Reversible insert offering type A or B on front or rear end
- Universally accepted standard D-shape housing

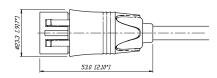
- USB 2.0 compliant data rate up to 480 MBit/s
- Dust and water resistant sealing in combination with NAUSB-W\*
- Push Pull mating design provides secure locking system if mated with NAUSB-W\*
- Shielded connection high noise immunity and EMI protection
- Ready made patch cables (1m, 3m and 5m) with removable rugged diecast cable carrier
- Mates with conventional USB receptacles if cable carrier is removed

#### NAUSB-W





#### NKUSB



# USB Adapter

# Technical Data

Mechanical and Electrical	Receptacle	Patch Cable
Conform with USB 2.0 Standard	•	•

Material			
Shell	Zinc diecast (ZnAl4Cu1)	•	•
Shell plating	Nickel or black Chrome	•	Nickel
Insert		PBTP 15% GR	PVC
Contacts	Brass (CuZn39Pb3)	•	•
Contact finish	Gold	•	•

Environmental			
Operating temperature	-25°C to +85°C	•	•
Flammability	UL94 V-0	•	•

# Ordering Information

Chassis	
NAUSB-W NAUSB-W-B	USB A – USB B Adapter (reversible), sealing ring, optional grounding, nickel housing USB A – USB B Adapter (reversible), sealing ring, optional grounding, black housing
Patch Cable	
NKUSB-*	USB 2.0 cable with overmolded flex relief and metal cable carrier, standard lengths: 1, 3, 5 m

# Accessories









DSS-*	Lettering plate for D series, coloured plastic (*: 0-Black, 1-Brown, 2-Red, 3-Orange, 4-Yellow, 5-Green, 6-Blue, 7-Violet, 8-Grey, 9-White)
SCM	Plastic sealing cover to protect the Firewire connectors against dust and moisture.
SCDP-*	D-Size sealing gaskets, colour coding (*: 0- black, 2- red, 4- yellow, 5- green, 6- blue, 9- white)
SCDX	Hinged cover seals D-size chassis connectors, IP42 rated
NZP1RU	Panel1RU D-shape housing

# HDMI Adapter



D-shape metal housing



HDMI 1.3a receptacle



Push Pull locking



HDMI 1.3a

# HOH-DEFINITION MULTIMEDIA INTERFACE

# **HDMI** Receptacles





NAHDMI-W

- Audio / Video interface to transmit any digital TV and PC Video format including high-definition video (HDTV).
- HDMI 1.3a feedthrough adapter with 19-pole HDMI receptacle at both ends
- Optional screen to chassis grounding
- Universally accepted standard D-shape housing

## **HDMI Patch Cable**

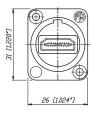


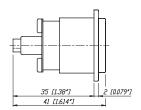


NKHDMI-\*

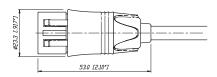
- HDMI 1.3a data rate up to 3.5 GBit/s
- Push Pull mating design provides secure locking system if mated with NAHDMI-W\*
- Shielded connection high noise immunity and EMI protection
- Ready made patch cables (1m, 3m and 5m) with removeable rugged diecast cable carrier
- Mates with conventional HDMI receptacles if cable carrier is removed
- Dust and water resistant sealing in combination with NAHDMI-W\*

#### NAHDMI-W





#### NKHDMI-\*



# Firewire Adapter







IEE 1394 receptacle

# Firewire Receptacle

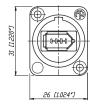


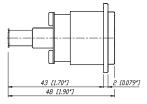


NA1394-6-W

- Ideal for audio networking and integration of digital equipment into audio systems
- Firewire feedthrough adapter with 6-pole IEEE 1394receptacle at both ends
- Optional screen to chassis grounding
- Universally accepted standard D-shape housing

#### NA1394-6-W





# HDMI and Firewire Adapter

## Technical Data

Mechanical and Electrical	HDMI Receptacle	HDMI Patch Cable	Firewire
Conform with Standards	HDMI 1.3a	HDMI 1.3a	IEEE

Shell	Zinc diecast (ZnAl4Cu1)	•	•	•
Shellplating	Nickel or black Chrome	•	•	•
Insert		ABS	Nickel	PBTP 15% GR
		-	PVC	-
Contacts	Brass (CuZn39Pb3)	•	•	•
Contact finish	Gold	•	•	•

Е	n	٧	i	r	0	n	m	е	n	t	а	I

Operating temperature	-25°C to +85°C	•	•	•
Flammability	UL94 V-0	•	•	•

# Ordering Information Firewire

NA1394-6-W	6-pole Firewire Adapter (IEEE 1394), sealing ring, optional grounding, nickel housing
NA1394-6-W-B	6-pole Firewire Adapter (IEEE 1394), sealing ring, optional grounding, black housing

# Ordering Information HDMI

## Chassis

NAHDMI-W	HDMI – HDMI Adapter, sealing ring, optional grounding, nickel housing
NAHDMI-W-B	HDMI – HDMI Adapter, sealing ring, optional grounding, black housing

#### Patch Cable

NKHDMI-\* HDMI 1.3a cable with overmolded flex relief and metal cable carrier, standard lengths: 1, 3, 5 m

#### Accessories











DSS-*	Lettering plate for D series, coloured plastic
SCM	Plastic sealing cover to protect the Firewire connectors against dust and moisture.
SCDP-*	D-Size sealing gaskets, colour coding (*: 0- black, 2- red, 4- yellow, 5- green, 6- blue, 9- white)
SCDX	Hinged cover seals D-size chassis connectors, IP42 rated
N7P1RU	Panel 1 RU D-shape housing

<sup>\*: 0 -</sup> Black, 1- Brown, 2 - Red, 3 - Orange, 4 - Yellow, 5 - Green, 6 - Blue, 7 - Violet, 8 - Grey, 9 - White