

Accessories Multimode Relay MT

- Snap-on mounting on DIN-rail
- Screw mounting
- Pozidrive screws with rising clamp terminals
- Logical layout of input-/output connections
- White marking area
- Din-rail sockets and accessories: RoHS compliant (Directive 2002/95/EC)

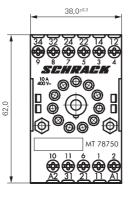


MT DIN-rail sockets with screw-type terminals

MT 78 750 MT3 DIN-rail socket with screw-type terminals, 11-pin MT 78 755 MT2 DIN rail socket with screw type terminals, 8-pin

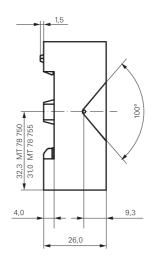
MT 78 760 MT3 DIN-rail socket with screw-type terminals, 11-pin



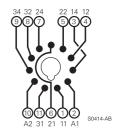


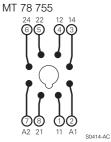
S0311-BA

38 0±0,3

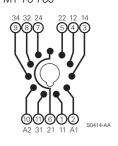


MT 78 750



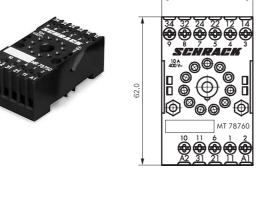


MT 78 760

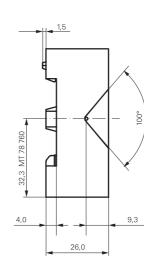




F0103-A



S0311-BB



Datasheet Rev. HC1 Issued 2008/03 www.tycoelectronics.com www.schrackrelays.com Dimensions are in mm unless otherwise specified and are shown for reference purposes only. Product specification according to IEC 61810-1. Product data, technical parameters, test conditions and processing information only to be used together with the 'Definitions' at schrackrelays.com in the 'Schrack' section.

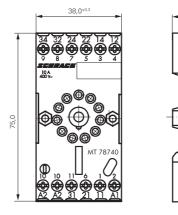
Specifications subject to change.

Accessories Multimode Relay MT (Continued)

26.0

S0366-A

MT 78 740 MT3 DIN-rail socket with screw-type terminals, 11-pin MT 78 745 MT2 DIN rail socket with screw type terminals, 8-pin



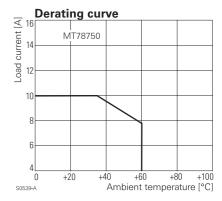
- Socket system MT 78 740 and MT 78 745
- 8/11 pin socket for MT2 / MT3
 Double A2 screw for simple further connection of coil supply

Approvals

F0200-A

REG.-Nr. 6182, CRUIS E135149

Technical data	MT 78 750/755/760/740/745
Rated current	10 A
Rated voltage / max.switching voltage AC	240/400 VAC
Dielectric strength coil-contact circuit	2500 Vrms
open contact circuit	1500 V _{rms}
adjacent contact circuits	2500 Vrms
Clearance / creepage coil-contact circuit	≥ 2.8/4 mm
Material group of insulation parts	≥ Illa
Insulation to IEC 60664-1	
Type of insulation coil-contact circuit	basic
open contact circuit	functional
adjacent contact circuits	basic
Rated insulation voltage	250 V
Pollution degree	2
Rated voltage system	230/400 V
Overvoltage category	
RoHS - Directive 2002/95/EC	
DIN-rail sockets and retainers:	compliant
Degree of protection DIN 40050	IP20
Ambient temperature range	-20+80°C
Terminals	screw
Terminal screw torque acc. IEC 61984	0.5 Nm
max.	0.7 Nm
Wire cross section	
single wire	2 x 2.5 mm ²
fine wire	2 x 2.5 mm ²
with bootlace crimp (DIN 46228/1)	2 x 1.5 mm ²
Insertion cycles	A (10)
Max. Insertion Force total	100 N
Mounting distance	0, dense packing
Weight MT 78 750/760	54 g
MT 78 755	47 g
MT 78 740	62 g
MT 78 745	56 g
Packaging unit	25 pcs



DIN-rail sockets with screw-type terminals

lype		Part Number
MT 78 750	DIN-rail socket with screw-type terminals 11-pin	1415035-1
MT 78 755	DIN-rail socket with screw-type terminals 8-pin	3-1415035-1
MT 78 760	DIN-rail socket with screw-type terminals 11-pin	8-1415034-1
MT78 740	DIN-rail socket with screw-type terminals, 11-pin	8-1393163-3
MT78 745	DIN-rail socket with screw-type terminals, 8-pin	8-1393163-4

Datasheet Rev. HC1 Issued 2008/03 www.tycoelectronics.com www.schrackrelays.com Dimensions are in mm unless otherwise specified and are shown for reference purposes only. Product specification according to IEC 61810-1. Product data, technical parameters, test conditions and processing information only to be used together with the 'Definitions' at schrackrelays.com in the 'Schrack' section.

Specifications subject to change.

Accessories Multimode Relay MT (Continued)

Accessories for MT 78 750, MT 78 755, MT 78 760, MT 78 740, MT 78 745

Accessines		,
Туре		Part Number
MT 28 800	Metal retaining clip MT	8-1393163-0

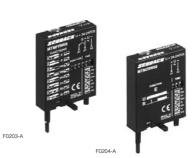
LED and Protection modules for MT 78 740, MT 78 745		
Туре		Part Number
MTM T0 0A0	Protection diode 1N4007 (A1+, A2-)	7-1393163-6
MTM U0 524	RC-network 624 VAC	7-1393163-7
MTM U0 730	RC-network 110230 VAC	7-1393163-8
LED		
MTM L0 024	red LED 24 VAC / VDC	7-1393163-4
MTM G0 024	green LED 24 VAC / VDC	6-1419149-6
MTM L0 730	red LED 110230 VAC / VDC	7-1393163-5
MTM G0 730	green LED 110230 VAC / VDC	6-1419149-7



F0202-A

Function modules for MT 78 740, MT 78 745		
Туре		Part Number
MTM Z0 W00	Delay ON	7-1393163-9
MTM F0 W00	Multifunction	7-1393163-3

Technical data - Function modules	
Nominal voltage	24240 VDC / VAC
Mains frequency	4863 Hz
Precision of time setting	+ 0,5 %
Readiness for repetition	≤ 0,5 % or 5 ms
Influence of temperature	≤ 0,1 %/°C
Time range switchable	0,05s240h in 8 ranges
RoHS - Directive 2002/95/EC	compliant as per product date code 0515
Ambient temperature	-25+55 °C



Function modules for MT 78 740, MT 78 745	
Function	
Delay ON	U/t
Delay OFF	U/t
single shot leading edge	U/t S R
single shot trailing edge	U/t
Delay ON triggerd by signal contact	U/t
single shot	U/t
flasher starting with pause	U/t
flasher starting with pulse	U/t

Datasheet Rev. HC1 Issued 2008/03 www.tycoelectronics.com www.schrackrelays.com Dimensions are in mm unless otherwise specified and are shown for reference purposes only. Product specification according to IEC 61810-1. Product data, technical parameters, test conditions and

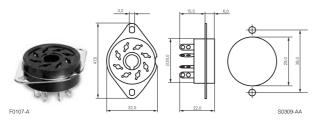
processing information only to be used together with the 'Definitions' at schrackrelays.com in the 'Schrack' section.

Specifications subject to change.

Accessories Multimode Relay MT (Continued)

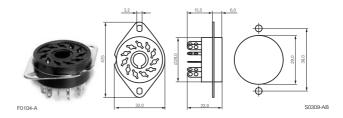
MT sockets for PCB and with solder terminals MT 78 602/603/612/613

MT 78 612 Socket 8-pin with solder terminals



MT 78 602 Socket 8-pin with PCB terminals

MT 78 613 Socket 11-pin with solder terminals



MT 78 603 Socket 11-pin with PCB terminals



F0105-A

Technical data	MT 78 602/603/612/613	
Rated current	10 A	
Rated voltage / max.switching voltage AC	240/400 VAC	
Dielectric strength coil-contact circuit	2500 V _{rms}	
open contact circuit	1500 V _{rms}	
adjacent contact circuits	2500 V _{rms}	
Clearance / creepage coil-contact circuit	≥ 2.8/4 mm	
Material group of insulation parts	≥ Illa	
Insulation to IEC 60664-1		
Type of insulation coil-contact circuit	basic	
open contact circuit	t functional	
adjacent contact cir	rcuits basic	
Rated insulation voltage	250	
Pollution degree	2	
Rated voltage system	230/400	
Overvoltage category	III	
RoHS - Directive 2002/95/EC		
MT 78 602, MT 78 603	compliant as per product date code 0517	
MT 78 612, MT 78 613	compliant as per product date code 0543	
Degree of protection DIN 40050	IP20	
Ambient temperature range	-40+70°C	
Terminals	pcb, solder teminals	
Insertion cycles	A (10)	
Max. Insertion Force total	100 Ń	
Mounting distance	0, dense packing	
Resistance to soldering heat	270°C / 10 s	
Weight	7 g	
Packaging unit	25 pcs	

Sockets with solder and PCB terminals		
Туре		Part Number
MT 78 612	Socket 8-pin with solder terminals	7-1415043-1
MT 78 613	Socket 11-pin with solder terminals	8-1415043-1
MT 78 602	Socket 8-pin with PCB terminals	9-1415043-1
MT 78 603	Socket 11-pin with PCB terminals	1415044-1

Rev. HC1 Datasheet Issued 2008/03 www.tycoelectronics.com www.schrackrelays.com

Dimensions are in mm unless otherwise specified and are shown for reference purposes only.

Product specification according to IEC 61810-1. Product data, technical para-meters, test conditions and

processing information only to be used together with the 'Definitions' at schrackrelays.com in the 'Schrack' section.

Specifications subject to change.